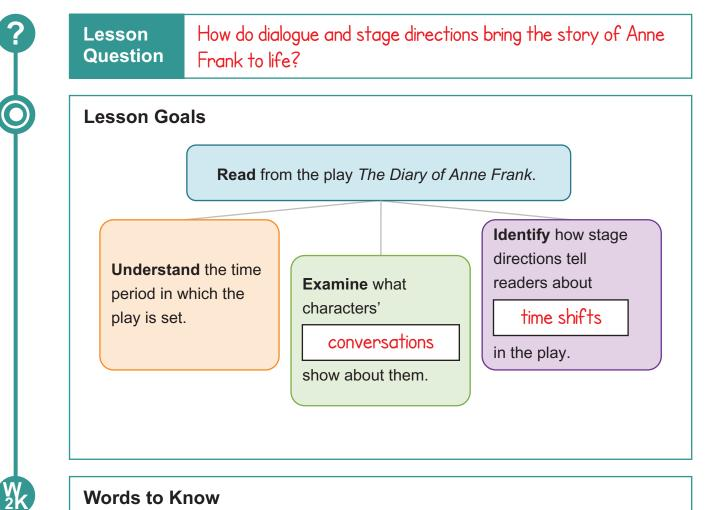


Warm-Up

Bravery and Resistance: The Diary of Anne Frank



Words to Know

Fill in this table as you work through the lesson. You may also use the glossary to help you.

context	the time and place in which an event happens
stage directions	instructions for the actors and director in a play
dialogue	written and spoken conversation
characterize	to present or develop a character



Warm-Up

C

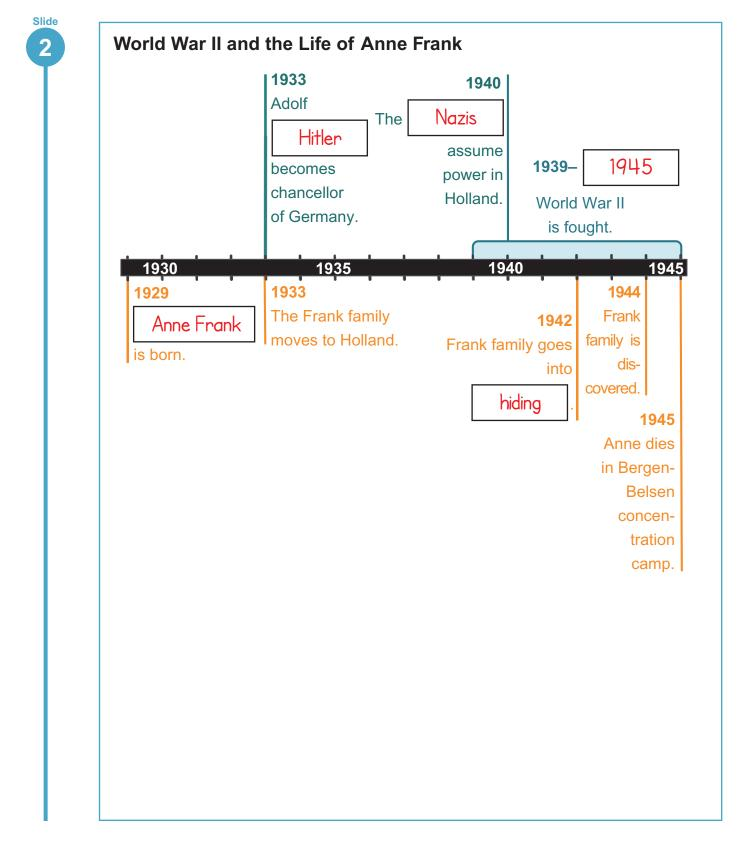
as much description	be performed on the	stage	. They don't usually have
			
Instand of descr	as a book or a story v	vould.	-
	hiptions , plays use know the characters.	words and a	actions on the stage to he
	<i>ı</i> , you can look at the c what's happening.	lues in the t	text to help you better



Instruction

Part 1

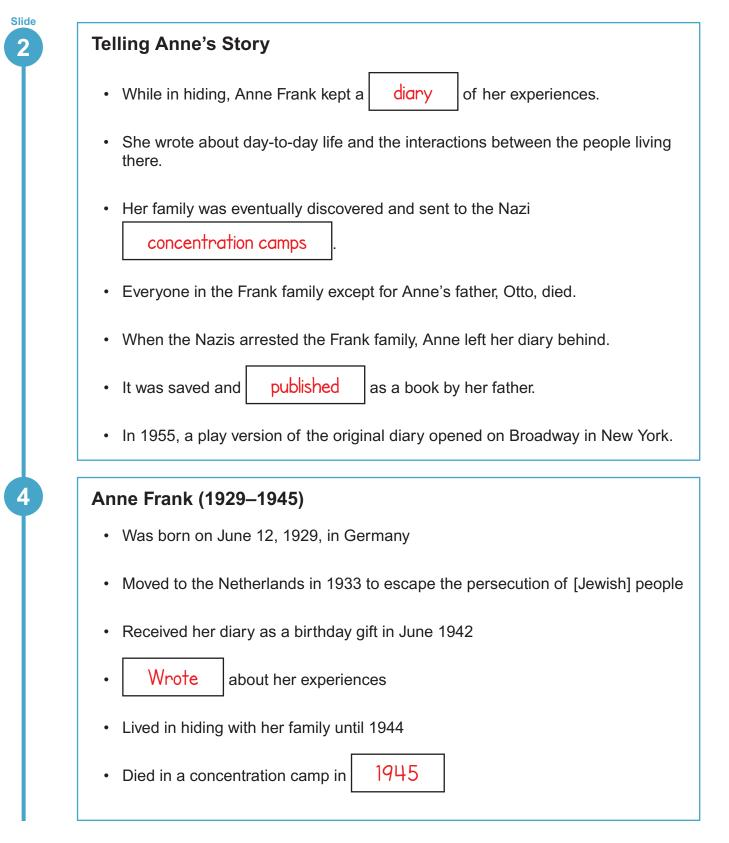




Part 1



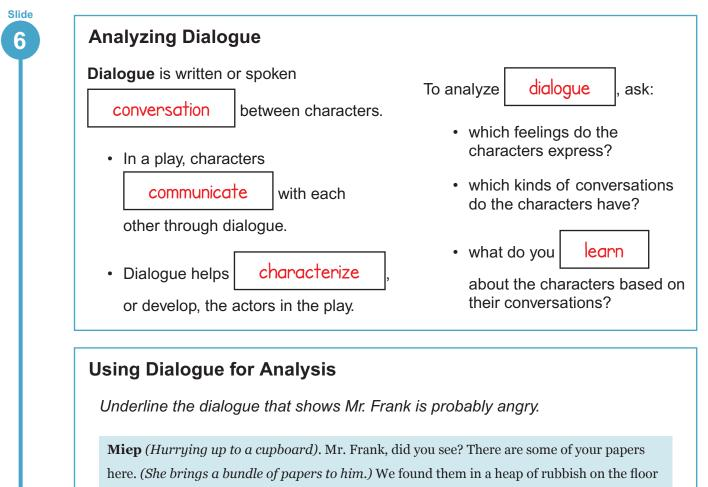
Instruction Bravery and Resistance: The Diary of Anne Frank





Instruction Part 1

Bravery and Resistance: The Diary of Anne Frank



after . . . after you left.

Mr. Frank. Burn them.

(He opens his rucksack to put the glove in it.)

Miep. But, Mr. Frank, there are letters, notes . . .

Mr. Frank. Burn them. All of them.

-The Diary of Anne Frank, Frances Goodrich and Albert Hackett





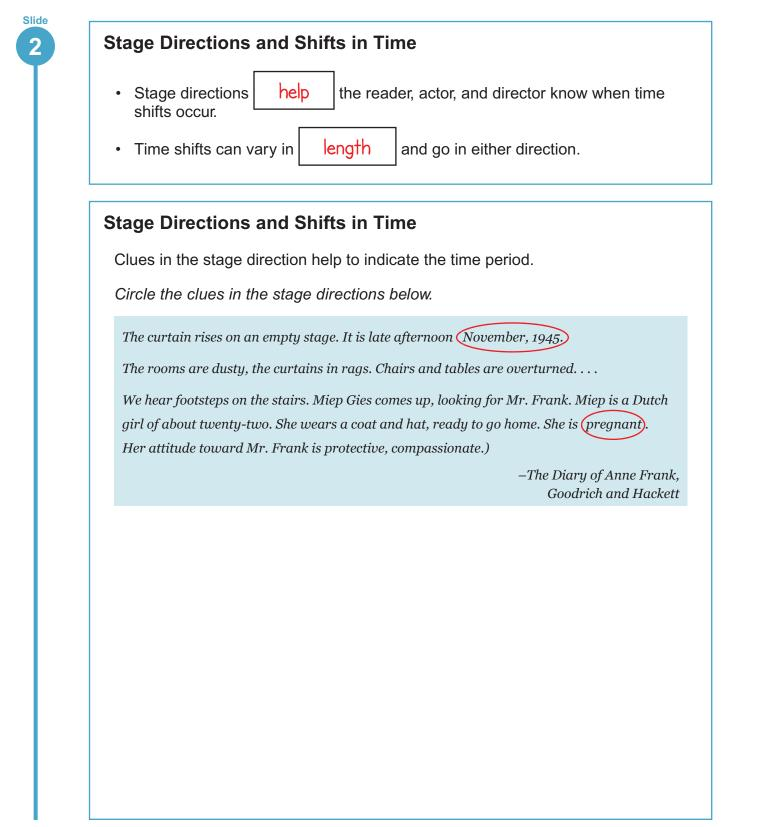
Part 1

 tell actors how to interact with each other. describe how the characters should look. 	Stag	e directions are instructions for the actor or director.
 appear in parentheses. instruct actors where to go and how to speak. describe the scenery that should be on the set and the context of the tell actors how to interact with each other. tell actors how to interact with each other. describe how the characters should look. Analyzing Stage Directions Underline the stage directions in the passage. Miep (Hurrying up to a cupboard). Mr. Frank, did you see? There are some of your paper here. (She brings a bundle of papers to him.) We found them in a heap of rubbish on the flaafter after you left. Mr. Frank. Burn them. (He opens his rucksack to put the glove in it.) Miep. But, Mr. Frank, there are letters, notes Mr. Frank. Burn them. All of them. Miep. Burn this?	S	tage directions :
 instruct actors where to go and how to speak describe the scenery that should be on the set and the context of the tell actors how to interact with each other. describe how the characters should look. Analyzing Stage Directions Underline the stage directions in the passage. Miep (<i>Hurrying up to a cupboard</i>). Mr. Frank, did you see? There are some of your paper here. (<i>She brings a bundle of papers to him.</i>) We found them in a heap of rubbish on the function of the stage of the part of the stage of the stage to the		are written in italics.
 describe the scenery that should be on the set and the context of the tell actors how to interact with each other. describe how the characters should look. Analyzing Stage Directions Underline the stage directions in the passage. Miep (<i>Hurrying up to a cupboard</i>). Mr. Frank, did you see? There are some of your paper here. (<i>She brings a bundle of papers to him.</i>) We found them in a heap of rubbish on the further after after you left. Mr. Frank. Burn them. (<i>He opens his rucksack to put the glove in it.</i>) Miep. But, Mr. Frank, there are letters, notes Mr. Frank. Burn them. All of them. Miep. Burn this?		appear in parentheses.
 tell actors how to interact with each other. describe how the characters should look. Analyzing Stage Directions Underline the stage directions in the passage. Miep (<i>Hurrying up to a cupboard</i>). Mr. Frank, did you see? There are some of your paper here. (<i>She brings a bundle of papers to him.</i>) We found them in a heap of rubbish on the flaafter after you left. Mr. Frank. Burn them. (<i>He opens his rucksack to put the glove in it.</i>) Miep. But, Mr. Frank, there are letters, notes Mr. Frank. Burn them. All of them. Miep. Burn this?		 instruct actors where to go and how to speak
 describe how the characters should look. Analyzing Stage Directions Underline the stage directions in the passage. Miep (<u>Hurrying up to a cupboard</u>). Mr. Frank, did you see? There are some of your paper. here. (<u>She brings a bundle of papers to him</u> .) We found them in a heap of rubbish on the flater after you left. Mr. Frank. Burn them. (<u>He opens his rucksack to put the glove in it</u> .) Miep. But, Mr. Frank, there are letters, notes Mr. Frank. Burn them. All of them. Miep. Burn this?		 describe the scenery that should be on the set and the context of th
Analyzing Stage Directions Underline the stage directions in the passage. Miep (Hurrying up to a cupboard). Mr. Frank, did you see? There are some of your paper. here. (She brings a bundle of papers to him.) We found them in a heap of rubbish on the flater after you left. Mr. Frank. Burn them. (He opens his rucksack to put the glove in it.) Miep. But, Mr. Frank, there are letters, notes Mr. Frank. Burn them. All of them. Miep. Burn this?		 tell actors how to interact with each other.
 Underline the stage directions in the passage. Miep (<i>Hurrying up to a cupboard</i>). Mr. Frank, did you see? There are some of your paper. here. (<i>She brings a bundle of papers to him.</i>) We found them in a heap of rubbish on the fle after after you left. Mr. Frank. Burn them. (<i>He opens his rucksack to put the glove in it.</i>) Miep. But, Mr. Frank, there are letters, notes Mr. Frank. Burn them. All of them. Miep. Burn this? 		 describe how the characters should look.
 Underline the stage directions in the passage. Miep (<i>Hurrying up to a cupboard</i>). Mr. Frank, did you see? There are some of your paper. here. (<i>She brings a bundle of papers to him.</i>) We found them in a heap of rubbish on the fle after after you left. Mr. Frank. Burn them. (<i>He opens his rucksack to put the glove in it.</i>) Miep. But, Mr. Frank, there are letters, notes Mr. Frank. Burn them. All of them. Miep. Burn this? 		
 Miep (<i>Hurrying up to a cupboard</i>). Mr. Frank, did you see? There are some of your paper. here. (<i>She brings a bundle of papers to him</i>.) We found them in a heap of rubbish on the flat after after you left. Mr. Frank. Burn them. (<i>He opens his rucksack to put the glove in it</i>.) Miep. But, Mr. Frank, there are letters, notes Mr. Frank. Burn them. All of them. Miep. Burn this? 	Analy	zing Stage Directions
 here. (<i>She brings a bundle of papers to him</i>.) We found them in a heap of rubbish on the fle after after you left. Mr. Frank. Burn them. (<i>He opens his rucksack to put the glove in it</i>.) Miep. But, Mr. Frank, there are letters, notes Mr. Frank. Burn them. All of them. Miep. Burn this? 	-	
 after after you left. Mr. Frank. Burn them. (<i>He opens his rucksack to put the glove in it.</i>) Miep. But, Mr. Frank, there are letters, notes Mr. Frank. Burn them. All of them. Miep. Burn this? 	Unde	erline the stage directions in the passage.
 Mr. Frank. Burn them. (<i>He opens his rucksack to put the glove in it.</i>) Miep. But, Mr. Frank, there are letters, notes Mr. Frank. Burn them. All of them. Miep. Burn this? 	Unde Mie	erline the stage directions in the passage. p (<u>Hurrying up to a cupboard</u>). Mr. Frank, did you see? There are some of your papers
Miep. But, Mr. Frank, there are letters, notesMr. Frank. Burn them. All of them.Miep. Burn this?	Unde Mie here	erline the stage directions in the passage. p (<u>Hurrying up to a cupboard</u>). Mr. Frank, did you see? There are some of your papers . (<u>She brings a bundle of papers to him</u> .) We found them in a heap of rubbish on the floo
Mr. Frank. Burn them. All of them. Miep. Burn this?	Unde Mie here after	erline the stage directions in the passage. p (<u>Hurrying up to a cupboard</u>). Mr. Frank, did you see? There are some of your papers . (<u>She brings a bundle of papers to him</u> .) We found them in a heap of rubbish on the flow after you left.
-	Unde Mie here after Mr.	erline the stage directions in the passage. p (<i>Hurrying up to a cupboard</i>). Mr. Frank, did you see? There are some of your papers . (<i>She brings a bundle of papers to him</i> .) We found them in a heap of rubbish on the flow after you left. Frank. Burn them. (<i>He opens his rucksack to put the glove in it</i> .)
(She hands him a paperbound notebook)	Unde Mie here after Mr. Mie	erline the stage directions in the passage. p (<i>Hurrying up to a cupboard</i>). Mr. Frank, did you see? There are some of your papers . (<i>She brings a bundle of papers to him</i> .) We found them in a heap of rubbish on the flow after you left. Frank. Burn them. (<i>He opens his rucksack to put the glove in it</i> .) p. But, Mr. Frank, there are letters, notes
(She hallas hill a paper soula hotessent)	Unde Mie here after Mr. Mie Mr.	 erline the stage directions in the passage. p (<i>Hurrying up to a cupboard</i>). Mr. Frank, did you see? There are some of your papers. (<i>She brings a bundle of papers to him</i>.) We found them in a heap of rubbish on the flo after you left. Frank. Burn them. (<i>He opens his rucksack to put the glove in it.</i>) p. But, Mr. Frank, there are letters, notes Frank. Burn them. All of them.





Instruction Part 2





Summary

Bravery and Resistance: *The Diary of Anne Frank*



Lesson Question How do dialogue and stage directions bring the story of Anne Frank to life?

Answer

Dialogue and stage directions bring the story to life by showing readers the characters' emotions, actions, and the context of the play.

Use this space to write any questions or thoughts about this lesson.