Rational Numbers

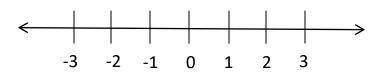
Rational numbers are numbers that can be written in the form of:




Similar to integers, rational numbers can be plotted or graphed on the **coordinate plane**. What is a coordinate plane?

The Coordinate Plane

The coordinate plane is composed of <mark>two number lines</mark>, one of which is <mark>vertical</mark> and the other one is <mark>horizontal</mark>.

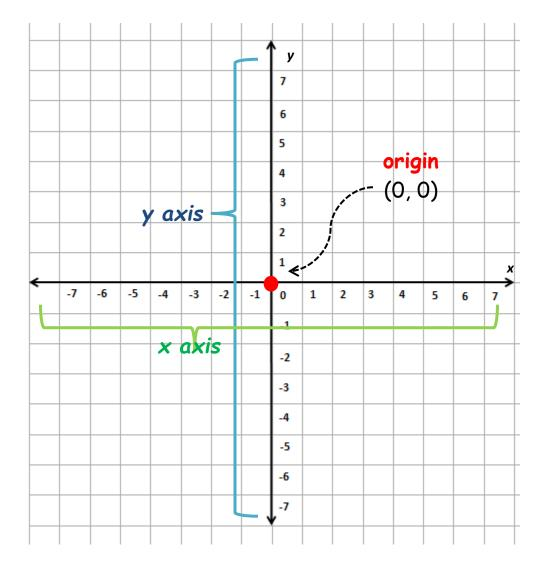


Horizontal number line

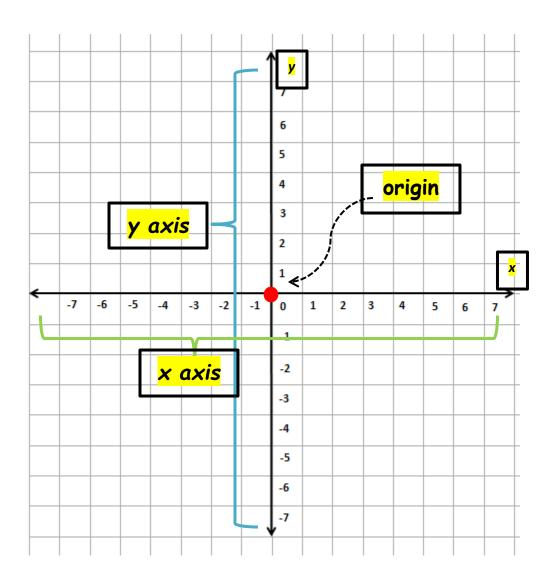


Name:	Period:	Date:

These number lines make a perpendicular intersection and meet at a common point called the origin, with coordinates (0. 0). The horizontal number line is called the *x*-axis and the vertical number line is called the *y*-axis.

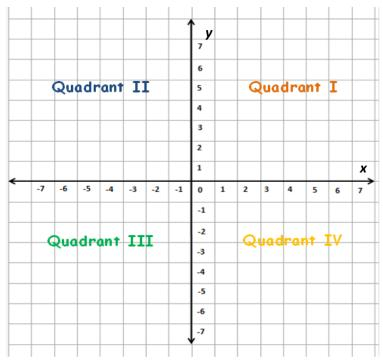


Sample Problem 1: Label the parts of the coordinate plane and fill out any missing values.

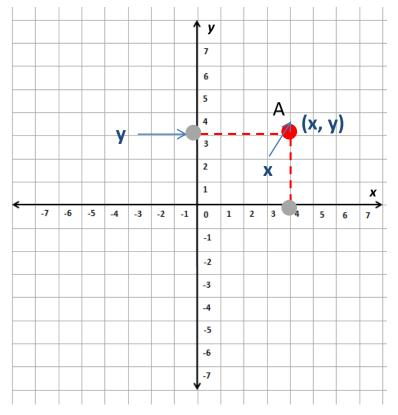


The Quadrants

When the horizontal number line (x-axis) and the vertical number line (y-axis) meet at the origin with point (0, 0), four regions called **quadrants** are formed. These quadrants are labeled with Roman numerals I - IV in a counterclockwise manner



Points in the Coordinate Plane

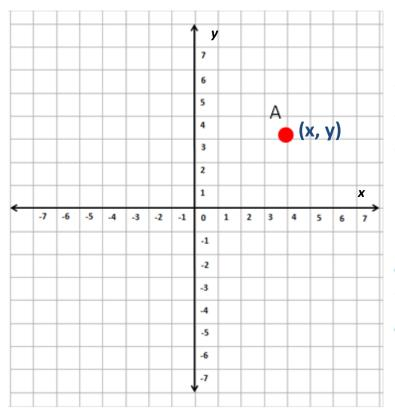


The coordinate plane is made up of infinitely many points. Take a look at point A.

Drawing a line perpendicular from the given point to the x axis and another line perpendicular to the y axis determines the location of the point in the coordinate plane.

_____ Period: _____ Date: _____

Rational Numbers and the Coordinate Plane Guided Notes Math 6



To avoid confusion, we locate point A by giving the number \mathbf{x} first, then the number y. This will form the ordered pair or coordinates (x, y). This pair of numbers corresponds to point A.

The first number x is called the x coordinate or the abscissa, while the second number y is the second coordinate or the ordinate.



(first coordinate, second coordinate)

(x coordinate, y coordinate)

(abscissa, ordinate)

8. H (-25,0)

wath 6							
ample Problem 2: Complete the table by giving the x coordinate and y pordinate of the given points.							
	Points in the Coordinate Plane	× coordinate	y coordinate				
1.	A (-1,9)	<mark>-1</mark>	<mark>9</mark>				
2.	B (11,8)	<mark>11</mark>	8				
3.	$C(\frac{1}{4},5)$	<mark>1</mark> 4	<mark>5</mark>				
4.	D (20, $-\frac{9}{4}$)	<mark>20</mark>	$\frac{-9}{4}$				
5.	E (-6,6)	<mark>-6</mark>	<mark>6</mark>				
6.	F −9, −10)	<mark>-9</mark>	<mark>-10</mark>				
7.	G (0,0)	O	O				

6

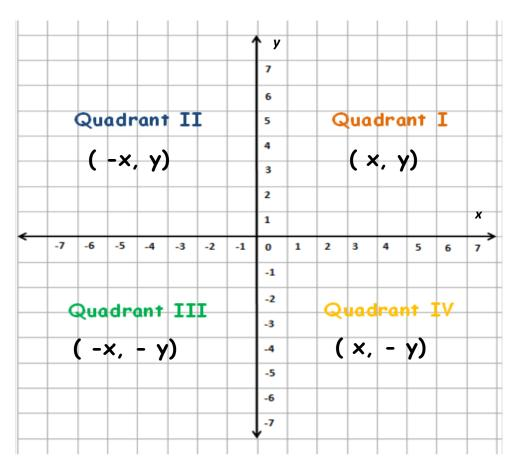
_____ Period: _____ Date: _____ Rational Numbers and the Coordinate Plane Guided Notes Math 6

🚼 MathTeacherCoach.com

<mark>-25</mark>

Describing the Points in each Quadrant

The coordinates in each quadrant of the coordinate plane varies. Take a look at the illustration below:



In Quadrant I:

The x coordinate and the y coordinate are both positive.

In Quadrant II:

The x coordinate is negative and the y coordinate is positive.

In Quadrant III:

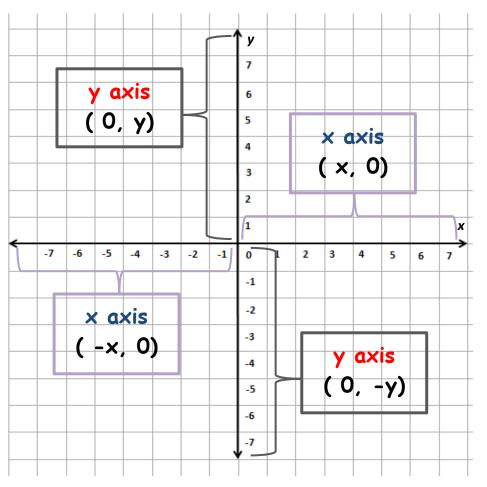
The x coordinate and the y coordinate are both negative.

In Quadrant IV:

The x coordinate is positive and the y coordinate is negative.

Math 6

Describing the Points on the Axes



In the x axis:

The x coordinate to the right of 0 is positive and the y coordinate is 0.

The x coordinate to the left of 0 is negative and the y coordinate is 0.

In the y axis:

The y coordinate above 0 is positive and the x coordinate is 0.

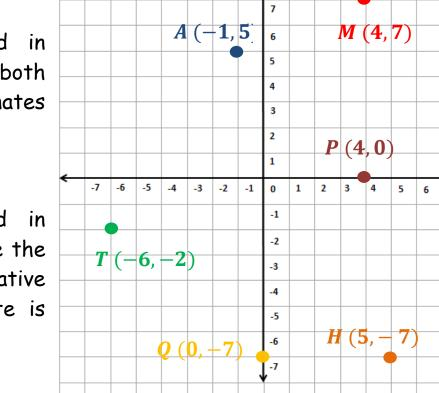
The y coordinate below 0 is negative and the x coordinate is 0

Name:

Rational Numbers and the Coordinate Plane Guided Notes

Example: Tell where the following points are located in the coordinate plane. ∱у

- 1 *M*(4,7) Point M is located in Quadrant I because both the x and y coordinates are positive.
- 2. A(-1,5)Point A is located in Quadrant II because the x coordinate is negative and the y coordinate is positive.



__ Period: ______ Date: _____

3. T(-6, -2)

Point T is located in Quadrant III because the x coordinate and the y coordinate are both negative.

H(5, -7)4.

> Point H is located in Quadrant IV because the x coordinate is negative and the y coordinate is positive.

5. P(4,0)

Point P is on the x axis because the y coordinate is 0.

6. Q(0,-7)

Point Q is on the y axis because the x coordinate is 0.

🔚 MathTeacherCoach.com

Math 6

х

Copyright © MathTeacherCoach.com

🔚 MathTeacherCoach.com	n
------------------------	---

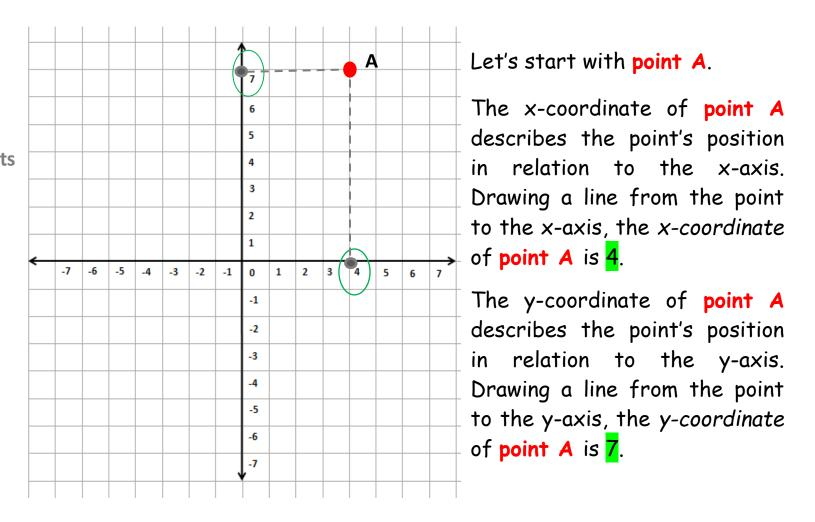
Sample Problem coordinate plane.		the	location	of	the	given	point <i>s</i>	on	the
Point	Location		l	Poin	†		Locat	ion	
				_					

	Point	Location
1.	A (-1,1)	<mark>Solution:</mark> Quadrant II
2.	B (-9,-4)	<mark>Solution:</mark> Quadrant III
3.	C (0, -12)	Solution: y axis
4.	E (0,0)	<mark>Solution:</mark> Origin
5.	$F(\frac{1}{3},-\frac{2}{3})$	<mark>Solution:</mark> Quadrant IV

	Point	Location
6.	G (-16,-2)	<mark>Solution:</mark> Quadrant III
7.	H (6, —18)	<mark>Solution:</mark> Quadrant IV
8.	I (9,0)	<mark>Solution:</mark> x axis
9.	J (22,23)	Solution: Quadrant I
10	$K(-\frac{3}{4},\frac{5}{2})$	<mark>Solution:</mark> Quadrant II

Naming Points on the Coordinate Plane

We follow specific rules in naming points in the coordinate plane. Remember that each point on the coordinate plane is determined by two rational numbers of the form (x, y), where x is the first coordinate and y is the second coordinate. So, we'll name it using the numbers on the x axis first, followed by the number on the y axis. Take a look at the points on the coordinate plane. What are the coordinates of the given points?



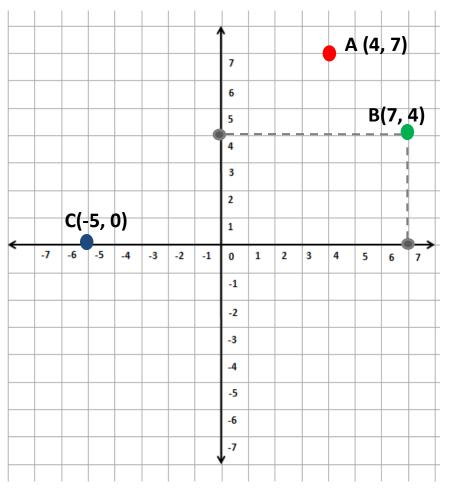
Since the **point** A is in Quadrant I, the coordinates of **point** A are both positive: **(4, 7)**.

Math 6

Now, name the coordinates of **point B**.

The x-coordinate of point B describes the point's position in relation to the xaxis. Drawing a line from the point to the x-axis, the x-coordinate of point B is 7.

The x-coordinate of **point B** describes the point's position in relation to the yaxis. Drawing a line from the point to the x-axis, the *x-coordinate* of **point B** is **4**.



Since the **point B** is in Quadrant I, the coordinates of **point B** are both positive: (7, 4).

Name the coordinates of **point** C.

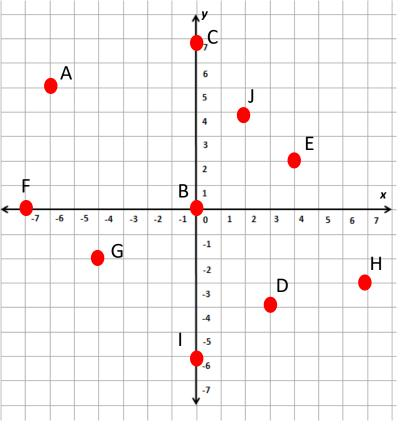
Here **point** C is 5 units from the y-axis and since **point** C is on the x-axis to the left of 0, the x-coordinate is -5.

It follows that the distance of **point** C from the x-axis is 0 units; therefore the y-coordinate is 0.

Thus, the coordinates of point C is: (-5, 0).

Sample Problem 4: Name the following points in the coordinate plane.





Plotting of Points on the Coordinate Plane

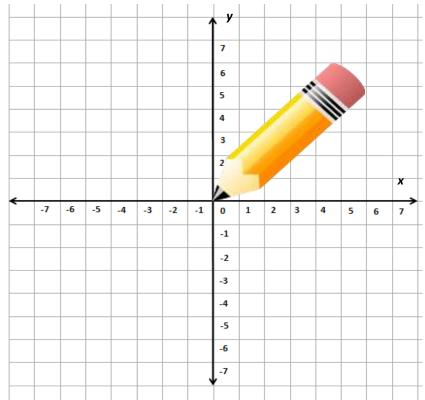
If points on the coordinate plane can be named, points can also be plotted or located in the plane using number pairs also called as their coordinates (x, y).

To locate a point in the coordinate plane, take note of the steps in each example.

1. Plot point A with coordinates (3, 4).

Since the x coordinate and the y coordinate are both positive, point A must be located in Quadrant I.

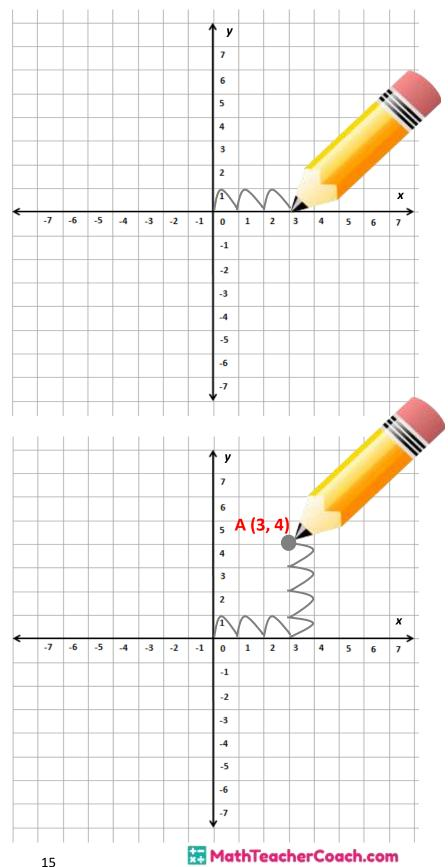
First, position your pen or pencil at the origin with coordinates (0, 0).



From that point, move 3 units to the right of zero, since the *x*-coordinate is positive 3.

And from that point, move 4 units up, since the ycoordinate is positive 4.

Yay! The point right there is where point A with coordinates (3, 4) must be.



Copyright © MathTeacherCoach.com

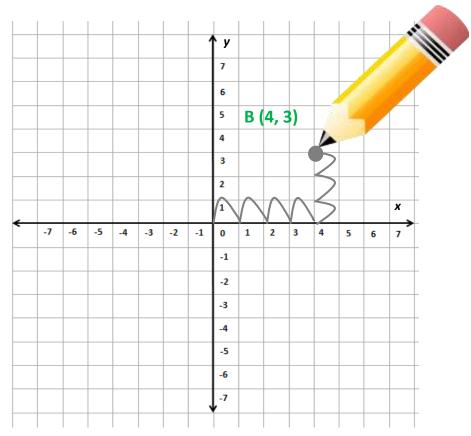
Math 6

2. Plot point **B** with coordinates (4, 3).

Since the *x*-coordinate and the *y*-coordinate are both positive, point B must be located in Quadrant I.

First, position your pen or pencil at the origin with coordinates (0, 0).

From that point, move 4 units to the right of zero, since the *x*-coordinate is positive 4.



And from that point, move 3 units up, since the **y**-coordinate is positive 3. The point right there is where point B with coordinates (4, 3) must be.

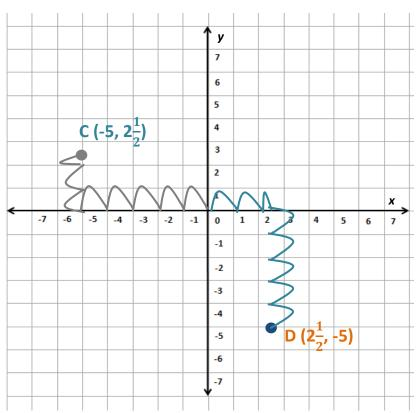
Math 6

3. Plot point *C* with coordinates (-5, $2\frac{1}{2}$).

Since the *x-coordinate* is negative and the *y-coordinate* is positive, point C must be located in Quadrant II.

From the origin, move 5 units to the left of zero, since the *xcoordinate* is negative 5.

And from that point, move $2\frac{1}{2}$ units up, since the **y**-coordinate is positive $2\frac{1}{2}$.



4. On the same coordinate plane; plot point **D** with coordinates ($2\frac{1}{2}$, -5).

Since the *x*-coordinate is positive and the *y*-coordinate is negative, point **D** must be located in Quadrant IV.

From the origin, move $2\frac{1}{2}$ units to the right of zero, since the *x*coordinate is positive $2\frac{1}{2}$.

And from that point, move 5 units down, since the **y**-coordinate is negative 5.

___ Period: ______ Date: _____ Rational Numbers and the Coordinate Plane Guided Notes

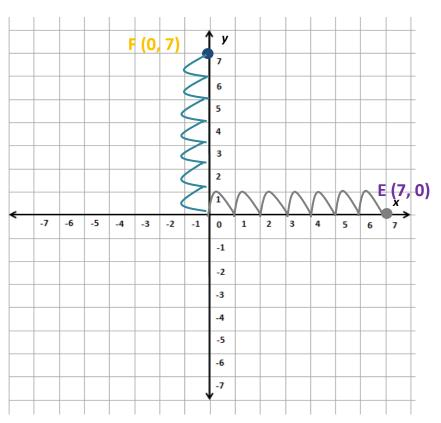
Math 6

5. Plot point **E** with coordinates (7, 0).

Since the *x*-coordinate is positive and the y-coordinate is 0, point E must be located in the x axis

From the origin, move 7 units to the right of zero, since the xcoordinate is positive 7.

The point stays in that position since the y-coordinate is 0.



6. On the same coordinate plane; plot point **F** with coordinates (0, 7).

Since the *x*-coordinate is 0 and the *y*-coordinate is positive, point *F* must be located in the y-axis.

From the origin, there should be no right or left movement since the xcoordinate is 0. Just continue moving 7 units up since the y-coordinate is positive 7.

Math 6

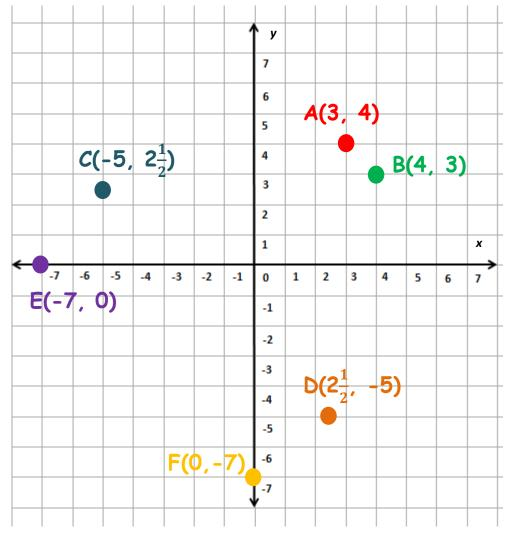
Now using the examples above, compare the location of the points on the coordinate plane. What have you observed?

A(3, 4) B(4, 3) $C(-5, 2\frac{1}{2})$ $D(2\frac{1}{2}, -5)$ E(7,0) F(0, 7)

The order of numbers coordinates the in affects the location of the point the on coordinate plane.

Points A(3, 4) and B(4, 3) may have the same numbers the in parenthesis but will have different positions on the plane.

The same thing goes for points C(-5, $2\frac{1}{2}$) and $D(2\frac{1}{2}, -5)$, and E(7,0)and F(0, 7).



Sample Problem 5: Plot the following points on the coordinate plane.

1.	A(0, 0)	4.	$D(6\frac{1}{2}, 3)$	7.	G(-5, -3)
2.	B(-2, 4)	5.	E(4, 0)	8.	H(5, 3)

3. C(4, -2) 6. F(0, -4) 9. I(5, -3)

