

One View Report Samples Warehouse Management



Introduction	1
Application: One View Warehouse Request Inquiry P46270	2
Report: Warehouse Pick Request Analysis	2
Report: Warehouse Putaway Request Analysis	7
Report: Warehouse Replenishment Request Analysis	11
Report: Warehouse Request Summary	15
Application: One View Warehouse Suggestion Inquiry P46271	19
Report: Warehouse Location Velocity Analysis	19
Report: Warehouse Suggestion Productivity Analysis	22
Application: One View Warehouse Location Inquiry P46273	26
Report: Warehouse Location Usage Analysis	26
Report: Warehouse Utilization Analysis	31
Application: One View License Plate Quantities Inquiry P46L272	36
Report: License Plate Quantities Analysis	36

Introduction

JD Edwards EnterpriseOne One View Reporting enables end users to access data for simple to sophisticated reports using EnterpriseOne find browse applications with BI Publisher layout reporting and distribution features. One View applications combine essential transaction and master data including associated descriptions and category codes. Users have the ability to view data in the exact layout they desire using all the advanced capabilities of Oracle BI Publisher.

One View Reporting provides a host of pre-defined reporting templates designed to address some of the most common and highly demanded reports enabling you to realize value on day one. Delivered reports can be personalized by end users as needed and additional reports can be defined without IT support.

This document provides report samples delivered with One View for Warehouse Management.

For information on setting up and running the report, see the <u>JD Edwards</u> <u>EnterpriseOne Applications 9.1.2 One View Reporting for Warehouse Management</u> TOI.

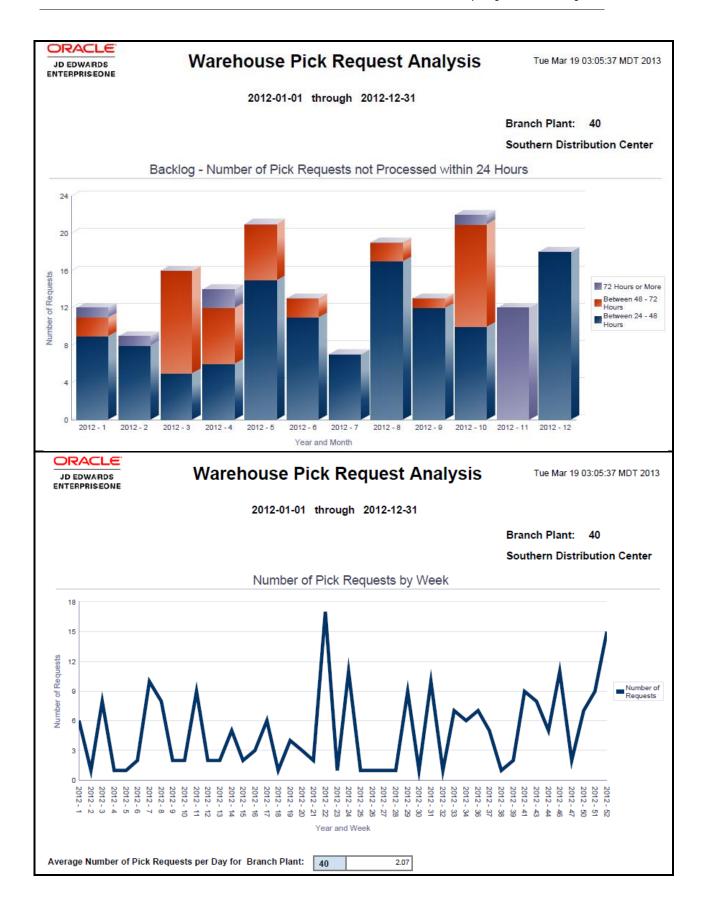
1

Application: One View Warehouse Request Inquiry P46270

Business View: V46270A [F4600/F4600T1]

Report: Warehouse Pick Request Analysis







Warehouse Pick Request Analysis

Tue Mar 19 03:05:37 MDT 2013

2012-01-01 through 2012-12-31

Branch Plant: 40

Southern Distribution Center

Summary of Average Hours Spent Processing Pick Requests by Year and Month

		Pick Request		
		Average Time in Hours from Request Creation(200) to Suggestion(220)	Average Time in Hours from Request Suggestion(220) to Confirmation(299)	Average Time in Hours from Request Creation(200) to Confirmation(299)
2012	1	45.67	12.44	58.11
	2	9.68	19.84	29.53
	3	30.30	19.60	49.49
	4	22.30	27.46	49.76
	5	6.59	28.64	35.23
	6	20.82	22.06	42.89
	7	16.16	14.52	30.68
	8	16.02	18.26	32.80
	9	3.24	37.01	40.25
	10	25.87	27.89	53.57
	11	26.72	78.19	104.91
	12	14.69	8.72	23.41
Total		18.73	24.28	42.83



Warehouse Pick Request Analysis

Tue Mar 19 03:05:37 MDT 2013

2012-01-01 through 2012-12-31

Branch Plant: 40

Southern Distribution Center

Number of Pick Requests not Processed within 24 Hours by Year and Month

		Pick Request		
		Between 24 - 48 Hrs	Between 48 - 72 Hrs	72 Hrs or More
2012	1	9	2	1
	2	8	0	1
	3	5	11	0
	4	6	6	2
	5	15	6	0
	6	11	2	0
	7	7	0	0
	8	17	2	0
	9	12	1	0
	10	10	11	1
	11	0	0	12
	12	18	0	0
Total		118	41	17



Warehouse Pick Request Analysis

Tue Mar 19 03:05:37 MDT 2013

2012-01-01 through 2012-12-31

Branch Plant: 40

Southern Distribution Center

Summary of Number of Pick Requests by Year and Week

		Pick Request
2012	1	6
	2	1
	3	8
	4	1
	5	1
	6	2
	7	10
	8	8
	9	2
	10	2
	11	6
	12	2
	13	2
	14	5
	15	2
	16	3
	17	e
	18	1



Warehouse Pick Request Analysis

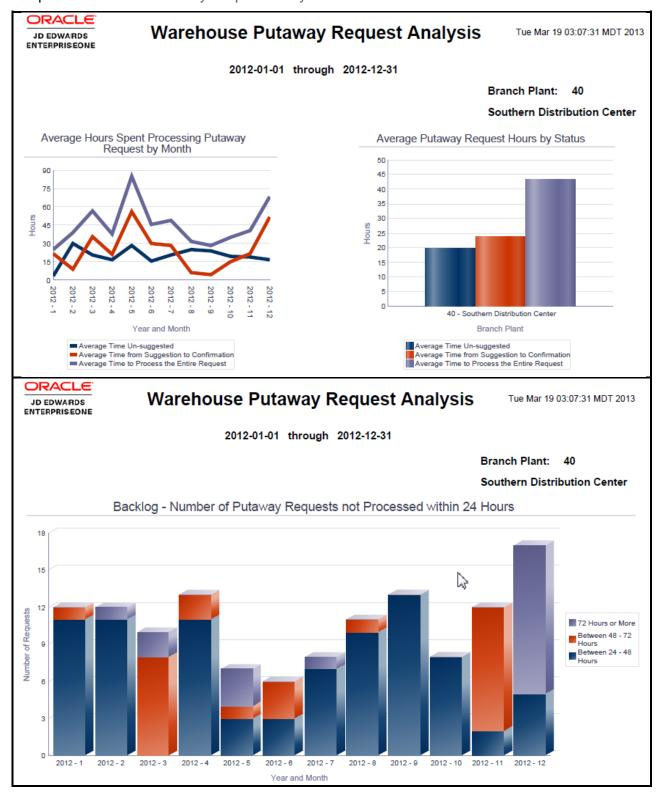
Tue Mar 19 03:05:37 MDT 2013

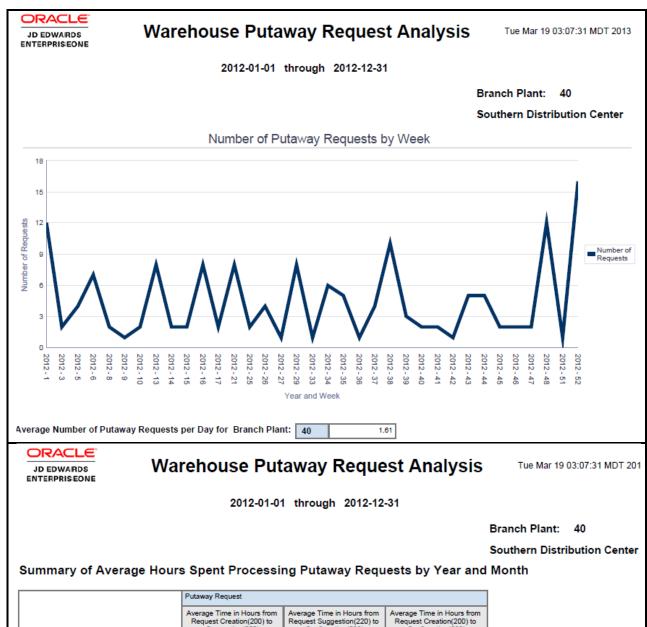
2012-01-01 through 2012-12-31

Warehouse Pick Request Analysis Details Table

Branch Plant	Branch Plant Description	Request Batch Number	Request Seq Number	Request Created Date	Request Created Time	Request Suggested Date	Request Suggested Time	Request Confirmed Date	Request Confirmed Time	Time from Status 200 to 220(Hrs)	Time from Status 220 to 299(Hrs)	Time from Status 200 to 299(Hrs)			
40	Southern	7775	1.000	2012-12-10	01:57:02	2012-12-11	03:43:23	2012-12-11	07:42:20	25.77	3.98	29.75			
	Distribution Center	7823	1.000	2012-12-13	02:14:43	2012-12-14	02:35:07	2012-12-14	02:36:28	24.34	0.02	24.36			
		7823	2.000	2012-12-13	02:14:43	2012-12-14	02:35:07	2012-12-14	02:36:28	24.34	0.02	24.36			
		7824	1.000	2012-12-13	02:17:17	2012-12-14	02:38:55	2012-12-14	02:39:25	24.36		24.36			
		7824	2.000	2012-12-13	02:17:18	2012-12-14	02:38:55	2012-12-14	02:39:25	24.36		24.36			
		7825	1.000	2012-12-13	02:37:57	2012-12-14	02:38:55	2012-12-14	02:39:40	24.01	0.01	24.02			
		7825	2.000	2012-12-13	02:37:57	2012-12-14	02:38:55	2012-12-14	02:39:40	24.01	0.01	24.02			
		7878	1.000	2012-03-01	01:36:17	2012-03-01	08:37:45	2012-03-02	15:76:42	7.02	7.02	7.02			
		7879	1.000	2012-01-01	01:42:56	2012-01-18	08:46:24	2012-01-19	14:56:57	415.05	30.17	445.23			
		7880	1.000	2012-01-01	01:44:19	2012-01-01	23:45:45	2012-01-02	11:11:11	22.02	11.42	33.44			
		7881	1.000	2012-01-01	01:45:04	2012-01-02	23:43:43	2012-01-03	12:34:56	45.97	12.85	58.83			
		7882	1.000	2012-02-04	02:02:46	2012-02-04	23:45:45	2012-02-05	12:55:43	21.71	13.16	34.88			
		7883	1.000	2012-02-06	02:03:39	2012-02-06	20:20:20	2012-02-07	14:25:36	18.27	18.08	36.36			
					7884	1.000	2012-02-15	02:04:12	2012-02-15	02:05:59	2012-02-15	12:76:54	0.02	0.02	0.02
		7885	1.000	2012-02-01	02:04:50	2012-02-01	02:05:59	2012-02-01	23:45:16	0.01	21.65	21.67			
				7897	1.000	2012-01-02	03:30:06	2012-01-02	03:30:48	2012-01-02	23:45:12	0.01	20.24	20.25	
			7897	2.000	2012-01-05	03:30:06	2012-01-05	03:30:48	2012-01-05	12:36:54	0.01	9.10	9.11		
			7899	1.000	2012-01-01	04:03:08	2012-01-01	04:03:43	2012-01-02	04:03:43		24.00	24.00		
		7899	2.000	2012-01-01	04:03:08	2012-01-01	04:03:43	2012-01-02	04:03:43		24.00	24.00			
		7903	1.000	2012-04-04	05:26:04	2012-04-04	05:30:52	2012-04-04	13:05:20	0.08	7.57	7.65			

Report: Warehouse Putaway Request Analysis





		Putaway Request		
		Average Time in Hours from Request Creation(200) to Suggestion(220)	Average Time in Hours from Request Suggestion(220) to Confirmation(299)	Average Time in Hours from Request Creation(200) to Confirmation(299)
2012	1	3.34	21.90	25.25
	2	30.33	8.81	39.15
	3	20.95	35.82	56.78
	4	16.58	21.25	37.83
	5	28.70	56.04	84.75
	6	15.80	29.85	45.65
	7	20.83	28.35	49.20
	8	25.02	6.55	31.58
	9	23.85	4.59	28.44
	10	19.82	15.02	34.84
	11	19.25	21.53	40.79
	12	16.94	51.54	68.49
Total		19.84	23.60	43.45



Warehouse Putaway Request Analysis

Tue Mar 19 03:07:31 MDT 201:

2012-01-01 through 2012-12-31

Branch Plant: 40

Southern Distribution Center

Number of Putaway Requests not Processed within 24 Hours by Year and Month

		Putaway Request		
		Between 24 - 48 Hrs	Between 48 - 72 Hrs	72 Hrs or More
2012	1	11	1	0
	2	11	0	1
	3	0	8	2
	4	11	2	0
	5	3	1	3
	6	3	3	0
	7	7	0	1
	8	10	1	0
	9	13	0	0
	10	8	0	0
	11	2	10	0
	12	5	0	12
Total		84	26	19



Warehouse Putaway Request Analysis

Tue Mar 19 03:07:31 MDT 201

2012-01-01 through 2012-12-31

Branch Plant: 40

Southern Distribution Center

Summary of Number of Putaway Requests by Year and Week

		Putaway Request
2012	1	12
	3	2
	5	4
	6	7
	8	2
	9	1
	10	2
	13	8
	14	2
	15	2
	16	8
	17	2
	21	8
	25	2
	26	4
	27	1
	29	8
	33	1



Warehouse Putaway Request Analysis

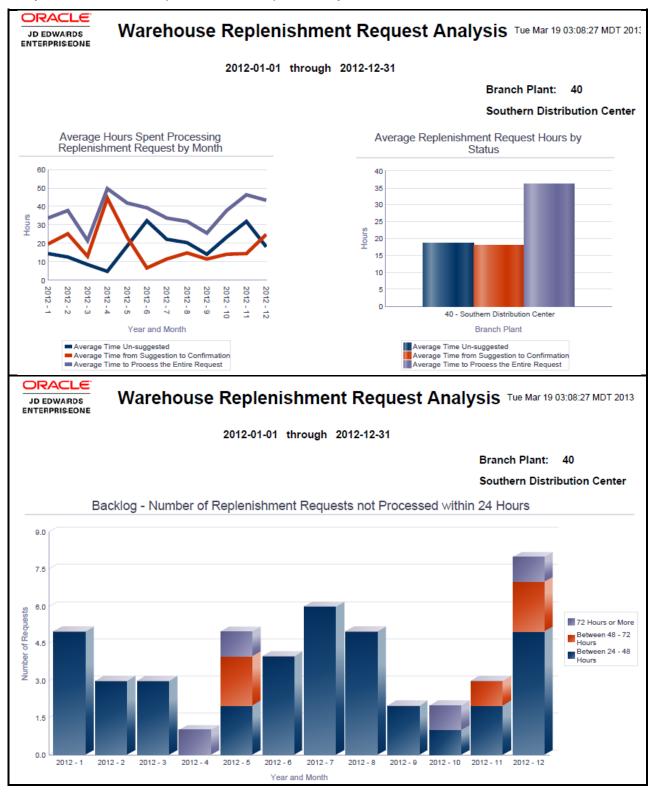
Tue Mar 19 03:07:31 MDT 2013

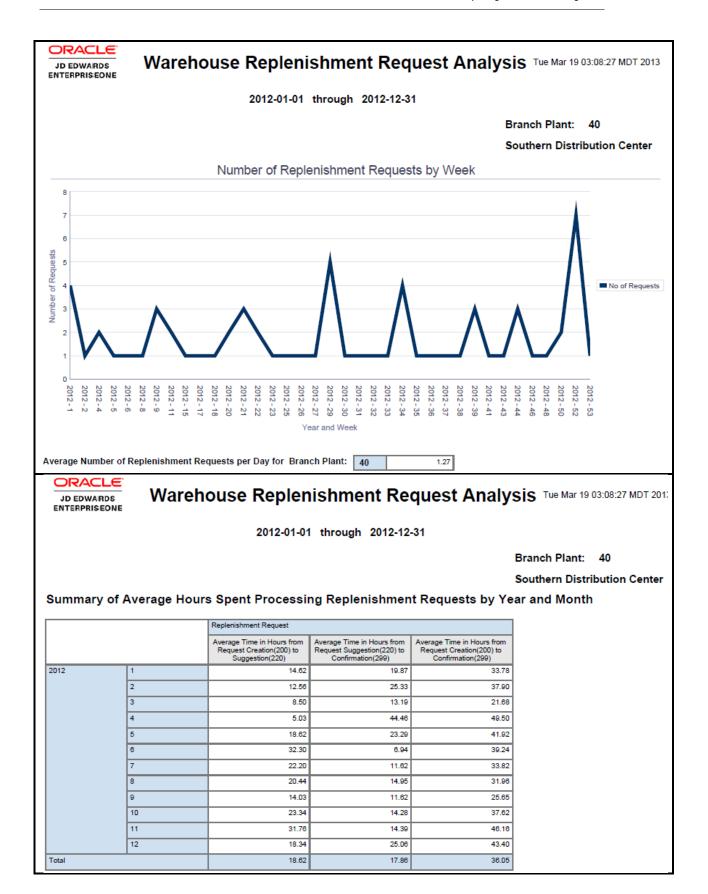
2012-01-01 through 2012-12-31

Warehouse Putaway Request Analysis Details Table

Branch Plant	Branch Plant Description	Request Batch Number	Request Seq Number	Request Created Date	Request Created Time	Request Suggested Date	Request Suggested Time	Request Confirmed Date	Request Confirmed Time	Time from Status 200 to 220(Hrs)	Time from Status 220 to 299(Hrs)	Time from Status 200 to 299(Hrs)			
40	Southern	7890	1.000	2012-01-01	02:25:10	2012-01-01	08:30:25	2012-01-01	12:35:45	6.08	4.08	10.17			
	Distribution Center	7891	1.000	2012-02-02	02:27:45	2012-02-02	02:30:27	2012-02-02	11:44:22	0.04	9.23	9.27			
		7892	1.000	2012-03-02	02:28:09	2012-03-02	12:30:28	2012-03-02	23:12:12	10.03	10.69	20.73			
		7893	1.000	2012-01-01	02:28:30	2012-01-01	16:30:29	2012-01-01	23:45:54	14.03	7.25	21.29			
		7916	1.000	2012-04-04	06:12:15	2012-04-04	06:13:52	2012-04-04	14:13:52	0.02	8.00	8.02			
		7923	1.000	2012-12-16	09:20:52	2012-12-16	09:23:04	2012-12-17	09:23:04	0.03	24.00	24.03			
		7935	1.000	2012-05-19	05:50:34	2012-05-19	15:51:34	2012-05-20	23:23:15	10.01	31.52	41.54			
		7935	2.000	2012-05-19	05:50:34	2012-05-19	23:00:00	2012-05-20	03:15:24	17.15	4.25	21.41			
		7935	3.000	2012-05-19	05:50:34	2012-05-19	21:51:36	2012-05-21	13:12:14	16.01	39.34	55.36			
			7935	4.000	2012-05-19	05:50:34	2012-05-19	13:16:18	2012-05-24	17:19:10	7.42	124.04	131.47		
		7935	5.000	2012-05-19	05:50:34	2012-05-20	14:10:13	2012-05-26	19:13:17	32.32	149.05	181.37			
		7935	6.000	2012-05-19	05:50:34	2012-05-20	05:51:38	2012-05-21	05:13:19	24.01	23.36	47.37			
			7935	7.000	2012-05-19	05:50:34	2012-05-23	15:13:10	2012-05-25	19:10:13	105.37	51.95	157.32		
		7935	8.000	2012-05-19	05:50:34	2012-05-19	23:10:10	2012-05-20	23:59:00	17.32	24.81	42.14			
			7945	1.000	2012-06-19	06:57:10	2012-06-19	16:58:11	2012-06-20	23:45:23	10.01	30.78	40.80		
					7945	2.000	2012-06-19	06:57:10	2012-06-19	17:58:12	2012-06-20	22:45:34	11.01	28.78	39.80
			7950	1.000	2012-07-19	07:32:54	2012-07-19	17:34:04	2012-07-20	01:25:42	10.01	7.86	17.88		
		7955	1.000	2012-08-19	02:44:41	2012-08-19	17:45:47	2012-08-19	20:12:32	15.01	2.44	17.46			
		7981	1.000	2012-09-03	15:03:09	2012-09-03	18:05:11	2012-09-03	23:45:54	3.03	5.67	8.71			
		7981	2.000	2012-09-11	15:03:09	2012-09-11	20:05:12	2012-09-12	23:45:43	5.03	27.67	32.70			

Report: Warehouse Replenishment Request Analysis







Warehouse Replenishment Request Analysis Tue Mar 19 03:08:27 MDT 2013

2012-01-01 through 2012-12-31

Branch Plant: 40

Southern Distribution Center

Number of Replenishment Requests not Processed within 24 Hours by Year and Month

		Replenishment Request		
		Between 24 - 48 Hrs	Between 48 - 72 Hrs	72 Hrs or More
2012	1	5	0	0
	2	3	0	0
	3	3	0	0
	4	0	0	1
	5	2	2	1
	6	4	0	0
	7	6	0	0
	8	5	0	0
	9	2	0	0
	10	1	0	1
	11	2	1	0
	12	5	2	1
Total		38	5	4



Warehouse Replenishment Request Analysis Tue Mar 19 03:08:27 MDT 201

2012-01-01 through 2012-12-31

Branch Plant: 40

Southern Distribution Center

Summary of Number of Replenishment Requests by Year and Week

		Replenishment Request
2012	1	4
	2	1
	4	2
	5	1
	6	1
	8	1
	9	3
	11	2
	15	1
	17	1
	18	1
	20	2
	21	3
	22	2
	23	1
	25	1
	26	1



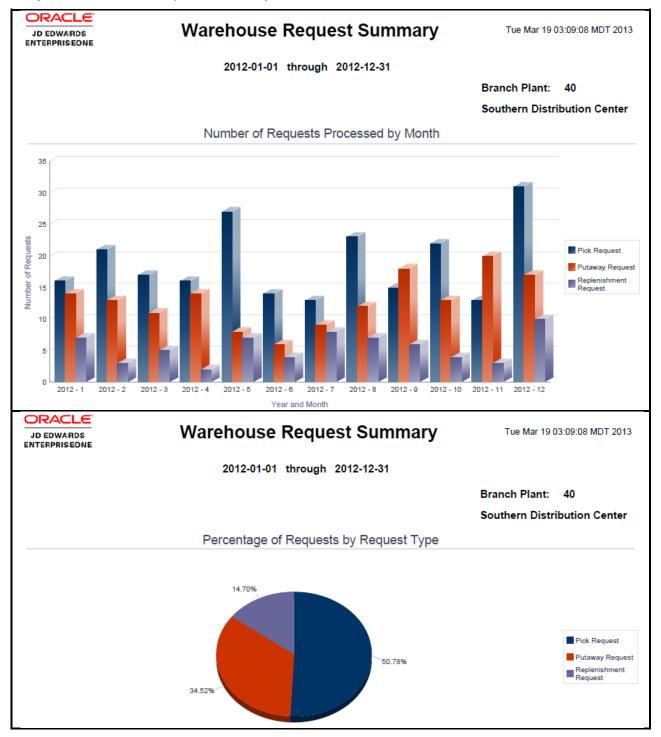
Warehouse Replenishment Request Analysis Tue Mar 19 03:08:27 MDT 2013

2012-01-01 through 2012-12-31

Warehouse Replenishment Request Analysis Details Table

Branch Plant	Branch Plant Description	Request Batch Number	Request Seq Number	Request Created Date	Request Created Time	Request Suggested Date	Request Suggested Time	Request Confirmed Date	Request Confirmed Time	Time from Status 200 to 220(Hrs)	Time from Status 220 to 299(Hrs)	Time from Status 200 to 299(Hrs)				
40	Southern	7886	1.000	2012-01-01	02:12:27	2012-01-01	11:11:11	2012-01-01	23:56:41	8.97	12.75	21.73				
	Distribution Center	7887	1.000	2012-01-02	02:14:12	2012-01-02	07:16:28	2012-01-03	12:54:63	5.03	5.03	5.03				
		7888	1.000	2012-01-03	02:14:57	2012-01-03	07:16:28	2012-01-04	21:54:35	5.02	38.63	43.66				
		7889	1.000	2012-01-01	02:15:31	2012-01-01	07:16:28	2012-01-02	14:25:36	5.01	31.15	36.16				
		7906	1.000	2012-02-01	05:40:45	2012-02-01	05:42:17	2012-02-02	15:42:17	0.02	34.00	34.02				
		7910	1.000	2012-03-01	05:57:45	2012-03-01	20:59:50	2012-03-02	05:59:50	15.03	9.00	24.03				
		7911	1.000	2012-03-12	03:58:27	2012-03-12	04:59:50	2012-03-12	05:59:50	1.02	1.00	2.02				
		7912	1.000	2012-03-14	05:58:53	2012-03-14	10:59:50	2012-03-14	15:59:50	5.01	5.00	10.01				
		7915	1.000	2012-04-12	06:09:41	2012-04-12	06:10:13	2012-04-12	16:10:13		10.00	10.00				
			7921	1.000	2012-12-10	09:15:48	2012-12-10	09:17:16	2012-12-12	23:17:16	0.02	62.00	62.02			
			7922	1.000	2012-12-12	09:16:16	2012-12-12	09:17:17	2012-12-12	20:17:17	0.01	11.00	11.01			
		7936	1.000	2012-05-19	06:11:28	2012-05-19	06:15:54	2012-05-19	21:00:31	0.07	14.74	14.81				
			7937	1.000	2012-04-19	06:11:49	2012-04-19	16:15:54	2012-04-22	23:12:14	10.06	78.93	89.00			
					7938	1.000	2012-05-19	06:12:08	2012-05-19	21:15:54	2012-05-20	14:15:12	15.06	16.98	32.08	
			7939	1.000	2012-05-19	06:12:33	2012-05-19	16:15:54	2012-05-21	14:15:15	10.05	45.98	56.04			
						7940	1.000	2012-05-31	06:12:51	2012-06-01	06:15:54	2012-06-01	13:14:12	24.05	6.97	31.02
			7941	1.000	2012-05-27	06:13:06	2012-05-28	14:15:54	2012-05-30	13:14:15	32.04	46.97	79.01			
		7942	1.000	2012-05-01	06:13:24	2012-05-03	06:15:55	2012-05-03	14:24:15	48.04	8.13	56.18				
		7943	1.000	2012-05-19	06:13:41	2012-05-19	21:15:55	2012-05-20	21:31:41	15.03	24.26	39.30				
		7944	1.000	2012-05-19	06:13:57	2012-05-19	16:15:55	2012-05-19	22:15:42	10.03	5.99	16.02				

Report: Warehouse Request Summary





Warehouse Request Summary

Tue Mar 19 03:09:08 MDT 2013

2012-01-01 through 2012-12-31

Branch Plant: 40

Southern Distribution Center

Summary of Requests by Year and Month

		Pick Request	Putaway Request	Replenishment Request	Total
2012	1	16	14	7	37
	2	21	13	3	37
	3	17	11	5	33
	4	16	14	2	32
	5	27	8	7	42
	6	14	6	4	24
	7	13	9	8	30
	8	23	12	7	42
	9	15	18	6	39
	10	22	13	4	39
	11	13	20	3	36
	12	31	17	10	58
Total	Total		155	66	449

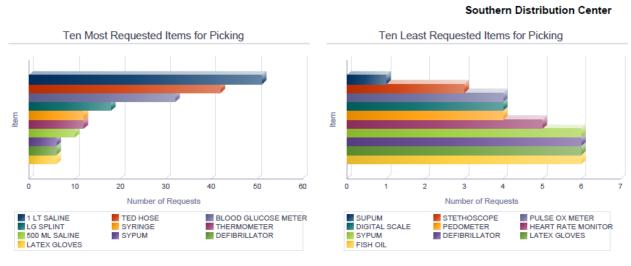
JD EDWARDS ENTERPRISEONE

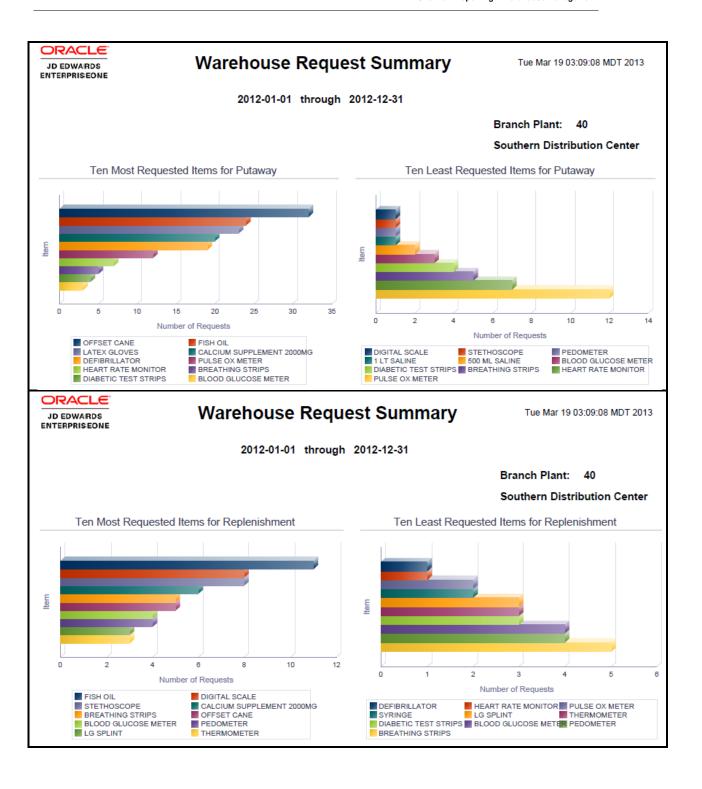
Warehouse Request Summary

Tue Mar 19 03:09:08 MDT 2013

2012-01-01 through 2012-12-31









Warehouse Request Summary Tue Mar 19 03:09:08 MDT 2013

2012-01-01 through 2012-12-31

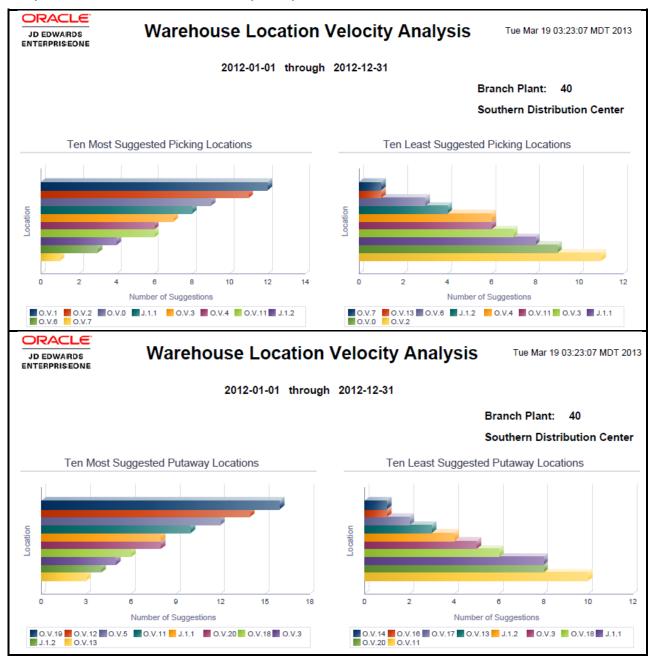
Warehouse Request Details Table

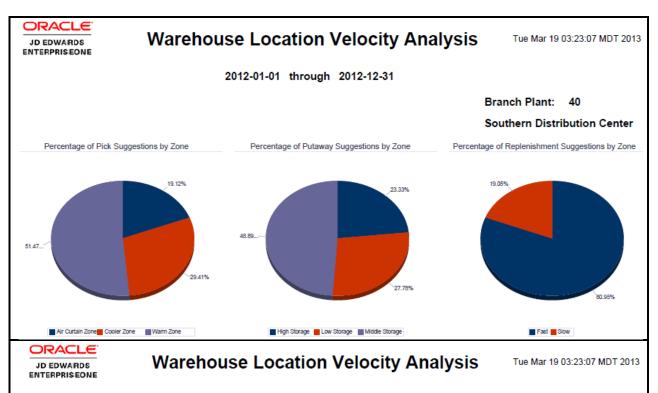
Branch Plant	Branch Plant Description	Request Type Description	Request Batch Number	Request Seq Number	Item Number	Item Description	Request Confirmed Date	Request Confirmed Time	Request Confirmed Month	Request Confirmed Year	Request Status				
40	Southern	Pick Request	7775	1.000	SUPUM	Suction Pump	2012-12-11	07:42:20	12	2012	299				
	Distribution Center		7823	1.000	SYPUM	Syringe Pump	2012-12-14	02:36:28	12	2012	299				
			7823	2.000	SYPUM	Syringe Pump	2012-12-14	02:36:28	12	2012	299				
			7824	1.000	SYPUM	Syringe Pump	2012-12-14	02:39:25	12	2012	299				
			7824	2.000	SYPUM	Syringe Pump	2012-12-14	02:39:25	12	2012	299				
			7825	1.000	SYPUM	Syringe Pump	2012-12-14	02:39:40	12	2012	299				
			7825	2.000	SYPUM	Syringe Pump	2012-12-14	02:39:40	12	2012	299				
				7878	1.000	DEFIBRILLATOR	Defibrillator1	2012-03-02	15:76:42	3	2012	299			
						7879	1.000	PULSE OX METER	Pulse Ox Meter1	2012-01-19	14:56:57	1	2012	299	
					7880	1.000	DIGITAL SCALE	Digital Scale1	2012-01-02	11:11:11	1	2012	299		
		7881	1.000	BLOOD GLUCOSE METER	Blood Glucose Meter1	2012-01-03	12:34:56	1	2012	299					
							7882	1.000	DEFIBRILLATOR	Defibrillator1	2012-02-05	12:55:43	2	2012	299
						7883	1.000	PULSE OX METER	Pulse Ox Meter1	2012-02-07	14:25:36	2	2012	299	
					7884	1.000	DIGITAL SCALE	Digital Scale1	2012-02-15	12:76:54	2	2012	299		
			7885	1.000	BLOOD GLUCOSE METER	Blood Glucose Meter1	2012-02-01	23:45:16	2	2012	299				
				7897	1.000	DEFIBRILLATOR	Defibrillator1	2012-01-02	23:45:12	1	2012	299			
			7897	2.000	PULSE OX	Pulse Ox Meter1	2012-01-05	12:36:54	1	2012	299				

Application: One View Warehouse Suggestion Inquiry P46271

Business View: V46271A [F4611/F4611T1]

Report: Warehouse Location Velocity Analysis





2012-01-01 through 2012-12-31

Branch Plant: 40

Southern Distribution Center

Number of Pick Suggestions by Zone

	Pick Suggestion	
COOLER	Cooler Zone	20
AIRCRT	Air Curtain Zone	13
WARM	Warm Zone	35
Total		68

JD EDWARDS ENTERPRISEONE

Warehouse Location Velocity Analysis

Tue Mar 19 03:23:07 MDT 2013

2012-01-01 through 2012-12-31

Branch Plant: 40

Southern Distribution Center

Number of Putaway Suggestions by Zone

	Putaway Suggestion	
HIGHST	High Storage	21
LOWST	Low Storage	25
MIDST	Middle Storage	44
Total		90



Warehouse Location Velocity Analysis

Tue Mar 19 03:23:07 MDT 2013

2012-01-01 through 2012-12-31

Branch Plant: 40

Southern Distribution Center

Number of Replenishment Suggestions by Zone

	Replenishment Suggestion	
FAST	Fast	17
SLOW	Slow	4
Total		21



Warehouse Location Velocity Analysis

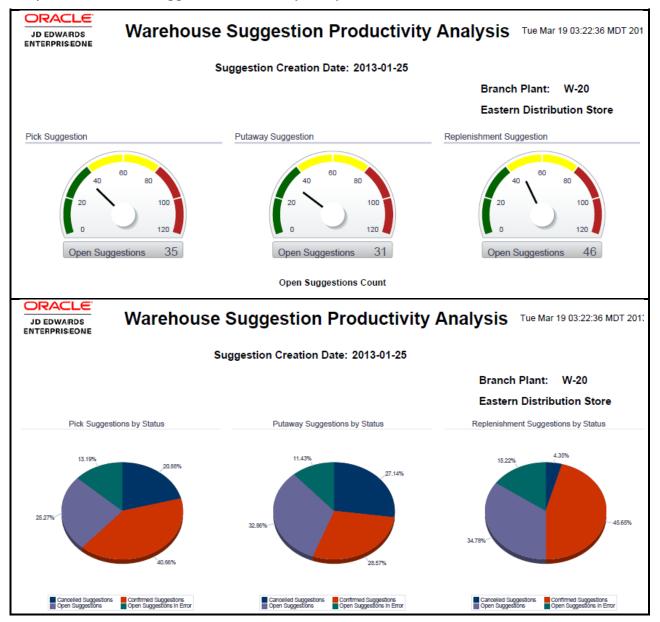
Tue Mar 19 03:23:07 MDT 2013

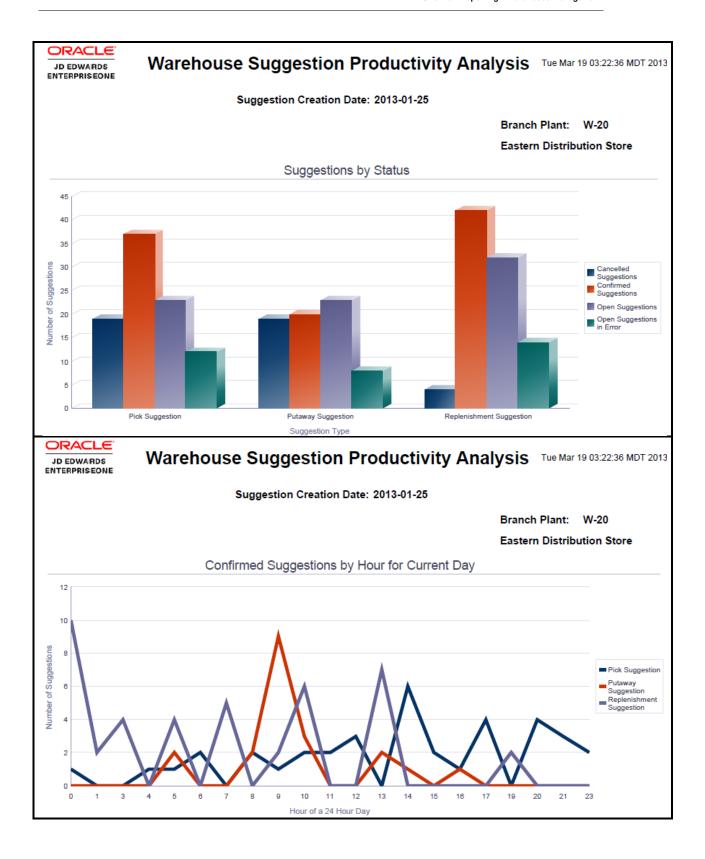
2012-01-01 through 2012-12-31

Warehouse Location Velocity Details Table

Branch Plant	Branch Plant Description	Suggestion Type	Suggestion Batch Number	Suggestion Seq	From Location	To Location	Picking Zone	Putaway Zone	Replenishment Zone																																										
40	Southern	Pick Suggestion	8514	1.000	O.V.1	D	COOLER	PICK	PICK																																										
	Distribution Center		8515	1.000	O.V.2	D	AIRCRT	PICK	PICK																																										
			8516	1.000	O.V.1	D	COOLER	PICK	PICK																																										
			8518	1.001	J.1.2	D	COOLER	PICK	PICK																																										
			8531	1.000	J.1.1	D	AIRCRT	PICK	PICK																																										
			8567	1.000	J.1.1	D	COOLER	PICK	PICK																																										
			8568	1.000	O.V.1	D	WARM																																												
			8569	1.000	O.V.1	D	WARM																																												
		8616 1.000 O.V.3 8617 1.000 O.V.3 8618 1.000 O.V.2 8619 1.000 O.V.1 8620 1.000 O.V.1 8621 1.000 O.V.2 8622 1.000 J.1.1 8623 1.000 J.1.1 8624 1.000 J.1.1				8616	1.000	O.V.3	D	WARM																																									
																	8617	1.000	O.V.3	D	WARM																														
								8618	1.000	O.V.2	D	WARM																																							
											8619	1.000	O.V.1	D	COOLER	PICK	PICK																																		
				8620	1.000	O.V.1	D	COOLER	PICK	PICK																																									
							8621	1.000	O.V.2	D	AIRCRT	PICK	PICK																																						
																																																	8622	1.000	J.1.1
			J.1.1	D	AIRCRT	PICK	PICK																																												
																														l i								8624	1.000	J.1.1	D	AIRCRT	PICK	PICK							
								8646	1.000	O.V.0	D	AIRCRT	PICK	PICK																																					
				8647	1.000	O.V.6	O.V.7	AIRCRT	PICK	PICK																																									
				1.000	O.V.0	D	AIRCRT	PICK	PICK																																										
			8649	1.000	O.V.0	D	WARM	PICK	PICK																																										

Report: Warehouse Suggestion Productivity Analysis







Warehouse Suggestion Productivity Analysis Tue Mar 19 03:22:36 MI

Suggestion Creation Date: 2013-01-25

Branch Plant: W-20 **Eastern Distribution Store**

Suggestions by Status

	Putaway Suggestion	Pick Suggestion	Replenishment Suggestion	Total
Cancelled Suggestions	19	19	4	42
Confirmed Suggestions	20	37	42	99
Open Suggestions	23	23	32	78
Open Suggestions in Error	8	12	14	34
Total	70	91	92	253



Warehouse Suggestion Productivity Analysis Tue Mar 19 03:22:36 MI

Suggestion Creation Date: 2013-01-25

Branch Plant: W-20 **Eastern Distribution Store**

Confirmed Suggestions by Hour for Current Day

	Putaway Suggestion	Pick Suggestion	Replenishment Suggestion	Total
0		1	10	11
1			2	2
3			4	4
4		1		1
5	2	1	4	7
6		2		2
7			5	5
8	2	2		4
9	9	1	2	12
10	3	2	6	11
11		2		2
12		3		3
13	2		7	9
14	1	6		7
15		2		2
16	1	1		2
17		4		4
19			2	2



Warehouse Suggestion Productivity Analysis Tue Mar 19 03:22:36 MDT 20

Suggestion Creation Date: 2013-01-25

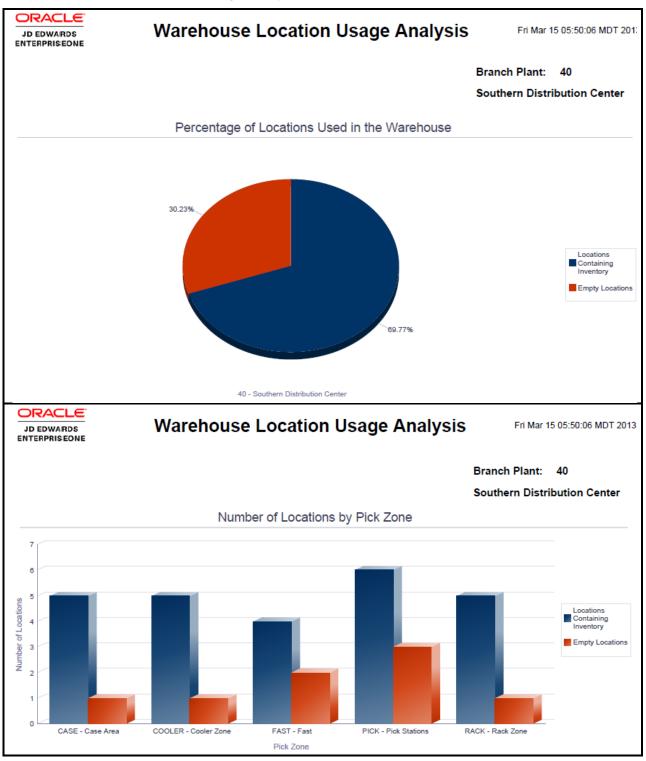
Warehouse Suggestion Productivity Details Table

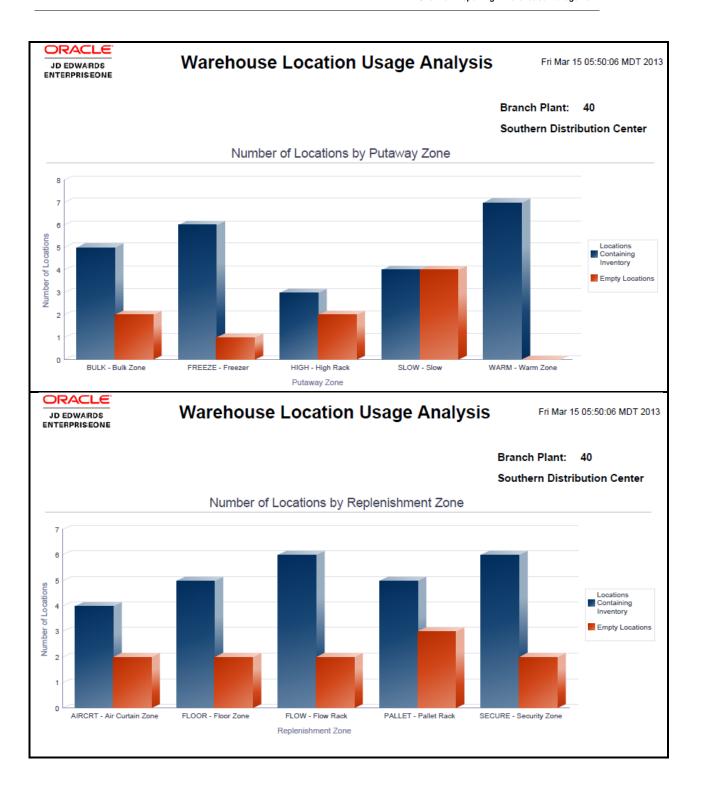
Branch Plant	Branch Plant Description	Suggestion Type	Suggestion Batch Number	Suggestion Seq	Suggestion Confirmed Hour	Open Suggestion	Open Suggestion in Error	Confirmed Suggestion	Cancelled Suggestion		
W-20	Eastern	tern Pick Suggestion ribution Store	180	1.000	0	0	0	0	1		
	Distribution Store		292	1.000	0	1	0	0	0		
			293	1.000	0	1	0	0	0		
			294	1.000	0	1	0	0	0		
			295	1.000	0	1	0	0	0		
			296	1.000	0	1	0	0	0		
			297	1.000	0	1	0	0	0		
		298 1.000	0	1	0	0	0				
			299	1.000	0	1	0	0	0		
			675	2.000	0	1	1	0	0		
				676	1.000	0	1	1	0	0	
			676	2.000	0	1	1	0	0		
			677	1.000	0	1	1	0	0		
			677	2.000	0	1	1	0	0		
					678	1.000	0	1	1	0	0
			679	1.000	0	1	1	0	0		
			679	2.000	0	1	1	0	0		
			680	1.000	0	1	1	0	0		
			680	2.000	0	1	1	0	0		
			681	1.000	0	1	1	0	0		

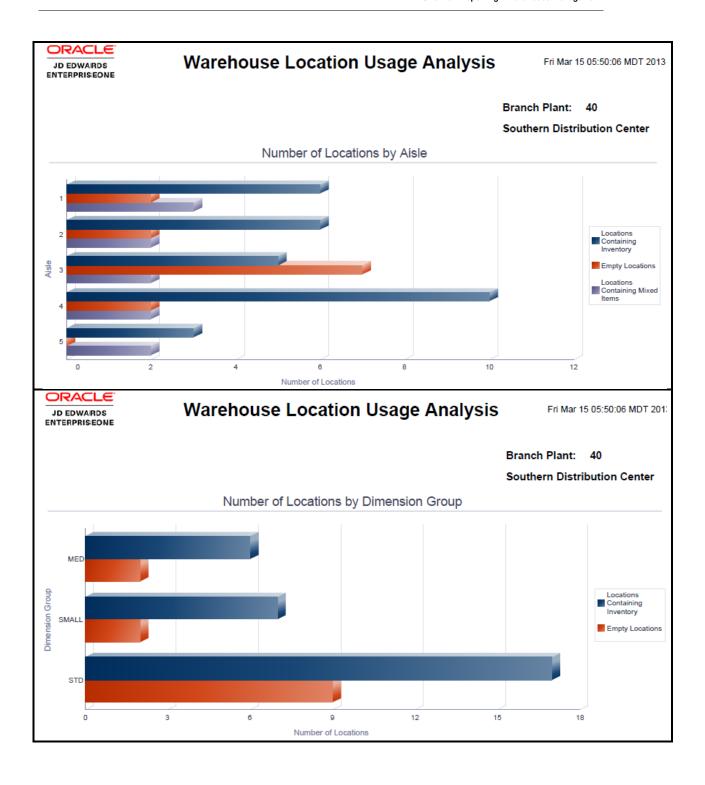
Application: One View Warehouse Location Inquiry P46273

Business View: V46273A [F41021/F4108/F4100/F46022/F46L30]

Report: Warehouse Location Usage Analysis









Warehouse Location Usage Analysis

Fri Mar 15 05:50:06 MDT 20

Branch Plant: 40

Southern Distribution Center

Number of Locations by Pick Zone

		Number of Locations Containing Inventory	Number of Empty Locations	Number of Locations Containing Mixed Items
CASE	Case Area	5	1	2
COOLER	Cooler Zone	5	1	3
FAST	Fast	4	2	1
PICK	Pick Stations	6	3	3
RACK	Rack Zone	5	1	0
Total		25	8	9



Warehouse Location Usage Analysis

Fri Mar 15 05:50:06 MDT 2

Branch Plant: 40

Southern Distribution Center

Number of Locations by Putaway Zone

		Number of Locations Containing Inventory	Number of Empty Locations	Number of Locations Containing Mixed Items
BULK	Bulk Zone	5	2	2
FREEZE	Freezer	6	1	4
HIGH	High Rack	3	2	1
SLOW	Slow	4	4	0
WARM	Warm Zone	7	0	3
Total		25	9	10



Warehouse Location Usage Analysis

Fri Mar 15 05:50:06 MDT 2

Branch Plant: 40

Southern Distribution Center

Number of Locations by Replenishment Zone

		Number of Locations Containing Inventory	Number of Empty Locations	Number of Locations Containing Mixed Items
AIRCRT	Air Curtain Zone	4	2	1
FLOOR	Floor Zone	5	2	1
FLOW	Flow Rack	6	2	4
PALLET	Pallet Rack	5	3	2
SECURE	Security Zone	6	2	3
Total		26	11	11



Warehouse Location Usage Analysis

Fri Mar 15 05:50:06 MDT 20

Branch Plant: 40

Southern Distribution Center

Number of Locations by Aisle

	Number of Locations Containing Inventory	Number of Empty Locations	Number of Locations Containing Mixed Items
1	6	2	3
2	6	2	2
3	5	7	2
4	10	2	2
5	3	0	2
Total	30	13	11



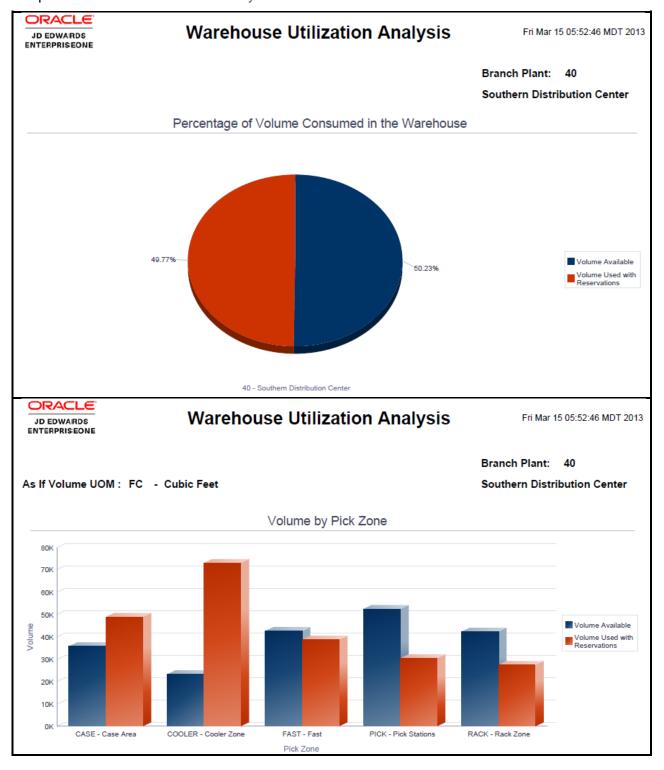
Warehouse Location Usage Analysis

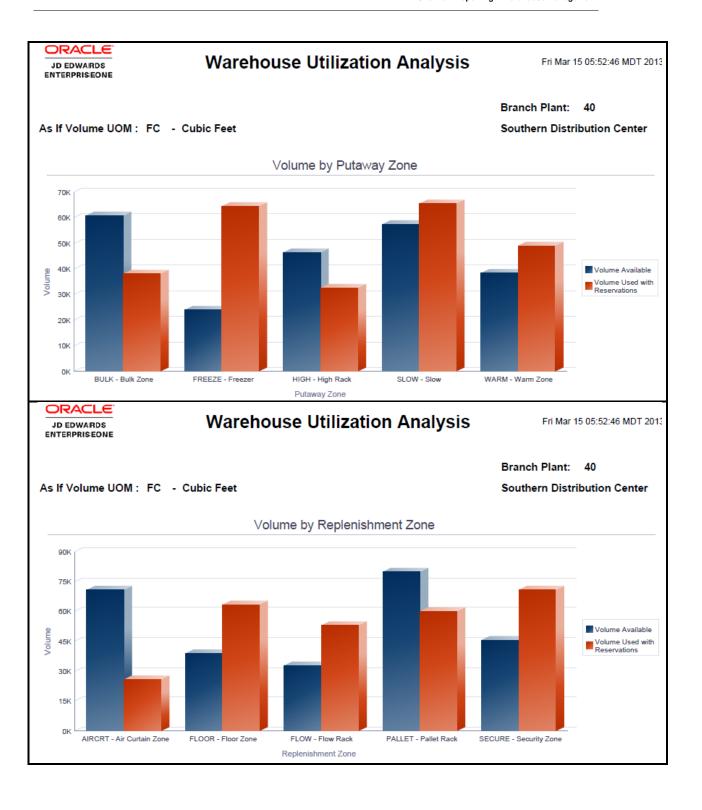
Fri Mar 15 05:50:06 MDT 2013

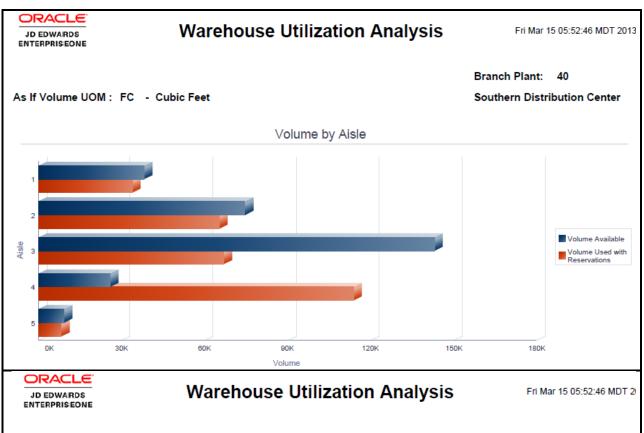
Warehouse Location Usage Details Table

Location	Picking Zone	Putaway Zone	Replenishment Zone	Dimension Group	As If Usable Weight	As If Weight Used	As If Weight UOM	As If Usable Volume	As If Volume Used	As If Volume UOM
1.A.1	PICK	FREEZE	FLOW	MED	25000.00	18201.00	LB	9000.00	8000.00	FC
1.A.2	PICK	FREEZE	FLOW	MED	25000.00	8600.00	LB	9000.00	7645.00	FC
1.B.1	PICK		AIRCRT	MED	25000.00		LB	9000.00		FC
1.B.2	COOLER	FREEZE	FLOW	MED	25000.00	444.00	LB	9000.00	8520.00	FC
1.0.1	PICK	FREEZE	FLOW	MED	25000.00	3000.00	LB	9000.00	8500.00	FC
1.C.2	PICK	SLOW	FLOW	MED	25000.00		LB	9000.00		FC
1.D.1	PICK	SLOW	FLOOR	MED	25000.00		LB	9000.00		FC
1.D.2	CASE	HIGH		MED	25000.00	4562.00	LB	9000.00	431.00	FC
2.A.1	FAST	WARM	AIRCRT	STD	15000.00	250.00	LB	17500.00	17500.00	FC
2.A.2	CASE	WARM	PALLET	STD	15000.00	10.00	LB	17500.00	8500.00	FC
2.B.1	CASE	WARM	AIRCRT	STD	15000.00		LB	17500.00	7000.00	FC
2.B.2	FAST	SLOW	AIRCRT	STD	15000.00		LB	17500.00		FC
2.C.1		FREEZE	FLOOR	STD	15000.00	5647.00	LB	17500.00	16300.00	FC
2.C.2			AIRCRT	STD	15000.00		LB	17500.00		FC
2.D.1	RACK	WARM	PALLET	STD	15000.00	5432.00	LB	17500.00	865.00	FC
2.D.2	RACK	SLOW	FLOOR	STD	15000.00	1392.00	LB	17500.00	15058.00	FC
3.A.1	COOLER	BULK	PALLET	STD	15000.00	709.37	LB	17500.00	17200.00	FC
3.A.2		HIGH	PALLET	STD	15000.00		LB	17500.00		FC
3.A.3		HIGH	SECURE	STD	15000.00		LB	17500.00		FC
3.B.1		BULK	PALLET	STD	15000.00	360.00	LB	17500.00	16500.00	FC
3.B.2			PALLET	STD	15000.00		LB	17500.00		FC
3.B.3		BULK	FLOOR	STD	15000.00		LB	17500.00		FC

Report: Warehouse Utilization Analysis







As If Volume UOM: FC - Cubic Feet

Branch Plant: 40

Southern Distribution Center

Volume Available by Pick Zone

		As If Usable Volume	As If Volume Used with Reservations	As If Volume Available
CASE	Case Area	84,787.00	48,999.60	35,787.40
COOLER	Cooler Zone	96,500.00	73,056.11	23,443.89
FAST	Fast	81,574.00	38,957.00	42,617.00
PICK	Pick Stations	83,074.00	30,507.50	52,566.50
RACK	Rack Zone	69,861.00	27,342.00	42,519.00
Total		415,796.00	218,862.21	196,933.79



Warehouse Utilization Analysis

Fri Mar 15 05:52:46 MDT 2

As If Volume UOM: FC - Cubic Feet

Southern Distribution Center

Branch Plant: 40

Volume Available by Putaway Zone

		As If Usable Volume	As If Volume Used with Reservations	As If Volume Available
BULK	Bulk Zone	99,074.00	38,184.00	60,890.00
FREEZE	Freezer	88,500.00	64,569.00	23,931.00
HIGH	High Rack	79,000.00	32,533.00	46,467.00
SLOW	Slow	123,000.00	65,642.11	57,357.89
WARM	Warm Zone	87,361.00	49,050.10	38,310.90
Total		476,935.00	249,978.21	226,956.79



Warehouse Utilization Analysis

Fri Mar 15 05:52:46 MDT 20

Branch Plant: 40

As If Volume UOM: FC - Cubic Feet Southern Distribution Center

Volume Available by Replenishment Zone

		As If Usable Volume	As If Volume Used with Reservations	As If Volume Available
AIRCRT	Air Curtain Zone	96,500.00	25,744.60	70,755.40
FLOOR	Floor Zone	102,287.00	63,440.00	38,847.00
FLOW	Flow Rack	85,787.00	52,992.00	32,795.00
PALLET	Pallet Rack	140,000.00	60,178.00	79,822.00
SECURE	Security Zone	116,574.00	70,834.61	45,739.39
Total		541,148.00	273,189.21	267,958.79



Warehouse Utilization Analysis

Fri Mar 15 05:52:46 MDT 2

Branch Plant: 40

As If Volume UOM: FC - Cubic Feet Southern Distribution Center

Volume Available by Aisle

	As If Usable Volume	As If Volume Used with Reservations	As If Volume Available
1	72,000.00	33,873.00	38,127.00
2	140,000.00	65,336.60	74,663.40
3	210,000.00	66,894.00	143,106.00
4	139,722.00	113,875.11	25,846.89
5	17,361.00	8,248.50	9,112.50
Total	579,083.00	288,227.21	290,855.79



Warehouse Utilization Analysis

Fri Mar 15 05:52:46 MDT 20

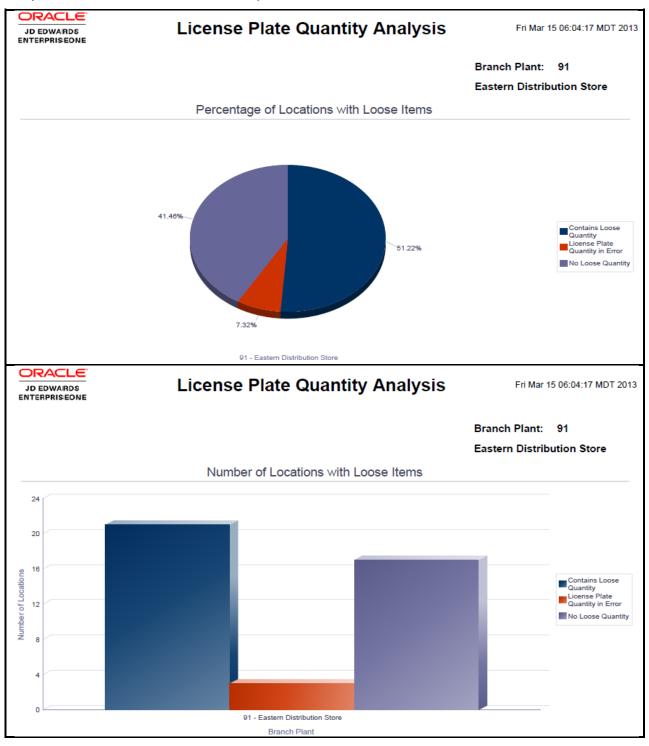
Warehouse Utilization Details Table

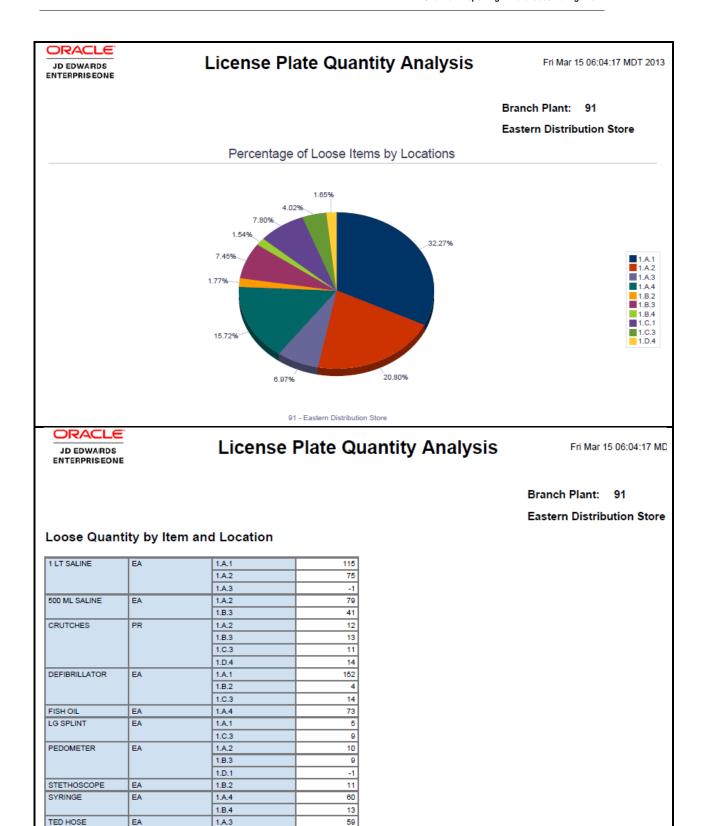
Location	Picking Zone	Putaway Zone	Replenishment Zone	Dimension Group	As If Usable Volume	As If Volume Used	As If Volume Used with Reservations	As If Volume Available	As If Volume UOM
1.A.1	PICK	FREEZE	FLOW	MED	9000.00	8000.00	8634.00	366.00	FC
1.A.2	PICK	FREEZE	FLOW	MED	9000.00	7645.00	7645.00	1355.00	FC
1.B.1	PICK		AIRCRT	MED	9000.00			9000.00	FC
1.B.2	COOLER	FREEZE	FLOW	MED	9000.00	8520.00	8520.00	480.00	FC
1.0.1	PICK	FREEZE	FLOW	MED	9000.00	8500.00	8520.00	480.00	FC
1.C.2	PICK	SLOW	FLOW	MED	9000.00			9000.00	FC
1.D.1	PICK	SLOW	FLOOR	MED	9000.00			9000.00	FC
1.D.2	CASE	HIGH		MED	9000.00	431.00	554.00	8446.00	FC
2.A.1	FAST	WARM	AIRCRT	STD	17500.00	17500.00	17500.00		FC
2.A.2	CASE	WARM	PALLET	STD	17500.00	8500.00	8501.00	8999.00	FC
2.B.1	CASE	WARM	AIRCRT	STD	17500.00	7000.00	7000.60	10499.40	FC
2.B.2	FAST	SLOW	AIRCRT	STD	17500.00			17500.00	FC
2.C.1		FREEZE	FLOOR	STD	17500.00	16300.00	16400.00	1100.00	FC
2.C.2			AIRCRT	STD	17500.00			17500.00	FC
2.D.1	RACK	WARM	PALLET	STD	17500.00	865.00	877.00	16623.00	FC
2.D.2	RACK	SLOW	FLOOR	STD	17500.00	15058.00	15058.00	2442.00	FC
3.A.1	COOLER	BULK	PALLET	STD	17500.00	17200.00	17200.00	300.00	FC
3.A.2		HIGH	PALLET	STD	17500.00			17500.00	FC
3.A.3		HIGH	SECURE	STD	17500.00			17500.00	FC
3.B.1		BULK	PALLET	STD	17500.00	16500.00	16500.00	1000.00	FC
3.B.2			PALLET	STD	17500.00			17500.00	FC
3.B.3		BULK	FLOOR	STD	17500.00			17500.00	FC

Application: One View License Plate Quantities Inquiry P46L272

Business View: V46L272A [F41021/F4108/F46L11]

Report: License Plate Quantities Analysis





66

1.C.1



License Plate Quantity Analysis

Fri Mar 15 06:04:17 MDT 2

License Plate Quantity Details Table

Location	Item Number	Lot	Quantity On Hand in Primary UOM	Primary UOM	Quantity On Hand in Secondary UOM	Secondary UOM	License Plate Quantity	Loose Quantity	Lot Expiration Date
1.A.1	1 LT SALINE	LOTA	115.0000	EA	0.0000	EA		115.0000	2013-04-12
1.A.1	DEFIBRILLATOR	LOTA	153.0000	EA	0.0000	EA		153.0000	2014-02-11
1.A.1	DEFIBRILLATOR	LOTB	15.0000	EA	0.0000	EA	16.0000	-1.0000	2013-04-19
1.A.1	LG SPLINT	LOTG	17.0000	EA	0.0000	EA	12.0000	5.0000	2015-02-12
1.A.2	1 LT SALINE	LOTC	75.0000	EA	0.0000	EA		75.0000	2013-05-10
1.A.2	500 ML SALINE	LOTC	94.0000	EA	0.0000	EA	15.0000	79.0000	2013-08-08
1.A.2	CRUTCHES	LOTC	12.0000	PR	0.0000	PR		12.0000	2013-05-15
1.A.2	PEDOMETER	LOTC	27.0000	EA	0.0000	EA	17.0000	10.0000	2013-04-17
1.A.2	STETHOSCOPE	LOTH	21.0000	EA	0.0000	EA	21.0000		2013-08-15
1.A.3	1 LT SALINE	LOTC	64.0000	EA	0.0000	EA	65.0000	-1.0000	2013-05-10
1.A.3	TED HOSE	LOTF	73.0000	EA	0.0000	EA	14.0000	59.0000	2013-06-13
1.A.4	1 LT SALINE	LOTF	24.0000	EA	0.0000	EA	24.0000		2013-07-10
1.A.4	FISH OIL	LOTD	73.0000	EA	0.0000	EA		73.0000	2013-05-15
1.A.4	SYRINGE	LOTA	89.0000	EA	0.0000	EA	29.0000	60.0000	2013-12-05
1.B.1	FISH OIL	LOTC	26.0000	EA	0.0000	EA	26.0000		2013-07-11
1.B.1	FISH OIL	LOTG	31.0000	EA	0.0000	EA	31.0000		2013-05-27
1.B.2	DEFIBRILLATOR	LOTC	30.0000	EA	0.0000	EA	26.0000	4.0000	2014-01-07
1.B.2	LG SPLINT	LOTF	14.0000	EA	0.0000	EA	14.0000		2015-02-12
1.B.2	STETHOSCOPE	LOTE	41.0000	EA	0.0000	EA	30.0000	11.0000	2013-08-15
1.B.3	500 ML SALINE	LOTG	69.0000	EA	0.0000	EA	28.0000	41.0000	2013-08-08
1.B.3	CRUTCHES	LOTB	13.0000	PR	0.0000	PR		13.0000	2013-05-15
1.B.3	PEDOMETER	LOTD	23.0000	EA	0.0000	EA	14.0000	9.0000	2013-12-04



One View Reporting - Warehouse Management October 2013

Author:

Oracle Corporation World Headquarters 500 Oracle Parkway Redwood Shores, CA 94065 U.S.A.

Worldwide Inquiries: Phone: +1.650.506.7000 Fax: +1.650.506.7200

oracle.com



Oracle is committed to developing practices and products that help protect the environment

Copyright © 2013, Oracle and/or its affiliates. All rights reserved.

This document is provided for information purposes only, and the contents hereof are subject to change without notice. This document is not warranted to be error-free, nor subject to any other warranties or conditions, whether expressed orally or implied in law, including implied warranties and conditions of merchantability or fitness for a particular purpose. We specifically disclaim any liability with respect to this document, and no contractual obligations are formed either directly or indirectly by this document. This document may not be reproduced or transmitted in any form or by any means, electronic or mechanical, for any purpose, without our prior written permission.

Hardware and Software, Engineered to Work Together