# NEW PRODUCT february/march 2011

# TOOLS

for stringing & wire bending page 2

## STRINGING SUPPLIES

**NEW colors...** Hemp Cord

## NEW put-ups...

Ultra Micro-Fiber Suede Rubber Cord pages 3-4

# SHAPED WIRE

Square & Half-round page 5

# WATCH FACES

in over a dozen styles pages 6-18

## 25 NEW BOOKS

pages 23-29

# **DVDs**

topics include wire, metalwork, resin, viking knit and more! pages 29-31 MIYUKI Beading Kits

Create bracelet, necklaces, rings, Maskot Fans & more!

pages 19-22

New Product Update February/March 2011

#### **Tools**







## easyknotter®

A fast, simple-to-use knotting tool for all your beading needs! Easyknotter® maintains perfect bead spacing for creating bracelets, necklaces, earrings, & anklets.

- Anyone can use it—from creative kids to retirees looking for a calming hobby
- · Complete formerly time-consuming knotted jewelry projects in minutes
- A great tool if you make jewelry as a hobby, & profitable one if you are a professional
- If you know how to tie a knot, you can master the easyknotter in moments!
- Compact and portable

Item #	Description
EZ104	Easy knotter, Retail ready package

## The Beader's Shark Tooth

#### **Bead Line Cutter**

The Beader's Shark Tooth is designed to eliminate clutter and loose cord and thread while giving you the ease of extracting the amount of cord or thread material desired. Stop using rubber bands or tape and put a Shark Tooth on all your spools today!

Key features:

- Stainless steel blade won't rust
- Cuts braided line up to 50 lb. with ease
- Reusable! Run out of line? Simply transfer your Shark Tooth to a new spool.
- Keeps your stringing material organized for easy use

Item #	Description	
SHARKI	Shark tooth line cutter	

## WigJig Centaur Lite

## Wire Designing Jig

The transparent Wiglig Centaur is a merger of two styles of jigs just like the Centaur of Greek Mythology is a merger of a man and a horse. The Centaur combines the round hole pattern of the Wiglig Cyclops with the square hole pattern of the Wiglig Delphi to provide the most capability for designing jewelry of any jig. You can make wire components not possible on any other single jig. The Centaur has smaller pegs and closer hole spacing of the Wiglig Cyclops and Delphi so it is excellent for making jewelry wire components that are smaller and more delicate.

Includes 4" square jig with 441 holes, and comes with 10 metal pegs. Super Pegs and Spiral Makers for the Wiglig Delphi fit the Centaur. The Centaur can make almost all the jewelry designs that can be made on the Wiglig Delphi and almost all the designs that can be made on the Wiglig

Item #	Description
WJCENTLITE	Wire Design Jig

## XL Gel New Size!

#### Liver of Sulfur Extended Life Gel

Now available in a convenient 1 oz. squeeze bottle, Liver of Sulphur XL Gel is formulated for versatility & convenience. Makes up to six 12 ounce portions of concentrated liver of sulphur/water solution.

- Shelf life is many times that of dry liver of sulphur
- Used to patina metals such as silver, copper, bronze, metal clay
- Non-flammable and poses no dry inhalation hazard.
- May be used in its ready form by brushing it onto objects.

Item #	Description
XLGELI	I fl. oz. (30ml) bottle Extended Life Gel

#### **BEAD**SMITH

## Crimp Tubes

## New Color Assortment Packs & Black Oxide Color

The new 1.5, 2.0, & 2.5mm Black Oxide color crimps are available in 1/2 oz. or 100 pc. single size packages or a size assortment pack with all three sizes. Our 1.5 & 2mm color assortment packs include equal amounts of Gold color, Silver-plated, Copper-plated, and Black Oxide color crimps.

#### **Black Oxide**

Item #	Description
TCB15B-B	1.5mm Black Oxide, 1/2oz., appx. 800 pcs.
TCB15B-R	1.5mm Black Oxide, appx. 100 pcs.
TCB20B-B	2mm Black Oxide, 1/2 oz., appx. 400 pcs.
TCB20B-R	2mm Black Oxide, appx. 100 pcs.
TCB25B-B	2.5mm Black Oxide, 1/2 oz., appx. 250 pcs.
TCB25B-R	2.5mm Black Oxide, appx. 100 pcs.
TCBASSTB-R	Asst. Pack Black Oxide, 3 sizes, appx. 475 pcs.

#### Color Assortment Packs

Color Assortinent racks		
ltem #	Description	
TCBASST15	4-color Asst. Pack, 1.5mm, 600 pcs.	
TCBASST20	4-color Asst. Pack, 2mm, 500 pcs.	

#### **BEAD**SMITH\*

## New Put-up!

#### Solid Rubber Cord

Now also available on retail ready 9 foot spools in 3 diameters.

ltem #	Description	Length
RT1610-3	1.5mm Rubber cord black	3 yards
RT200-3	2mm Rubber cord black	3 yards
RT810-3	3mm Rubber cord black	3 yards

## **BEADSMITH**

## 100% Crafter's Hemp Cord

## A Natural Product of the Earth

Natural Hemp Cord is the preferred choice for use in crafts, including jewelry making, scrapbooking, handmade cards, gardening and more! Hemp Cord is a natural, biodegradable & eco-friendly alternative to cotton & synthetic cordage. Originally available only in neutral tones, we began offering colored cord in response to popular demand. We're now offering 8 new color collections to choose from in 10 and 20 lb. test. Plus, now our spools come on retail ready hang tags! Handcrafted in China.

#### 10 Lb. Test

Item #	Description	Length
HEMP4145	Vintage Colors, .55mm -10 Lb.Test	4 × 12.8m/42 ft
HEMP4150	Spring Colors, .55mm - 10 Lb.Test	4 × 12.8m/42 ft
HEMP4155	Topaz Shades, .55mm - 10 Lb.Test	4 × 12.8m/42 ft
HEMP4160	Ruby Shades, .55mm - 10 Lb.Test	4 × 12.8m/42 ft
HEMP4165	Aqua Shades, .55mm - 10 Lb.Test	4 × 12.8m/42 ft
HEMP4170	Emerald Shades, .55mm - 10 Lb.Test	4 × 12.8m/42 ft
HEMP4175	Bronze Shades, .55mm - 10 Lb.Test	4 × 12.8m/42 ft
HEMP4180	Onyx Shades, .55mm - 10 Lb.Test	4 × 12.8m/42 ft

## 20 Lb. Test

Item #	Description	Length
HEMP4245	Vintage Colors, 1.0mm - 20 Lb.Test	4 × 9.1 m/30 ft
HEMP4250	Spring Colors, I.0mm - 20 Lb.Test	4 × 9.1 m/30 ft
HEMP4255	Topaz Shades, I.0mm - 20 Lb.Test	4 x 9.1 m/30 ft
HEMP4260	Ruby Shades, I.0mm - 20 Lb.Test	4 x 9.1 m/30 ft
HEMP4265	Aqua Shades, I.0mm - 20 Lb.Test	4 x 9.1 m/30 ft
HEMP4270	Emerald Shades, 1.0mm - 20 Lb.Test	4 x 9.1 m/30 ft
HEMP4275	Bronze Shades, I.0mm - 20 Lb.Test	4 x 9.1 m/30 ft
HEMP4280	Onyx Shades, I.0mm - 20 Lb.Test	4 × 9.1 m/30 ft













**Bronze Shades** 

Onyx Shades

February/March 2011 **New Product Update** 

## Stringing Materials (continued)





Black

DBRI

IVÍ

Natural

NA

вк



Dk. Orange DOR



LNV

Burgundy **BU** 



Light Brown **LBR** 



Red

RD





Pink

Camel

CA

**Craft Wire** 

Purple **PU** 



## Yards per 1/4 lb. Spool by Gauge (apprx.)

	•	_	`	,		
Wire Gauge	18	20	22	24	26	28
I/4 lb. Spool	17	26	42	66	105	166







Non-Tarnish Silver (shiny) - 10S 1/4 lb. Spool - 18, 20, 22, 24, 26, 28

Gun Metal (shiny) - 24 1/4 lb. Spool - 18, 20, 22, 24, 26, 28

Non-Tarnish Brass (shiny) - NTB 1/4 lb. Spool - 18, 20, 22, 24, 26, 28

#### **BEAD**SMITH°

## New 3 Yard Spools!

## **Ultra Micro-Fiber Suede**

We're happy to introduce this retail-ready 3 yard put-up of our soft and strong synthetic 2mm and 3mm suede.

#### 2mm Diameter

Item #	Width	Color	Length
UMFS02BK-3	2mm	Black	3 yard spool
UMFS02BR-3	2mm	Brown	3 yard spool
UMFS02DBRI-3	2mm	Dark Brown	3 yard spool
UMFS02LBR-3	2mm	Lite Brown	3 yard spool
UMFS02NA-3	2mm	Natural	3 yard spool

#### 3mm Diameter

ltem #	Width	Color	Length
UMFS03BK-3	3mm	Black	3 yard spool
UMFS03BL-3	3mm	Blue	3 yard spool
UMFS03BR-3	3mm	Brown	3 yard spool
UMFS03BU-3	3mm	Dark Burgundy	3 yard spool
UMFS03CA-3	3mm	Camel	3 yard spool
UMFS03DBRI-3	3mm	Dark Brown	3 yard spool
UMFS03DOR-3	3mm	Dark Orange	3 yard spool
UMFS03GY-3	3mm	Grey	3 yard spool
UMFS03HPI-3	3mm	Hot Pink	3 yard spool
UMFS03IVI-3	3mm	lvory	3 yard spool
UMFS03LBR-3	3mm	Light Brown	3 yard spool
UMFS03LNV-3	3mm	Navy	3 yard spool
UMFS03LP-3	3mm	Light Pink	3 yard spool
UMFS03NA-3	3mm	Natural	3 yard spool
UMFS03OL-3	3mm	Olive	3 yard spool
UMFS03PEA-3	3mm	Peach	3 yard spool
UMFS03PI-3	3mm	Pink	3 yard spool
UMFS03PU-3	3mm	Purple	3 yard spool
UMFS03RD-3	3mm	Red	3 yard spool
UMFS03TQ-3	3mm	Turquoise	3 yard spool
UMFS03WH-3	3mm	White	3 yard spool
			/ 1

## Artistic Wire™ by the 1/4 lb. Spool

We're now offering one Silver Plated and two Standard Colors of Artistic Wire in a new 1/4 lb. put up! Non-tarnish Brass, which resembles gold, and Gun Metal are Standard Colors and Non-tarnish Silver is plated with pure silver which adds an incredible high-shine and brilliance to the wire. Colors are acid-free & may vary per dye lot. Minimum order of 4.

Item #	Description	Gauge	Yards
AW1810S-QP	Non-Tarnish Silver	18	approx. 17
AW1824-QP	Gun Metal	18	approx. 17
AW18NTB-QP	Non-Tarnish Brass	18	approx. 17
AW2010S-QP	Non-Tarnish Silver	20	approx. 26
AW2024-QP	Gun Metal	20	approx. 26
AW20NTB-QP	Non-Tarnish Brass	20	approx. 26
AW2210S-QP	Non-Tarnish Silver	22	approx. 42
AW2224-QP	Gun Metal	22	approx. 42
AW22NTB-QP	Non-Tarnish Brass	22	approx. 42
AW2410S-QP	Non-Tarnish Silver	24	approx. 66
AW2424-QP	Gun Metal	24	approx. 66
AW24NTB-QP	Non-Tarnish Brass	24	approx. 66
AW2610S-QP	Non-Tarnish Silver	26	approx. 105
AW2624-QP	Gun Metal	26	approx. 105
AW26NTB-QP	Non-Tarnish Brass	26	approx. 105
AW2810S-QP	Non-Tarnish Silver	28	approx. 166
AW2824-QP	Gun Metal	28	approx. 166
AW28NTB-QP	Non-Tarnish Brass	28	approx. 166

**New Product Update** February/March 2011

#### **BEAD**SMITH

## Permanently Colored Non-tarnish Craft Wire Round Wire in Seven Colors - Sold by the Spool

Permanently colored non-tarnish craft wire is great for all sorts of projects, including wire crocheted necklaces, bracelets, earrings, and rings. Currently available in up to seven gauge sizes: 16,18, 20, 22, 24, 26, & 28. Spool lengths are different for each gauge size, please see individual listings.

#### Round Wire

Description	Gauge	Yards
Round Wire, Vintage Bronze	16	5
Round Wire, Antique Copper	18	7
Round Wire, Bronze	18	7
Round Wire, Non-trn. Gold	18	4
Round Wire, Rose Gold	18	4
Round Wire, Non-trn. Silver	18	4
Round Wire, Smokey Quartz	20	7
Round Wire, Vintage Bronze	18	7
	20	10
Round Wire, Bronze	20	10
Round Wire, Non-trn. Gold	20	6
Round Wire, Rose Gold	20	6
Round Wire, Non-trn. Silver	20	6
Round Wire, Smokey Quartz	20	10
Round Wire, Vintage Bronze	20	10
Round Wire, Antique Copper	22	15
Round Wire, Bronze		15
Round Wire, Non-trn. Gold		8
		8
		8
, -		15
		15
		20
*		20
*		10
Round Wire, Rose Gold		10
		10
, -		20
		20
		30
		30
		15
Round Wire, Rose Gold		15
Round Wire, Non-trn. Silver	26	15
	Round Wire, Vintage Bronze Round Wire, Antique Copper Round Wire, Bronze Round Wire, Non-trn. Gold Round Wire, Rose Gold Round Wire, Smokey Quartz Round Wire, Vintage Bronze Round Wire, Antique Copper Round Wire, Bronze Round Wire, Rose Gold Round Wire, Non-trn. Gold Round Wire, Rose Gold Round Wire, Non-trn. Silver Round Wire, Non-trn. Silver Round Wire, Smokey Quartz Round Wire, Vintage Bronze Round Wire, Vintage Bronze Round Wire, Non-trn. Gold Round Wire, Rose Gold Round Wire, Non-trn. Gold Round Wire, Non-trn. Gold Round Wire, Non-trn. Gold Round Wire, Non-trn. Silver Round Wire, Smokey Quartz Round Wire, Non-trn. Silver Round Wire, Non-trn. Gold Round Wire, Non-trn. Gold Round Wire, Non-trn. Gold Round Wire, Rose Gold Round Wire, Non-trn. Gold Round Wire, Non-trn. Gold Round Wire, Rose Gold Round Wire, Non-trn. Silver Round Wire, Non-trn. Gold Round Wire, Non-trn. Gold Round Wire, Smokey Quartz Round Wire, Smokey Quartz Round Wire, Smokey Quartz Round Wire, Smokey Quartz Round Wire, Non-trn. Gold	Round Wire, Vintage Bronze Round Wire, Antique Copper Round Wire, Bronze Round Wire, Non-trn. Gold Round Wire, Rose Gold Round Wire, Non-trn. Silver Round Wire, Smokey Quartz Round Wire, Smokey Quartz Round Wire, Vintage Bronze Round Wire, Antique Copper Round Wire, Bronze Round Wire, Rose Gold Round Wire, Non-trn. Gold Round Wire, Non-trn. Gold Round Wire, Non-trn. Silver Round Wire, Non-trn. Silver Round Wire, Smokey Quartz Round Wire, Smokey Quartz Round Wire, Smokey Quartz Round Wire, Antique Copper Round Wire, Non-trn. Gold Round Wire, Rose Gold Round Wire, Non-trn. Gold Round Wire, Non-trn. Gold Round Wire, Non-trn. Silver Round Wire, Non-trn. Gold Round Wire, Smokey Quartz Round Wire, Antique Copper Round Wire, Non-trn. Gold Round Wire, Rose Gold Round Wire, Non-trn. Silver Round Wire, Non-trn. Silver Round Wire, Non-trn. Gold Round Wire, Non-trn. Silver Round Wire, Rose Gold Round Wire, Rose Gold

## **Pro-Quality Shaped Craft Wire** Half-Round & Square Wire in 4 Colors - Sold by the Bag

CW + gauge + HR + -color + -yards Half-round, spool

Introducing two new shaped styles of non-tarnish copper craft wire! This soft-tempered Square and Half-round craft wire is available in 18 and 21 gauge in 4 different colors.

Description


#### Half-Round Wire

Code

Square Wire Item #	Description	Gauge	Yards
CW18SQ-CP-7	Square Wire, Pure Copper	18	7
CW18SQ-GL-4	Square Wire, Gold Color	18	4
CW18SQ-SL-4	Square Wire, Pure Silver	18	4
CW18SQ-VW-7	Square Wire, Vintage Bronze	18	7
CW21SQ-CP-7	Square Wire, Pure Copper	21	7
CW2ISQ-GL-4	Square Wire, Gold Color	21	4
CW21SQ-SL-4	Square Wire, Pure Silver	21	4
CW2ISO-VW-7	Sauare Wire, Vintage Bronze	21	7

## **Craft Wire** (continued)











Antique Copper AC Spool - 16, 18, 20, 22, 24, 26, 28



Pure Gold Color GL Spool - 18, 20, 22, 24,



**RG** Spool - 18, 20, 22, 24, 26, 28





**SL** Spool - 18, 20, 22, 24, 26, 28





Vintage Bronze Spool - 16, 18, 20, 22, 24, 26, 28

Item #	Description	Gauge	Yards
CW26R-SQ-30	Round Wire, Smokey Quartz	26	30
CW26R-VW-30	Round Wire, Vintage Bronze	26	30
CW28R-AC-40	Round Wire, Antique Copper	28	40
CW28R-BZ-40	Round Wire, Bronze	28	40
CW28R-GL-15	Round Wire, Non-trn. Gold	28	15
CW28R-RG-15	Round Wire, Rose Gold	28	15
CW28R-SL-15	Round Wire, Non-trn. Silver	28	15
CW28R-SQ-40	Round Wire, Smokey Quartz	28	40
CW28R-VW-40	Round Wire, Vintage Bronze	28	40



Half-Round





Pure Copper Color

**CP** 7 Yard Bag - 18, 21



**GL** 4 Yard Bag - 18, 21





Pure Silver Plated SL 4 Yard Bag - 18, 21

Vintage Bronze Color 7 Yard Bag - 18, 21

## **Watch Faces**

Solid Bar -

WF-11118 + color code



Item #

Description

WF-IIII8 + color code

Watch Face with Solid Bar - 1.5"W  $\times$  2"H - .75"W Bar - each

## Solid Bar -

WF-5839 + color code



Item #

Description

WF-5839 + color code

Watch Face with Solid Bar - 1.5"W  $\times$  1.75"H - .75"W Bar - each

Solid Bar

WF11126- + color code



Solid Bar -

WF-5824 + color code

WF-5824 + color code

WFIII26- + color code



Watch Face with Solid Bar - 1.5"W  $\times$  2"H - .75"W Bar - each

Watch Face Solid Bar - 1.5"W  $\times$  1.75"H - .75"W Bar - each

Solid Bar

WF6204- + color code



**Black BK**1.75"₩ × 1.5"H
.75" Bar



**Coffee COF**1.75"W × 1.5"H
.75" Bar



**Silver SLV** 1.75"W × 1.5"H .75" Bar



**White WHITE**1.75"W × 1.5"H
.75" Bar

Solid Bar WF6422- + color code



**BK** 1.375"W × 2"H .75" Bar



Hot Pink HP 1.375"W × 2"H .75" Bar



**Light Green LG**1.375"W × 2"H
.75" Bar



**Red RE**1.375"W × 2"H
.75" Bar

Solid Bar WF-11063 + color code



**Silver SLV** 1.375"W × 2"H .75" Bar



**Turquoise TQ**1.375"W × 2"H
.75" Bar



**White WH**1.375"W × 2"H
.75" Bar



Leopard LEOP 1.5"W × 2"H .75" Bar

Item #	Description
WF6422- + color code	Watch Face Solid Bar - 1.375"W × 2"H75"W Bar - each
WF-11063LEOP	Watch Face with Solid Bar - 1.5"W × 2"H75"W Bar - each

Solid Bar (continued) WF-11063 + color code



WF-I1063 + color code Watch Face with Solid Bar - 1.5"W  $\times$  2"H - .75"W Bar - each

Solid Bar \_\_\_\_\_ WF5748Z- + color code



**Black BK** 1.75"W × 2"H .75" Bar



**Gold GL**1.75"W × 2"⊦
.75" Bar



Hot Pink HP 1.75"W × 2"H .75" Bar



*Purple* **PU**1.75"W × 2"H
.75" Bar



**Red RE** 1.75"W × 2"H .75" Bar



**Turquoise TQ**1.75"W × 2"H
.75" Bar



Item # Description

WF-5748Z- + color code Watch Face with Solid Bar - 1.75"W x 2"H - .75"W Bar - each

Solid Bar

WF-11063Z- + color code



Black/White Zebra BKWH 1.5"W × 2"H .75" Bar



**Brown Zebra BR**1.5"W × 2"H
.75" Bar



Burgundy Zebra BU 1.5"W × 2"H .75" Bar



**Gold Zebra GL**1.5"W × 2"H
.75" Bar



**Hot Pink Zebra HP**1.5"W × 2"H
.75" Bar



Lime Zebra LM 1.5"W × 2"H .75" Bar



**Orange Zebra OR**1.5"W × 2"H
.75" Bar



*Purple Zebra* **PU**1.5"W × 2"H
.75" Bar



Silver Zebra SLV 1.5"W × 2"H .75" Bar



**Tiger TG**1.5"W × 2"H
.75" Bar



Turquoise Zebra TQ 1.5"W × 2"H .75" Bar



**Yellow Zebra YE** 1.5"W × 2"H .75" Bar

Item #

Description

WF-II063Z- + color code

Watch Face with Solid Bar - 1.5"W  $\times$  2"H - .75"W Bar - each

Solid Bar

WF6171Z- + color code



Item # Description

WF6171Z- + color code Watch Face Solid Bar - 1.5"W x 2"H - .75"W Bar - each

Solid Bar ——— WF6171- + color code



Item # Description

WF6171- + color code Watch Face Solid Bar - 1.5"W  $\times 1.75$ "H - .75"W Bar - each

Solid Bar -

WFRW6171 + color code



Item # Description

WFRW6171 + color code Watch Face Solid Bar - 1.37"W x 1.75"H - .75"W Bar - each

Solid Bar

WFI3031- + color code



Item#

Description

WFI303I- + color code

Watch Face Solid Bar - 1.375"W x 2"H - .75"W Bar - each

# Solid Bar WF6207- + color code



Item #

Description

WF6207- + color code

Watch Face with Solid Bar - 1.25"W  $\times$  2"H - .75"W Bar - each

**Solid Bar** 

WF5977- + color code



Solid Bar \_\_\_\_\_\_ WF6205- + color code



Solid Bar

WF5124WF- + color code



**Hot Pink HP**1.125"W × 1.75"H
.75" Bar



**Leopard LEO** 1.125"W × 1.75"H .75" Bar



**Light Pink LP**1.125"W × 1.75"H
.75" Bar



**Tortoise TOR**1.125"W × 1.75"H
.75" Bar



*Turquoi*se **TQ** 1.125"W × 1.75"H .75" Bar



**White Leopard WH-LEO**1.125"W × 1.75"H
.75" Bar



**Zebra ZEB**1.125"W × 1.75"H
.75" Bar

tem #	Description

WF5124WF- + color code Watch Face Solid Bar - 1.125"W x 1.75"H - .75"W Bar - each

Solid Bar
WF5128WF- + color code



**White WH**1.5"W × 2"H
.75" Bar

Solid Bar ——— WF-5748 + color code



**Brown/White WF-5748BRWH**1.75"W × 2"H
.75" Bar

Solid Bar WF-3382 + color code



Hot Pink WF-3382HP 1.75"W × 2"H .75" Bar

1.5"W × 2"H .75" Bar

WF-3382HP

Black

Item #DescriptionWF5128WF- + color codeWatch FaceWF-5748BRWHWatch Face

Watch Face Solid Bar - 1.5"W x 2"H - .75"W Bar - each
Watch Face with Solid Bar - 1.75"W x 2"H - .75"W Bar - each
Watch Face Solid Bar - 1.75"W x 2"H - .75"W Bar - each

Solid Bar

WF13008- + color code



**Black BK** 1"W × 1.75"H .75" Bar



**Brown BR**1"W × 1.75"H
.75" Bar



**Copper CP**| "W × 1.75"H
.75" Bar



**Pearl PE**1"W × 1.75"H
.75" Bar



**Red RE**1"W × 1.75"H
.75" Bar



**Silver SLV** | "W × 1.75"H .75" Bar

Description



**Turquoise TQ**1"W × 1.75"H
.75" Bar



**White WH**1"W × 1.75"H
.75" Bar

Item #

WFI3008- + color code

Watch Face Solid Bar - I"W x I.75"H - .75"W Bar - each

# Solid Bar WF13024- + color code



Black BK 1.5"W × 2"H 1.5" Bar



**Brown BR**1.5"W × 2"H
1.5" Bar



**Pearl PE** 1.5"W × 2"H 1.5" Bar

ltem #

Description

WFI3024- + color code

Watch Face Solid Bar -  $1.5"W \times 2"H - 1.5"W$  Bar - each

## **Solid Bar (continued)** WF13024- + color code







Silver **SLV** 1.5"W × 2"H 1.5" Bar

White **WH**1.5"W × 2"H
1.5" Bar

Item #

Description

WFI3024- + color code

Watch Face Solid Bar - 1.5"W x 2"H - 1.5"W Bar - each

## Solid Bar

WF-13007 + color code



WF-13007 + color code Watch Face Solid Bar - 1.25"W  $\times$  1.72"H - .75"W Bar - each

Solid Bar

WF6128- + color code



**BK-WH** 1.75"W × 2"H .75" Bar



Brown/Turquoise BR-TQ 1.75"W × 2"H .75" Bar



**Brown/White BR-WH**1.75"W × 2"H
.75" Bar



**Light Blue/White LB-WH**1.75"W × 2"H
.75" Bar



**Orange/White OR-WH**1.75"W × 2"H
.75" Bar



*Pink/Black*  **PN-BK** 1.75"W × 2"H .75" Bar



l+on	44
ltem	#

Description

WF6128- + color code

Watch Face Solid Bar - 1.75"W  $\times$  2"H - .75"W Bar - each

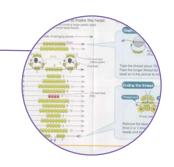
**New Product Update** February/March 2011

# MIYUKI CO., LTD.

## Miyuki Beading Kits

We've expanded our range of Miyuki Beading Kits! These kits make excellent gifts for beaders. The new additions include whimsical Halloween and Christmas Mascot Fan charms and exquisite necklaces, bracelets, rings, and brooches.

Detailed step-by-step instructions with full color diagrams





## **Mascot Fan Kits**













Pumpkin MFK46

Witch MFK47

Black Cat MFK54

Ghost MFK56

Bat Christmas Tree MFK57 MFK48

Stocking MFK52

Snow Crystal MFK53

Item #	Description	
MFK46	Miyuki Maskot - Pumpkin	
MFK47	Miyuki Maskot - Witch	
MFK54	Miyuki Maskot - Black Cat	
MFK56	Miyuki Maskot - Ghost	

Item #	Description
MFK57	Miyuki Maskot - Bat
MFK48	Miyuki Maskot - Christmas Tree
MFK52	Miyuki Maskot - Stocking
MFK53	Miyuki Maskot - Snow Crystal

## Ring Kits













Blue & Green Spiral Ring BFK13

Netted Ring Kit BFK27

Brilliant Ring - Pink BO46/1

Brilliant Ring - Brown **BO46/2** 

Decal Bead Gothic Ring **BO08** 

Cubic Zirconia Precious Ring - Silver BO55/I

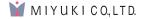
Item #	Description
BFK13	Miyuki Ring Kit - Blue & Green Spiral
BFK27	Miyuki Ring Kit - Netted Ring Kit
BO46/I	Miyuki Ring Kit - Brilliant Ring - Pink
BO46/2	Miyuki Ring Kit - Brilliant Ring - Brown
BO08	Miyuki Ring Kit - Decal Bead Gothic
BO55/I	Miyuki Ring Kit - Cubic Zirconia Precious - Silver





## Miyuki Beading Kits (continued)

## Ring Kits (continued)





Cubic Zirconia Precious Ring - Gold BO55/2



Cubic Zirconia Line Ring - Silver BO95/I



Cubic Zirconia Line Ring - Gold BO95/2



Ring BO93



materials you'll need!



Courtly Ring - Amethyst BO89/1



Courtly Ring - Topaz BO89/2

Lazuline Butterfly Brooch BFK100



Manchette Ring - Blue BOI02/I




Manchette Ring - Red BO102/2

Item #	Description
BO55/2	Miyuki Ring Kit - Cubic Zirconia Precious Ring - Gold
BO95/I	Miyuki Ring Kit - Cubic Zirconia Line Ring - Silver
BO95/2	Miyuki Ring Kit - Cubic Zirconia Line Ring - Gold
BO93	Miyuki Ring Kit - Vanity Ring

Item #	Description
BO89/1	Miyuki Ring Kit - Courtly Ring - Amethyst
BO89/2	Miyuki Ring Kit - Courtly Ring - Topaz
BO102/1	Miyuki Ring Kit - Manchette Ring - Blue
BO102/2	Miyuki Ring Kit - Manchette Ring - Red

## **Brooch Kits**



LU	op Hower Brooch	
	BO72/2	
ltem #	Description	
DO 72/2	M:I.: DI-	17.

Miyuki Brooch Kit - Loop Flower BFK I 00 Miyuki Brooch Kit - Lazuline Butterfly



Grace Brooch
BFK103
Description Item # BFK 103 Miyuki Brooch Kit - Grace

BFK I 04

Misty Purple Corsage **BFK104** 

Miyuki Brooch Kit - Misty Purple Corsage

## **Bracelet Kits**





Fleurir Bracelet BFK44



Bone Bead Flower Bracelet and Ring **BO**86

Item #	Description
BFK44	Miyuki Bracelet Kit - Fleurir
BO86	Miyuki Kit - Bone Bead Flower Bracelet & Ring

New Product Update

Miyuki Beading Kits (continued)

Each kit includes all the

## Bracelet Kits (continued)









Herringbone Stitch Stylish Bracelet-Black BO261/BL

Herringbone Stitch Stylish Bracelet-White **BO261/W** 

Violet Bracelet BFK35

Item #	Description
BO261/BL	Miyuki Bracelet Kit - Herringbone Stitch Stylish - Black
BO261/W	Miyuki Bracelet Kit - Herringbone Stitch Stylish - White
BFK35	Miyuki Bracelet Kit - Violet

## Necklace Kits -



Netting Frill Necklace Brown **BO4/A** 



Netting Frill Necklace White BO4/B



Item #	Description
BFK089	Miyuki Necklace Kit - Amber Ring
BO88	Miyuki Necklace Kit - Amber Ring, White
BO4/A	Miyuki Necklace Kit - Netting Frill, Brown
BO4/B	Miyuki Necklace Kit - Netting Frill, White

New Product Update February/March 2011

## Miyuki Beading Kits (continued)

Necklace Kits (continued)



Item #	Description
BO18	Miyuki Necklace Kit - Fresh Water Pearl
BO87	Miyuki Necklace Kit - Diamond Motif Pendant
BFK96	Miyuki Necklace Kit - Noir Rose
BFK184	Miyuki Necklace Kit - Russian Stitch Fleur Papillion


## Making Beautiful Bead and Wire Jewelry: 30 Step-by-Step Projects from Materials Old and New

by Linda Jones

Bead and wire jewelry is one of the fastest-growing crafts, with more and more people discovering the joys of making unique, hand-crafted pieces every year. For her latest book, best-selling author Linda Jones has created 30 imaginative, contemporary-looking designs that are both quick and easy to make. Most importantly, in these recession-hit times, she demonstrates how almost anything—from old buttons and broken necklaces, to pebbles picked up on a stroll along the beach, and even household staples such as washers, bolts, and plumbing chain—can be transformed into graphic, stylish pieces of jewelry that won't break the bank. Eye-catching and fashionable, with something to suit all ages and tastes: this is bling on a budget! Softcover with flaps, 128 pages, measures: 8-1/8" × 10-7/8".

Item #	Retail	
BK1037	\$19.95	






BK1037

## New Encyclopedia of Jewelry-Making Techniques: A Comprehensive Visual Guide to Traditional and Contemporary Techniques by Jinks McGrath

Experienced artists and novices alike will relish the beautiful jewelry creations brought to life through this detailed, illustrated piece. From acrylics to etching, enlaying, enameling, polishing, repoussé, & more, each project is clearly described and photographed. *The Encyclopedia of Jewelry-Making Techniques* is an all-encompassing guide for making beautiful jewelry at home. In a step-by-step approach, readers learn a plethora of techniques for creating intricate pieces of wearable art. The author provides simple instructions for all sorts of jewelry, & she shows readers an array of finished projects. Softcover, I 60 pages, measures: 8-3/4" x 8-3/4".

Item #	Retail	
BK1339	\$19.95	



BK 1339

## **Creative Crochet Jewelry**

by Esther Zadock

Crocheted jewelry is bringing new zing to traditional bling! Using common yarn, a selection of beads, baubles and crystals, and just a few simple techniques, crocheters of every skill level can quickly produce uncommonly appealing designs. Color photographs accompany the instructions so every step in the creative process is easy to follow. More than 30 projects include an assortment of necklaces, bangles & bracelets, elegant ornaments for evenings out, & much more. Softcover with flaps, 128 pages, measures:  $8-1/2" \times 8-1/2"$ .

Item #	Retail	
BK I 577	\$19.95	



Metal Clay Origami Jewelry

**BK1577** 

## Metal Clay Origami Jewelry: 25 Contemporary Projects

by Sara Jayne Cole


Combining the allure of metal clay jewelry with the three-dimensional dynamism of origami, the pieces in this guide from noted artist Sara Jayne Cole are riveting. Cole offers up the know-how to fold metal clay paper sheets using surprisingly easy techniques, & a gallery of inspirational work is sure to have crafters of all skill levels eager to start on the 25 contemporary projects. Softcover, 128 pages, measures:  $8-1/2" \times 10"$ .




Item #	Retail		
BK1578	\$19.95		

**New Product Update** February/March 2011


## **Books** (continued)



BK2931



BK3028



BK3029

## Chain Making Link-by-Link

by Ron "Hilloma" Hill

Have you ever wished you could make your own gold and silver chain and accessories for your own stringing and jewelry projects? Chain Making Link-by-Link may be the answer to your desires or your dilemma. This work is not a dream or a fantasy; it is a step-by-step stairway to learning the ancient art & techniques of wire wrap handmade chain making, one link at a time (this is not chainmail but genuine locking link-chain technology). There are 18 chain projects presented in detailed step-by-step format with over 260 graphic illustrations, photos and drawings.

- A comprehensive guide to everyday & advanced forming tools
- Numerous tips & techniques to assist in the learning process
- An appendix with conversion tables and support design aids
- A pre-calculated Chain Data Chart with 15 chain designs
- Crystal Insertions Into Chain, a design guide and tips
- The newest "Hilloma" design: the Links-Wrap for pendants
- An extensive glossary of chain making and related terms
- Heavy bond, single-sided printing provides 85 blank pages for design and tech notes. Softcover with spiral binding, 85 pages, measures: 8-1/2" x 11".

#### Retail Item # BK2931 \$29.95

## French Beaded Flowers: The Complete Guide

by Zoe L. Schneider

Discover traditional techniques for French beading through concise instructions, charts and spreadsheets. This complete resource will guide you through the basics of the craft - materials and supplies, basic floral design, color, bead selection and fundamental techniques. Additional information will explain how to best use these designs in a variety of ways, including traditional floral arrangements, jewelry, party favors, embellishments and décor. Never before has there been such a complete French beading reference in the marketplace that provides information on history, aesthetic, technique, design, supplies, conservation and care. Hardcover, 256 pages, measures: 6-3/4" x 7-7/8".

Item #	Retail		
BK3028	\$29.95		

## The Ultimate Jeweler's Guide: The Illustrated Reference of Techniques, Tools & Materials by Joanna Gollberg

The most complete, highly illustrated, and user-friendly reference to making handmade jewelry. Every practicing studio jeweler & aspiring hobbyist will want this! Straightforward and practical, & richly illustrated with color photographs, illustrations, graphs, templates, and charts, it puts every aspect of the jeweler's art right at their fingertips. Esteemed jeweler and teacher Joanna Gollberg has created a hardworking guide to basic metallurgy, materials, toolmaking, and setting up an efficient, ergonomic, & safe studio. Step-by-step technical demonstrations cover everything from shaping & joining metal to surface treatments, mechanisms, stone settings, and beading. Gollberg also shares numerous tips and tricks to make processes simpler, faster, safer, & more economical. With its attractive package & comprehensive contents, Ultimate Jeweler's Guide will become an indispensable & enduring classic. Concealed spiral-bound hardcover, 144 pages, measures: 7-1/4" x 9".

BK3029 \$24.95	



## THE BEADSMITH GUARANTEE:

We will match any legitimate price from other vendors!

> Call and ask for Larry, Steven, Avi or Ronnie

New Product Update February/March 2011

## Micro-Macrame Jewelry, 2nd Edition

by Joan R. Babcock

Learn the essential knots and techniques of Micro-Macrame and Cavandoli knotted jewelry with this informative guide. Novice and expert beaders will benefit from the step-by-step instructions and useful tips. Illustrated in black and white with over 130 detailed illustrations, there are 10 great jewelry projects for earrings, bracelets, pins and necklaces. Softcover, 80 pages, measures:  $8" \times 10"$ .

Item #	Retail	
BK2113A	\$21.95	

#### Making Jewelry from Polymer Clay

by Sophie Arzalier

Polymer clay is a versatile and easy-to-work-with medium, as this book shows. The thirty jewelry projects in it cover a wide range of styles, from simple, beachy necklaces to ornate baroque pendants to modern rings and bracelets. Detailed instructions are given for techniques such as making canes, using molds and stamps, layering, and blending colors. The projects then combine these techniques into finished pieces in a variety of styles. Softcover, 144 pages, measures: 8-1/2" x 11".

Item #	Retail	
BK2575	\$22.95	

## Weave, Wrap, Coil: Creating Artisan Wire Jewelry

by Jodi Bombardier

Looking for new ways to manipulate wire jewelry? Weave, Wrap, Coil showcases a variety of techniques, including weaving, coiling, wrapping, texturing, and forging, and offers new ideas for creating truly amazing combinations with both silver and copper wire.

Inside you'll discover:

- Basic techniques as well as beginning cold metalwork tips
- 25 contemporary and dazzling projects, from bracelets and necklaces to pendants, cuffs, and rings
- Detailed step-by-step photography and illustrations

Designer Jodi Bombardier emphasizes wire weaving as a signature technique, & encourages you to use different materials, such as beads & stones to showcase the gorgeous details of your wire pieces. Perfect for new & experienced wireworkers alike with projects grouped by level of difficulty. Softcover, 128 pages, measures: 8-1/2" x 9"

Item #	Retail	
BK2576	\$22.95	


#### More Wirewrapping: The Basics and Beyond

by Jim McIntosh


In this sequel to *Wire Wrapping* you'll find 14 new wirewrap projects that are perfect for everyone from a novice crafter to a professional jewelry designer. There are over 450 pictures that illustrate each step of the jewelry making process. Softcover, 114 pages, measures: 8" × 10".

Item #	Retail		
BK2578	\$20.99		


## **Books** (continued)




BK2113A



**BK2575** 




BK2576



New Product Update February/March 2011

## **Books** (continued)




BK1579



**BK1620** 



**BK174**2



#### Beading 200 Q&A:

Questions Answered on Everything from Basic Stitches to Finishing Touches

by Dorothy Wood and Ashley Wood

Using the handy easy-reference Q&A format, this comprehensive guide for both beginning hobbyists and experienced jewelry makers opens with a detailed section that describes the many different kinds of beads available to craftspersons. They include glass and lampwork beads, as well as beads made of crystal, natural or cultured pearls, ceramics, metal, wood, seeds, and semi-precious stones. The book's second section deals with findings. A third section focuses on threads and wires for beaded necklace and bracelets, and a fourth section describes the array of essential beading tools, which include special needles, pliers, cutters, beading boards, & more. The book's remaining sections instruct in stringing and knotting, bead weaving, bead looming, advanced wirework techniques, and creative ways to use beads. The book's 200 questions and answers are complemented with approximately 100 color illustrations. Hardcover with hidden spiral binding, 224 pages, measures: 5-3/4" × 7-5/8".

Item #	Retail
BK1579	\$18.99

## Create Colorful Aluminum Jewelry:

Upcycle cans into vibrant necklaces, rings, earrings, pins, and bracelets

by Helen Harle

Create stylish, lightweight metal jewelry from everyday cans with *Create Colorful Aluminum Jewelry*. Author Helen Harle offers jewelry makers and crafters a creative way to work with metal using simple scrapbook punches to create a whole garden of flowers. Includes 20 fun projects, beginning with easy links and progressing to more challenging pieces. Softcover, 56 pages, measures: 8" × 8-7/8".

Item #	Retail
BK1620	\$14.95

## Soldering Made Simple:

Easy techniques for the kitchen-table jeweler

by Joe Silvera

Soldering Made Simple is a class by a master craftsman! Joe Silvera makes the basic of soldering accessible to a wide audience. He coaches through each step & takes the mystery out of soldering, so that amateur jewelry makers feel empowered and confident – even those who have never held a butane torch. Ten charming finished projects with clear instructions make this the next-best thing to being in one of Joe's sold-out classes! Softcover, 112 pages, measures:  $8-1/4" \times 10-3/4"$ .

Item #	Retail
BK 1742	\$21.95

#### The Big Book of Beading Patterns

From the publisher of Bead&Button magazine

For peyote stitch, square stitch, brick stitch, and loomwork designs, the best of *Bead&Button*'s patterns are showcased in this exciting compilation. Featuring peyote stitch, brick stitch, square stitch, & loomwork patterns, the sheer variety of these projects will satisfy the creative craving of beaders. Readers will enjoy a variety of themes, such as animals, people, flowers, fantasy, holidays, and more, and will be excited to make appealing, handmade gifts for friends or family. *Bead&Button*'s patterns are known for their quality, because they're editor-tested for reliability. Thousands of beaders count on them to make the projects they love. Softcover, 144 pages, measures: 8-1/4" × 10-3/4".

Item #	Retail
BK 1743	\$21.95

## Jewelry Design Challenge: 10 Materials • 30 Artists • 30 Spectacular Projects

by Linda Kopp

Challenges are one of the hottest crafting trends, so we put a who's who of modern jewelry artists to the test. Chosen for their different aesthetic visions, 30 designers received a box containing nine jewelry supplies with the request that they create a piece using only those items, plus one "wild card" material of their choice. These are their show stopping designs, complete with how-to steps for making them. Softcover, 128 pages, measures: 8-1/2"  $\times$  10".

DV2422 ¢21	
	1.95

# Jewelry Design Challenge TO MATERIALS ARTISTS SPECTACULAR PROJECTS Linda Kopp

**Books** (continued)

BK2633

## **Tapestry Bead Crochet: Projects & Techniques**

by Ann Benson

Popular author Ann Benson brings a fresh look to classic romance, and crafters of all levels will fall in love with these 18 beautiful and stylish purses, carrying cases, and even a hat. Benson offers instructions on basic stitches and techniques-plus, the bonus DVD shows many of the methods in action, making this package especially helpful to beginners. Gorgeous photography throughout highlights the luxurious look of these vintage creations and provides a wealth of inspiration. Softcover with CD, 128 pages, measures  $8-1/2" \times 10"$ .

Item #	Retail		
BK2634	\$22.95		




## Creating Glamorous Jewelry with Swarovski Elements: Classic Hollywood Designs with Crystal Beads and Stones

by Jean Campbell

Creating Glamorous Jewelry with Swarovski Elements presents a collection of modern reproductions of classic Hollywood glitz, worn by the dazzling starlets of the big screen, including Marlene Dietrich, Katherine Hepburn, and Marilyn Monroe. All 20 sparkling jewelry pieces are made with the internationally popular Swarovski products, including the newest items in their line of crystal beads and stones. Detailed instructions and illustrations take you step-by-step through the creation of each piece. Whether dressed up or dressed down, these statement pieces will be fun to wear and become stunning, heirloom-quality additions to your jewelry collection. Softcover, 136 pages, measures 8.5" x 11".

Item #	Retail	
BK2708	\$24.99	



**BK2708** 

## Julia Pretl's Big Book of Beadwork: 32 Projects for Adventurous Beaders by Julia S. Pretl

PDFs of graphs. Softcover, 320 pages, measures 9" x 9".


This volume brings together some of the best of Julia Pretl's bead collections. In this compilation of the author's previous three books, *Beaded Collars*, *Bead Knitted Bags*, and *Little Bead Boxes*, readers learn the author's original methods for beading miniature vessels, knit purses, & classic neck pieces. Pretl, an innovator of form & technique, offers instruction for creating four-, five-, and six-sided rectangular, square, and stacked miniature boxes; vintage-style bead-knitted handbags; and intricate neckpieces, inspired by the dramatic jewelry worn by the ancient Egyptians. Each of the projects contains a materials list & instructions presented both in written and charted form. With detailed instruction and sequenced illustrations, the author provides clear, step-by-step guidance. The enclosed DVD offers a series of video tutorials in bead knitting, with all the techniques needed for the projects included (for both left- and right-handed knitters!), and full-size printable

ltem #	Retail			
BK2709	\$24.99			



New Product Update February/March 2011

## **Books** (continued)



BK257

#### The Jewelry Architect: Techniques and Projects for Mixed-Media Jewelry by Kate McKinnon

Beautiful color photographs and clearly written instructions give jewelry artists the building blocks to combine wirework, metal clay, beadwork, and traditional metalsmithing to create one-of-a-kind art pieces to wear. Innovative artist Kate McKinnon takes you on a creative journey of techniques and projects as she uses a variety of materials and tools to create art gallery-quality bracelets, necklaces, and rings. Learn how to merge techniques to form sixteen uniquely designed projects and how to manufacture a variety of components such as clasps, hooks, earring findings, and ring bases that can be used in any number of jewelry designs. Plus, an instructional DVD demystifies key techniques and offers extra design inspiration. Softcover with DVD, 144 pages, measures 8-1/2" x 9".

Item #	Retail
BK2577	\$26.95

# Chain and Bead Jewelry Geometric Connections A NEW ARGLE ON CREATING DIMENSIONAL LARRINGS, BRACELETS, AND NECLACES Scott David Flumber A NEW ARGLE ON CREATING DIMENSIONAL LARRINGS, BRACELETS, AND NECLACES

**BK2588** 

# Chain and Bead Jewelry Geometric Connections: A New Angle on Creating Dimensional Earrings, Bracelets, and Necklaces by Scott David Plumlee

In Chain and Bead Jewelry Geometric Connections, wirework jewelry designer Scott David Plumlee shares his techniques for creating an amazing array of original designs using copper, silver, brass, and gold jump rings, all inspired by geometric shapes.

By adapting and building on the traditional Byzantine chain configuration, Scott creates unique collections of earrings, bracelets and necklaces, from three-sided Tripoli to the four-sided Quatrefoil to the five-sided Pentagon, plus innovative Organic designs, including fish, five- and six- pointed snowflakes, and a butterfly.

The thorough Chain and Bead Basics chapter, which guides readers through all the essential tools & techniques, makes it easy for beginners to re-create these stunning pieces. Softcover, 160 pages, measures  $8-5/8" \times 11"$ .

Item #	Retail	
BK2588	\$22.95	




BK2710

# **The Complete Photo Guide to Jewelry Making** by Tammy Powley

This book is a comprehensive how-to book about all aspects of jewelry making. It serves as a reference and technique guide for all the common methods and styles of jewelry: beaded jewelry, wire, crystals and gems, polymer clay, PMC. The organization provides easy access to information with step-by-step directions and 600 full-color photos for clear understanding. Easy projects allow the reader to try the techniques in each section. Galleries of jewelry by a various artists offer the reader examples and inspiration to pursue the hobby for themselves. Softcover, 304 pages, measures 8-1/4" × 10-7/8".

Item #	Retail		
BK2710	\$24.99		



BK2711

# **Chained: Create Gorgeous Chain Mail Jewelry One Ring at a Time** by Rebeca Mojica

To complete the 30+ projects, you will be introduced to four primary weaves--Japanese, Byzantine, Helm and Flowers. Each of these weaves are used in projects throughout the book. The projects are rated for level of difficulty--one to four rings--and the beginner will easily be able to move from introductory to more advanced projects. Variations for each project provide additional inspiration, by showing, for example, what happens when you change one ring size. A highly inspiring gallery will show you how far the art of chainmaille can take you. Softcover, 144 pages, measures 8-1/4" x 10-7/8".

Item #	Retail
BK2711	\$24.99

## Albion Stitch, Book Two: Developing the new beadwork stitch

by Heather Kingsley-Heath

Albion Stitch Book Two has 20 new designs, plus a gallery to inspire you. Discover how easy it is to create beaded bezels with this simple stitch. Explore geometric and organic three dimensional forms. Learn how to create beaded flowers and leaves, colorful insects like butterflies and beetles; there's even a pattern for a three dimensional bird to flutter through your beadwork. Albion Stitch is easy to master and if you enjoyed book one (#BK2076), you'll love the new designs in book two. There are designs for jewelry and accessories, as well as vessels, geometric elements and organic forms which you can incorporate into your beading creations. Spiral bound softcover, 64 pages, measures 8-1/4" × 6".


Item #	Retail		
BK2712	\$24.95		

# **Contemporary Copper Jewelry with DVD: Step-by-Step Techniques and Projects** by Sharilyn Miller


Create contemporary copper jewelry that is beautifully designed and affordable with the bestselling author of *Bead on a Wire. Contemporary Copper Jewelry* features an extensive technique section and 22 projects from a collection of top jewelry artists, including Rachel Nelson-Smith, Dale "Cougar" Armstrong, Eugenia Chan, and Richard Salley. Copper jewelry offers jewelry makers an inexpensive yet stylish alternative to silver. Working with base metals and copper is popular because it's pretty, easy to work with, and accessible. Includes: step-by-step photography for all projects and techniques; tips for mixing metals with copper to create one-of-a-kind designs; and an extensive technique section that includes distressing copper, simple metalwork, cold joins, and creating unique wire components. Plus, an instructional DVD with Sharilyn covering all the basics of wireworking to offer a solid foundation to create the projects. Softcover, 250 pages, measures 8-1/2" x 10-1/4".

Item #	Retail	
BK2713	\$26.95	

## **Books** (continued)



BK2712



BK2713

## Wire Wrap II: Focus on Earrings DVD

A Hands-On-Art Workshop Presentation

Building on the skills found in the best selling *Wire Wrap Basics* DVD, Lesley Moussette of the Hands-On-Art Workshop presents *Wire Wrap II: Focus on Earrings*. Now that the basics are mastered it's time to move on to elements that make beaded wire work quicker, more sophisticated and imaginative: Using Chain, Shortcuts and tips, Decorative headpins and Decorative earring findings. Each section contains a repeatable practice session to help the student master these skills. The lesson culminates with making three earring designs that incorporate what has been learned.

Running time: 1 hr. 15 minutes.

ltem #	Retail		
DVD2504	\$25.00		

#### Patina Basics DVD


by Tim McCreight

Patina Basics, Tim McCreight's seventh full-length instructional video is an entertaining presentation that demystifies the materials and procedures used to create rich colors on metal. Reviewers have been impressed with the range of results that can be achieved with simple household chemicals. McCreight's relaxed presentation and common-sense approach opens the world of patinas to metalsmiths and jewelers at all levels of experience. The DVD includes seven downloadable pages with recipes and instructions, and a PDF file for an 18" x 24" poster.

Running Time: 70 minutes.

ltem #	Retail
DVD3004	\$30.00

## **DVDs**




DVD2504



New Product Update February/March 2011

## **DVDs** (continued)



**DVD2497** 

## Metalwork: Making Cold Connections with Rivets DVD

with Susan Lenart Kazmer

Combine found objects, metal shapes and frames, and other unique elements in one-of-a-kind designer pendants using one of the strongest cold connections in metalworking: Rivets. Step by step, you'll learn how to create jewelry connections that are both artistic and long-lasting. This video shows you how to make wire rivets, screw rivets, and tube rivets and features complete instructions for making two distinctive pendants.

Running time: 60 minutes

Item #	Retail		
DVD2497	\$24.99		

## **Beaded Viking Knit Bracelet DVD**

A Bead Fest Jewelry Tutorial featuring Denise Peck

Join Denise Peck, editor of Step by Step Wire Jewelry magazine as she demonstrates the ancient art of knitting wire without needles using a few simple tools to create a one-of-a-kind Beaded Viking Knit Bracelet. Finish this stunning piece with a handmade clasp.

Running Time: 30 minutes

Item #	Retail		
DVD2498	\$24.99		



**DVD2498** 

## Riveted Earrings DVD

A Bead Fest Jewelry Tutorial featuring Tracy Stanley

Cut and texture metal sheet, shape and wrap wire, then add rivets to your pieces. Teacher and jewelry artist Tracy Stanley will instruct you on the basics of metalsmithing and wirework, and how to use the tools and techniques that will help you make these unique Riveted Earrings.

Running Time: 60 minutes

Item #	Retail		
DVD2499	\$24.99		



**DVD2499** 

## Metalwork: Wire Fusing & Other Micro-Torch Techniques DVD

with Denise Peck

Join artist and best-selling author Denise Peck as she shares her wire fusing and related metalwork expertise in 8 watch-and-learn lessons, including 6 step-by-step projects.

Master wire-fusing basics with easy, step-by-step instructions to create fabulous, professional-quality jewelry & findings. Boost your skills with these expert techniques made simple to create rings, chains, earring wires, ball-end head pins, clasps, & more! PLUS Learn Denise's tricks to prepping fine silver wire & annealing hard or half-hard wire, as well as how to work-harden the wire and how to add artistic texture to completed pieces. Take your artistry to the next level—get started with these exciting techniques today!

Running Time: 45 minutes

Item #	Retail		
DVD3001	\$29.99		



DVD3001

**New Product Update** February/March 2011

## DoodleBeads with Leslie Rogalski: Learn 12 Basic Seed Bead Stitches DVD

Now you can master 12 essential seed bead stitches with the best, most visually comprehensive lessons in seed beading yet.

Join seed-bead expert, editor, and designer Leslie Rogalski for up-close, step-by-step tutorials. Watch how each stitch works with Leslie's signature thread-path diagrams—for each stitch, she draws exactly the path the thread travels.

Learn these stitches:

- Even-count peyote stitch Odd-count peyote stitch
- Tubular herringbone stitch • Flat herringbone stitch
  - Circular netting
- Tubular peyote stitch
- Flat brick stitch
- Flat square stitch
- · Circular peyote stitch
- Circular brick stitch
- Spiral rope

• Flat right-angle weave Running time: 60 minutes

DVD3002	\$29.99
Item #	Retail

#### DoodleBeads Volume 2 with Leslie Rogalski: Learn 10 More Basic Seed Bead Stitches DVD

Now you can master the rest of the essential seed-bead stitches with the second edition of the most visually comprehensive seed-bead lessons.

Join seed-bead expert, editor, and designer Leslie Rogalski for up-close, step-by-step tutorials. Watch how each stitch works with Leslie's signature thread-path diagrams—for each stitch, she draws exactly the path the thread travels.

You'll learn:

- Square Stitch: Increase & Decrease
- Two-drop herringbone stitch
- Two-drop peyote stitch
- Daisy Chain
- Peyote stitch decrease
- Fringes · Chevron stitch
- Netting
- - Picot trim

• St. Petersburg stitch Get started today with this must-have, easy-to-follow seed-bead resource you'll use again and again!

Running time: 40 minutes

ltem #	Retail	
DVD2999	\$29.99	

## Exploring Resin Jewelry-Making with Susan Lenart Kazmer DVD

with Susan Lenart Kazmer

Join artist and best-selling author Susan Lenart Kazmer in 5 watch-and-learn episodes as she shows you step by step how to create one-of-a-kind designs using resin, found objects, special momentos, and other cool mixed media. Master resin basics such as proper mixing, application, curing, drilling, safety tips, and finishing—all using a non-toxic resin. Enhance your skills with a variety of fun techniques to make charms, pendants, and more. Tell your story with jewelry—get started with these exciting techniques today!

Running time: 60 minutes

ltem #	Retail	
DVD3003	\$29.99	

## Beadwork: Herringbone Stitch - Basics and Beyond DVD

with Melinda Barta

Join artist and author Melinda Barta in 6 watch-and-learn lessons as she shows you step by step how to create jewelry with one of beaders' favorite seed-bead stitches: herringbone. Master flat, spiral, and tubular herringbone basics and learn how to step them up a notch with advanced variations and embellishments to add fun shaping, trim, and more!


Enhance your skills as you learn how to:

- Get started with a comprehensive tools and materials overview.
- Create pieces even faster with two-drop techniques for fast stitching.
- Have even more fun with seed-beads with 4 easy embellishments.
- Discover the formula for creating your own one-of-a-kind patterns... and more!


Running Time: 64 minutes

Item #	Retail		
DVD3005	\$29.99		


**DVDs** (continued)




**DVD3002** 



**DVD2999** 



DVD3003



DVD3005