# **LECTURE NOTES 10.5**

## **EM Standing Waves in Resonant Cavities**

- One can create a *resonant cavity* for *EM* waves by taking a waveguide (of arbitrary shape) and closing/capping off the two open ends of the waveguide.
- <u>Standing</u> EM waves exist in (excited) resonant cavity (= linear superposition of two <u>counter</u>-<u>propagating</u> traveling EM waves of same frequency).
- Analogous to standing acoustical/sound waves in an acoustical enclosure.
- Rectangular resonant cavity use Cartesian coordinates
- Cylindrical resonant cavity use cylindrical coordinates  $\succ$  to solve the *EM* wave eqn.
- Spherical resonant cavity use spherical coordinates

## **A.**) <u>Rectangular Resonant Cavity</u>: $(L \times W \times H = a \times b \times d)$ with <u>perfectly conducting walls</u>

(*i.e.* no dissipation/energy loss mechanisms present), with  $0 \le x \le a$ ,  $0 \le y \le b$ ,  $0 \le z \le d$ . *n.b.* Again, by convention: a > b > d.

Since we have <u>rectangular</u> symmetry, we use Cartesian coordinates - seek monochromatic *EM* plane wave type solutions of the general form:

| $\tilde{\vec{E}}(x, y, z, t) = \tilde{\vec{E}}_o(x, y, z)e^{-i\omega t}$ | Subject to the boundary conditions  |
|--|-------------------------------------|
|  | $E_{\parallel}=0$ and $B_{\perp}=0$ |
| $\vec{\tilde{B}}(x, y, z, t) = \vec{\tilde{B}}_o(x, y, z)e^{-i\omega t}$ | at all inner surfaces.              |

Maxwell's Equations (inside the rectangular resonant cavity – away from the walls):

(1) <u>Gauss' Law:</u>  $\overline{\nabla} \cdot \vec{E} = 0 \implies \overline{\nabla} \cdot \tilde{\vec{E}}_{o} = 0$ (2) <u>No Monopoles:</u>  $\overline{\nabla} \cdot \vec{B} = 0 \implies \overline{\nabla} \cdot \tilde{\vec{B}}_{o} = 0$ (3) <u>Faraday's Law:</u>  $\overline{\nabla} \times \vec{E} = -\frac{\partial \vec{B}}{\partial t} \implies \overline{\nabla} \times \tilde{\vec{E}}_{o} = i\omega \vec{B}_{o}$ (4) <u>Ampere's Law:</u>  $\overline{\nabla} \times \vec{B} = \frac{1}{c^{2}} \frac{\partial \vec{E}}{\partial t} \implies \overline{\nabla} \times \tilde{\vec{B}}_{o} = -i \frac{\omega}{c^{2}} \vec{E}_{o}$ Take the curl of (3): = 0 {Gauss' Law}  $\overline{\nabla} \times \left( \overline{\nabla} \times \tilde{\vec{E}}_{o} \right) = i\omega \overline{\nabla} \times \tilde{\vec{B}}_{o} = \overline{\nabla} \times \left( \overline{\nabla} \cdot \tilde{\vec{E}}_{o} \right) - \nabla^{2} \tilde{\vec{E}}_{o} = i\omega \left( \overline{\nabla} \times \tilde{\vec{B}}_{o} \right) = \left( \frac{\omega}{c} \right)^{2} \tilde{\vec{E}}$ {using (4) Ampere's Law}  $\sum \left| \nabla^{2} \vec{E}_{ox} = -\left( \frac{\omega}{c} \right)^{2} \tilde{E}_{ox} \right|$   $\sum \left| \nabla^{2} \vec{E}_{ox} = -\left( \frac{\omega}{c} \right)^{2} \tilde{E}_{ox} \right|$   $\sum \left| \nabla^{2} \vec{E}_{oz} = -\left( \frac{\omega}{c} \right)^{2} \tilde{E}_{oz} \right|$   $\sum \left| \nabla^{2} \vec{E}_{oz} = -\left( \frac{\omega}{c} \right)^{2} \tilde{E}_{oz} \right|$  For each component  $\{x, y, z\}$  of  $\tilde{\vec{E}}_o(x, y, z)$  we try *product solutions* and then use the *separation of variables technique*:

$$\frac{\tilde{E}_{o_i}(x, y, z) = X_i(x)Y_i(y)Z_i(z)}{\tilde{E}_{o_i}(x, y, z)} \text{ for } \nabla^2 \tilde{E}_{o_i}(x, y, z) = -\left(\frac{\omega}{c}\right)^2 \tilde{E}_{o_i} \text{ where subscript } \overline{i = x, y, z}.$$

$$\frac{Y_i(y)Z_i(z)\frac{\partial^2 X_i(x)}{\partial x^2} + X_i(x)Z_i(z)\frac{\partial^2 Y_i(y)}{\partial^2 y} + X_i(x)Y_i(y)\frac{\partial^2 Z_i(z)}{\partial^2 z} = -\left(\frac{\omega c}{c}\right)^2 X_i(x)Y_i(y)Z_i(z)$$
Divide both sides by  $\overline{X_i(x)Y_i(y)Z_i(z)}$ :
The wave equation becomes: 
$$\frac{1}{X_i(x)}\frac{\partial^2 X_i(x)}{\partial x^2} + \frac{1}{Y_i(y)}\frac{\partial^2 Y_i(y)}{\partial y^2} + \frac{1}{Z_i(z)}\frac{\partial^2 Z_i(z)}{\partial z^2} = -\left(\frac{\omega}{c}\right)^2$$

This equation <u>must</u> hold/be true for <u>arbitrary</u> (x, y, z) pts. interior to resonant cavity  $\begin{cases} 0 \le x \le a \\ 0 \le y \le b \\ 0 \le z \le d \end{cases}$ 

This can *only* be true if:

$$\frac{1}{X_{i}(x)} \frac{\partial^{2} X_{i}(x)}{\partial x^{2}} = -k_{x}^{2} = \text{constant} \Rightarrow \frac{\partial^{2} X_{i}(x)}{\partial x^{2}} + k_{x}^{2} X_{i}(x) = 0$$

$$\frac{1}{Y_{i}(y)} \frac{\partial^{2} Y_{i}(y)}{\partial y^{2}} = -k_{y}^{2} = \text{constant} \Rightarrow \frac{\partial^{2} Y_{i}(y)}{\partial y^{2}} + k_{y}^{2} Y_{i}(y) = 0$$

$$\frac{1}{Z_{i}(z)} \frac{\partial^{2} Z_{i}(z)}{\partial z^{2}} = -k_{z}^{2} = \text{constant} \Rightarrow \frac{\partial^{2} Z_{i}(z)}{\partial z^{2}} + k_{z}^{2} Z_{i}(z) = 0$$

$$\frac{\partial^{2} Z_{i}(z)}{\partial z^{2}} + k_{z}^{2} Z_{i}(z) = 0$$

$$\frac{with:}{k^{2} = k_{x}^{2} + k_{y}^{2} + k_{z}^{2} = \left(\frac{\omega}{c}\right)^{2} \ll \frac{characteristic equation}{c}$$

General solution(s) are of the form: (i = x, y, z):

$$\tilde{E}_{o_i}(x, y, z) = \left[A_i \cos(k_x x) + B_i \sin(k_x x)\right] \times \left[C_i \cos(k_y y) + D_i \sin(k_y y)\right] \times \left[E_i \cos(k_z z) + F_i \sin(k_z z)\right]$$

*n.b.* In <u>general</u>,  $k_x, k_y$  and  $k_z$  <u>should</u> each have subscript i = x, y, z, but we will shortly find out that  $k_{x_i} = \underline{same}$  for all  $i = x, y, z, k_{y_i} = \underline{same}$  for all i = x, y, z, and  $k_{z_i} = \underline{same}$  for all i = x, y, z.

Boundary Conditions:  $\overline{E_{\parallel} = 0}$  @ boundaries and  $\overline{B_{\perp} = 0}$  @ boundaries:

$$\begin{bmatrix} E_{ox} = 0 \text{ at } \begin{cases} y = 0, y = b \\ z = 0, z = d \end{cases} \Rightarrow \text{coefficients} \begin{bmatrix} \tilde{E}_x = 0 \\ \tilde{C}_x = 0 \end{bmatrix} \text{ and} \begin{bmatrix} k_y = n\pi/b, n = 1, 2, 3, \dots \\ k_z = \ell\pi/d, \ell = 1, 2, 3, \dots \end{bmatrix}$$
$$\begin{bmatrix} \tilde{A}_y = 0 \\ \tilde{E}_y = 0 \end{bmatrix} \text{ and} \begin{bmatrix} k_x = m\pi/b, m = 1, 2, 3, \dots \\ k_z = \ell\pi/d, \ell = 1, 2, 3, \dots \end{bmatrix}$$
$$\begin{bmatrix} \tilde{A}_z = 0 \\ \tilde{E}_y = 0 \end{bmatrix} \text{ and} \begin{bmatrix} k_x = m\pi/b, m = 1, 2, 3, \dots \\ k_z = \ell\pi/d, \ell = 1, 2, 3, \dots \end{bmatrix}$$
$$\begin{bmatrix} \tilde{A}_z = 0 \\ \tilde{C}_z = 0 \end{bmatrix} \text{ and} \begin{bmatrix} k_x = m\pi/a, m = 1, 2, 3, \dots \\ k_y = n\pi/d, n = 1, 2, 3, \dots \end{bmatrix}$$

*n.b.* m = 0, and/or n = 0 and/or  $\ell = 0$  are <u>not</u> allowed, otherwise  $\left| \tilde{E}_{o_i}(x, y, z) = 0 \right|$  (trivial solution).

Thus we have (absorbing constants/coefficients, & dropping *x*,*y*,*z* subscripts on coefficients):

$$\tilde{E}_{ox}(x, y, z) = \left[\tilde{A}\cos(k_{x}x) + \tilde{B}\sin(k_{x}x)\right]\sin(k_{y}y)\sin(k_{z}z) \\
\tilde{E}_{oy}(x, y, z) = \sin(k_{x}x)\left[\tilde{C}\cos(k_{y}y) + \tilde{D}\sin(k_{y}y)\right]\sin(k_{z}z) \\
\tilde{E}_{ox}(x, y, z) = \sin(k_{x}x)\sin(k_{y}y)\left[\tilde{E}\cos(k_{z}z) + \tilde{F}\sin(k_{z}z)\right]$$
But (1) Gauss' Law:  $\vec{\nabla \cdot \vec{E}} = 0 \implies \frac{\partial \tilde{E}_{ox}}{\partial x} + \frac{\partial \tilde{E}_{oy}}{\partial y} + \frac{\partial \tilde{E}_{oz}}{\partial z} = 0$   
Thus:

$$k_{x} \Big[ -\tilde{A}\sin(k_{x}x) + \tilde{B}\cos(k_{x}x) \Big] \sin(k_{y}y) \sin(k_{z}z)$$
  
+  $k_{y}\sin(k_{x}x) \Big[ -\tilde{C}\sin(k_{y}y) + \tilde{D}\cos(k_{y}y) \Big] \sin(k_{z}z)$   
+  $k_{z}\sin(k_{x}x)\sin(k_{y}y) \Big[ -\tilde{E}\sin(k_{z}z) + \tilde{F}\cos(k_{z}z) \Big] = 0$ 

This equation *must* be satisfied for any/all points inside rectangular cavity resonator. In particular, it has to be satisfied at (x, y, z) = (0, 0, 0).

We see that for the locus of points associated with (x = 0, y, z) and (x, y = 0, z) and (x, y, z = 0), we <u>must</u> have  $\tilde{B} = \tilde{D} = \tilde{F} = 0$  in the above equation.

Note also that for the locus of points associated with  $(x = m\pi/2k_x, y, z)$  and  $(x, y = n\pi/2k_y, z)$ and  $(x, y, z = \ell \pi/2k_z)$  where  $m, n, \ell = \underline{odd}$  integers (1, 3, 5, 7, etc. ...) we <u>must</u> have:  $\tilde{A}k_x + \tilde{C}k_y + \tilde{E}k_z = 0.$ 

Note further that this relation is *automatically* satisfied for  $m, n, \ell = even$  integers (2, 4, 6, 8, *etc.*...).

Thus:  

$$\begin{aligned}
\tilde{E}_{ox}(x, y, z) &= \tilde{A}\cos(k_{x}x)\sin(k_{y}y)\sin(k_{z}z) \\
\tilde{E}_{oy}(x, y, z) &= \tilde{C}\sin(k_{x}x)\cos(k_{y}y)\sin(k_{z}z) \\
\tilde{E}_{oz}(x, y, z) &= \tilde{E}\sin(k_{x}x)\sin(k_{y}y)\cos(k_{z}z)
\end{aligned}$$

$$\begin{cases}
k_{x} = \left(\frac{m\pi}{a}\right) \quad m = 1, 2, 3, 4, \dots \\
k_{y} = \left(\frac{n\pi}{b}\right) \quad n = 1, 2, 3, 4, \dots \\
k_{z} = \left(\frac{\ell\pi}{d}\right) \quad \ell = 1, 2, 3, 4, \dots
\end{aligned}$$

With:  $\tilde{E}_o(x, y, z) = \tilde{E}_{ox}\hat{x} + \tilde{E}_{oy}\hat{y} + \tilde{E}_{oz}\hat{z}$   $n.b.: m = n = \ell = 0$  simultaneously is <u>not</u> allowed!

Now use Faraday's Law to determine  $\vec{B}$ :

0

$$\begin{split} \vec{B} &= -\frac{i}{\omega} \Big( \vec{\nabla} \times \vec{E} \Big) \\ \vec{B}_{ox} &= -\frac{i}{\omega} \bigg( \frac{\partial \tilde{E}_{oz}}{\partial y} - \frac{\partial \tilde{E}_{oy}}{\partial z} \bigg) = -\frac{i}{\omega} \Big[ \tilde{E}k_{y} \sin(k_{x}x) \cos(k_{y}y) \cos(k_{z}z) - \tilde{C}k_{z} \sin(k_{x}x) \cos(k_{y}y) \cos(k_{z}z) \Big] \\ \vec{B}_{oy} &= -\frac{i}{\omega} \bigg( \frac{\partial \tilde{E}_{ox}}{\partial z} - \frac{\partial \tilde{E}_{oz}}{\partial x} \bigg) = -\frac{i}{\omega} \Big[ \tilde{A}k_{z} \cos(k_{x}x) \sin(k_{y}y) \cos(k_{z}z) - \tilde{E}k_{x} \cos(k_{x}x) \sin(k_{y}y) \cos(k_{z}z) \Big] \\ \vec{B}_{oz} &= -\frac{i}{\omega} \bigg( \frac{\partial \tilde{E}_{oy}}{\partial x} - \frac{\partial \tilde{E}_{ox}}{\partial y} \bigg) = -\frac{i}{\omega} \Big[ \tilde{C}k_{x} \cos(k_{x}x) \cos(k_{y}y) \sin(k_{z}z) - \tilde{A}k_{y} \cos(k_{x}x) \cos(k_{y}y) \sin(k_{z}z) \Big] \end{split}$$

r:  

$$\frac{\tilde{B}_{o}(x, y, z) = \tilde{B}_{ox}\hat{x} + \tilde{B}_{oy}\hat{y} + \tilde{B}_{oz}\hat{z}}{= -\frac{i}{\omega} \left\{ \left( \tilde{E}k_{y} - \tilde{C}k_{z} \right) \sin\left(k_{x}x\right) \cos\left(k_{y}y\right) \cos\left(k_{z}z\right) \hat{x} + \left( \tilde{A}k_{z} - \tilde{E}k_{x} \right) \cos\left(k_{x}x\right) \sin\left(k_{y}y\right) \cos\left(k_{z}z\right) \hat{y} + \left( \tilde{C}k_{x} - \tilde{A}k_{y} \right) \cos\left(k_{x}x\right) \cos\left(k_{y}y\right) \sin\left(k_{z}z\right) \hat{y}$$

This expression for  $\tilde{\tilde{B}}_o(x, y, z)$  (already) <u>automatically</u> satisfies boundary condition (2)  $B_{\perp} = 0$ :  $B_{ox} = 0$  at x = 0, x = a  $B_{oy} = 0$  at y = 0, y = b  $B_{oz} = 0$  at z = 0, z = dwith  $k_x \equiv \left(\frac{m\pi}{a}\right)$  with  $k_y \equiv \left(\frac{n\pi}{b}\right)$  with  $k_z \equiv \left(\frac{\ell\pi}{d}\right)$ m = 0, 1, 2, ... n = 0, 1, 2, ...  $\ell = 0, 1, 2, ...$ 

Does 
$$\vec{\nabla} \cdot \vec{\vec{B}}_o(x, y, z) = 0$$
 ???

$$\vec{\nabla} \cdot \tilde{\vec{B}}_{o}(x, y, z) = \frac{\partial \tilde{\vec{B}}_{ox}}{\partial x} + \frac{\partial \tilde{\vec{B}}_{oz}}{\partial y} + \frac{\partial \tilde{\vec{B}}_{oz}}{\partial z}$$

$$= -\frac{i}{\omega} \Big\{ k_{x} \Big( \tilde{E}k_{y} - \tilde{C}k_{z} \Big) \cos(k_{x}x) \cos(k_{y}y) \cos(k_{z}z) = -\frac{i}{\omega} \Big\{ k_{x} k_{y} \tilde{E} - k_{x} k_{z} \tilde{C} + k_{y} \Big( \tilde{A}k_{z} - \tilde{E}k_{x} \Big) \cos(k_{x}x) \cos(k_{y}y) \cos(k_{z}z) + k_{y} k_{z} \tilde{A} - k_{z} k_{y} \tilde{E} + k_{z} \Big( \tilde{C}k_{x} - \tilde{A}k_{y} \Big) \cos(k_{x}x) \cos(k_{y}y) \cos(k_{z}z) \Big\} + k_{x} k_{z} \tilde{C} - k_{z} k_{z} \tilde{A} \Big\}$$

$$\times \Big[ \cos(k_{x}x) \cos(k_{y}y) \cos(k_{z}z) \Big]$$

$$\therefore \vec{\nabla} \cdot \vec{\vec{B}}_o(x, y, z) = 0 \quad \text{YES!!!}$$

## For TE Modes:

$$\vec{E}_z = 0 \Rightarrow \text{coefficient } \vec{E} = 0$$
. Then  $\vec{A}k_x + \vec{C}k_y + \vec{E}k_z = 0$  tells us that:  $\vec{A}k_x + \vec{C}k_y = 0$  or:  $\vec{C} = -\vec{A}\left(\frac{k_x}{k_y}\right)$ 

Thus:

$$\begin{bmatrix} \tilde{E}_{ox}(x, y, z, t) = \tilde{A}\cos(k_{x}x)\sin(k_{y}y)\sin(k_{z}z)e^{-i\omega t} \\ \tilde{E}_{oy}(x, y, z, t) = -\tilde{A}\left(\frac{k_{x}}{k_{y}}\right)\sin(k_{x}x)\cos(k_{y}y)\sin(k_{z}z)e^{-i\omega t} \\ \tilde{E}_{oy}(x, y, z, t) = -\tilde{A}\left(\frac{k_{x}}{k_{y}}\right)\sin(k_{x}x)\cos(k_{y}y)\sin(k_{z}z)e^{-i\omega t} \\ \tilde{E}_{oz}(x, y, z, t) = 0 \\ \tilde{E}_{oz}(x, y, z, t) = 0 \\ \tilde{E}_{oz}(x, y, z, t) = 0 \\ \tilde{E}_{oz}(x, y, z, t) = -\frac{i}{\omega}\tilde{A}\left(\frac{k_{x}}{k_{y}}\right)k_{z}\sin(k_{x}x)\cos(k_{y}y)\cos(k_{z}z)e^{-i\omega t} \\ \tilde{E}_{oz}(x, y, z, t) = -\frac{i}{\omega}\tilde{A}\left(\frac{k_{x}}{k_{y}}\right)k_{z}\sin(k_{x}x)\cos(k_{y}y)\cos(k_{z}z)e^{-i\omega t} \\ \tilde{E}_{oz}(x, y, z, t) = -\frac{i}{\omega}\tilde{A}\left(\frac{k_{x}}{k_{y}}\right)k_{x}+k_{y}\left[\cos(k_{x}x)\cos(k_{y}y)\sin(k_{z}z)e^{-i\omega t}\right] \\ \tilde{E}_{oz}(x, y, z, t) = +\frac{i}{\omega}\tilde{A}\left[\left(\frac{k_{x}}{k_{y}}\right)k_{x}+k_{y}\right]\cos(k_{x}x)\cos(k_{y}y)\sin(k_{z}z)e^{-i\omega t} \\ \tilde{E}_{oz}(x, y, z, t) = -\frac{i}{\omega}\tilde{A}\left[\left(\frac{k_{x}}{k_{y}}\right)k_{x}+k_{y}\right]\cos(k_{y}x)\cos(k_{y}y)\sin(k_{z}z)e^{-i\omega t} \\ \tilde{E}_{oz}(x, y, z, t) = -\frac{i}{\omega}\tilde{A}\left[\left(\frac{k_{x}}{k_{y}}\right)k_{y}+k_{y}\right]\cos(k_{y}x)\cos(k_{y}y)\sin(k_{z}z)e^{-i\omega t} \\ \tilde{E}_{oz}(x, y, z, t) = -\frac{i}{\omega}\tilde{A}\left[\left(\frac{k_{x}}{k_{y}}\right)k_{y}+k_{y}\right]\cos(k_{y}x)\cos(k_{y}y)\sin(k_{z}z)e^{-i\omega t} \\ \tilde{E}_{oz}(x, y, z, t) = -\frac{i}{\omega}\tilde{A}\left[\left(\frac{k_{x}}{k_{y}}\right)k_{y}+k_{y}\right]} \\ \tilde{E}_{oz}(x, y, z, t) = -\frac{i}{\omega}\tilde{A}\left[\left(\frac{k_{x}}{k_{y}}\right)k_{y}+k_{y}\right]} \\ \tilde{E}_{oz}(x, y, z, t) = -\frac{i}{\omega}\tilde{A}\left[\left(\frac{k_{x}}{k_{y}}\right)k_{y}+$$

The angular cutoff frequency for  $m, n, \ell^{th}$  mode for TE modes in a rectangular cavity is:

$$\omega_{mn\ell} = c_{\sqrt{\left(\frac{m\pi}{a}\right)^2 + \left(\frac{n\pi}{b}\right)^2 + \left(\frac{\ell\pi}{d}\right)^2}} \text{ and: } \overline{v_g = \frac{\omega}{k} = c = v_{\phi}} \underline{no} \text{ dispersion}$$

Г

## For TM Modes:

$$\frac{\overline{B_{z}} = 0}{|\mathbf{b}_{z}|} \Rightarrow \overline{\left(\overline{C}k_{x} - \overline{A}k_{y}\right) = 0} \text{ or: } \overline{C} = +\overline{A}\left(\frac{k_{y}}{k_{x}}\right)$$
Thus:
$$\frac{\overline{B_{z}} = 0}{|\mathbf{b}_{z}|} \Rightarrow \overline{\left(\overline{C}k_{x} - \overline{A}k_{y}\right) = 0} \text{ or: } \overline{C} = +\overline{A}\left(\frac{k_{y}}{k_{x}}\right)$$
Thus:
$$\frac{\overline{B_{zz}}(x, y, z, t) = -\overline{A}(x, y, z, t) = -\overline{A}\left[\frac{k_{y}}{k_{x}}\right] \sin(k_{x}x)\cos(k_{y}y)\cos(k_{z}z)e^{-i\omega t}$$

$$\frac{\overline{B_{zz}}(x, y, z, t) = -\overline{A}\left[\frac{k_{y}}{k_{z}}\right] + \frac{k_{y}}{k_{z}}\left[\frac{k_{y}}{k_{z}}\right]\sin(k_{x}x)\sin(k_{y}y)\cos(k_{z}z)e^{-i\omega t}$$

$$\frac{\overline{B_{zz}}(x, y, z, t) = -\overline{A}\left[\frac{k_{y}}{k_{z}}\right] + \frac{k_{y}}{k_{z}}\left[\frac{k_{y}}{k_{z}}\right]\sin(k_{x}x)\sin(k_{y}y)\cos(k_{z}z)e^{-i\omega t}$$

$$\frac{\overline{B_{zz}}(x, y, z, t) = -\overline{A}\left[\frac{k_{y}}{k_{z}}\right] + \frac{k_{y}}{k_{z}}\left[\frac{k_{y}}{k_{z}}\right]\sin(k_{x}x)\sin(k_{y}y)\cos(k_{z}z)e^{-i\omega t}$$

$$\frac{\overline{B_{zz}}(x, y, z, t) = -\frac{i}{\omega}\left[\overline{A}k_{z} + \overline{A}\left[k_{x} + \left(\frac{k_{y}}{k_{x}}\right)k_{y}\right]\left(\frac{k_{y}}{k_{z}}\right]\right]\cos(k_{x}x)\sin(k_{y}y)\cos(k_{z}z)e^{-i\omega t}$$
For either TE or TM modes:
$$\frac{k^{2}}{k^{2}} = k_{x}^{2} + k_{y}^{2} + k_{z}^{2} = \left(\frac{\omega}{c}\right)^{2}$$
with:
$$\frac{k_{x} = \left(\frac{m\pi}{a}\right), m = 1, 2, ...}{k_{y} = \left(\frac{n\pi}{b}\right), n = 1, 2, ...}$$

$$\frac{k_{z} = \left(\frac{\ell\pi}{d}\right), \ell = 1, 2, ...}{k_{z} = \left(\frac{\ell\pi}{d}\right), \ell = 1, 2, ...}$$

The angular cutoff frequency for  $m, n, \ell^{\text{th}}$  mode is the same for TE/TM modes in a rectangular cavity:

$$\omega_{mn\ell} = c \sqrt{\left(\frac{m\pi}{a}\right)^2 + \left(\frac{n\pi}{b}\right)^2 + \left(\frac{\ell\pi}{d}\right)^2} \quad \text{and:} \quad v_g = \frac{\omega}{k} = c = v_\phi \quad \underline{no} \text{ dispersion.}$$

## **B.)** The Spherical Resonant Cavity:

The general problem of *EM* modes in a spherical cavity is mathematically considerably more involved (*e.g.* than for the rectangular cavity) due to the vectorial nature of the  $\vec{E}$  and  $\vec{B}$ -fields.  $\Rightarrow$  For simplicity's sake, it is conceptually easier to consider the <u>scalar</u> wave equation, with a

scalar field  $\psi(\vec{r},t)$  satisfying the <u>free-source</u> wave equation

$$\nabla^{2}\psi(\vec{r},t) - \frac{1}{c^{2}} \frac{\partial^{2}\psi(\vec{r},t)}{\partial t} = 0$$
$$\psi(\vec{r},t) = \int_{-\infty}^{\infty} \psi(\vec{r},\omega) e^{-i\omega t} d\omega$$

Bessel fcn of 1st

kind of order  $\ell + \frac{1}{2}$ 

Bessel fcn of 2nd

kind of order  $\ell + \frac{1}{2}$ 

with *each* Fourier component  $\psi(\vec{r}, \omega)$  satisfying the Helmholtz wave equation:

$$(\nabla^2 + k^2)\psi(\vec{r}, \omega) = 0$$
 with:  $k^2 = (\omega/c)^2$  *i.e.* **no** dispersion.

which can be Fourier-analyzed in the complex *time-domain* 

In spherical coordinates, the Laplacian operator is:

$$\nabla^{2}\psi(\vec{r},\omega) = \frac{1}{r}\frac{\partial^{2}}{\partial r^{2}}\left(r\psi(\vec{r},\omega)\right) + \frac{1}{r^{2}\sin\theta}\frac{\partial}{\partial\theta}\left(\sin\theta\frac{\partial\psi(\vec{r},\omega)}{\partial\theta}\right) + \frac{1}{r^{2}\sin^{2}\theta}\frac{\partial^{2}\psi(\vec{r},\omega)}{\partial\varphi^{2}}$$

To solve this *scalar* wave equation – we again try a *product solution* of the form:

It is customary to define so-called *spherical Bessel functions* and *spherical Hankel functions*:

$$j_{\ell}(x) \equiv \left(\frac{\pi}{2x}\right)^{\frac{1}{2}} J_{\ell+\frac{1}{2}}(x) \quad \text{where:} \quad x = kr$$
$$n_{\ell}(x) \equiv \left(\frac{\pi}{2x}\right)^{\frac{1}{2}} N_{\ell+\frac{1}{2}}(x)$$

Fall Semester, 2015 Lect. Notes 10.5

9.5 Prof. Steven Errede

and:  

$$\begin{aligned}
h_{\ell}^{(1,2)}(x) &= \left(\frac{\pi}{2x}\right)^{\frac{1}{2}} \left[ J_{\ell+\frac{1}{2}}(x) \pm iN_{\ell+\frac{1}{2}}(x) \right] = j_{\ell}(x) \pm i n_{\ell}(x) \\
\hline
\mathbf{n}_{\ell}(x) &= \left(-x\right)^{\ell} \left(\frac{1}{x} \frac{d}{dx}\right)^{\ell} \left(\frac{\sin(x)}{x}\right) \\
\hline
\mathbf{n}_{\ell}(x) &= -\left(-x\right)^{\ell} \left(\frac{1}{x} \frac{d}{dx}\right)^{\ell} \left(\frac{\cos(x)}{x}\right) \\
\hline
\mathbf{n}_{\ell}(x) &= -\left(-x\right)^{\ell} \left(\frac{1}{x} \frac{d}{dx}\right)^{\ell} \left(\frac{\cos(x)}{x}\right) \\
\hline
\mathbf{n}_{0}(x) &= -\frac{\cos(x)}{x} \\
\hline
\mathbf{n}_{0}(x) &= -\frac{\cos(x)}{x^{2}} \\
\hline
\mathbf{n}_{1}(x) &= -\frac{\cos(x)}{x^{2}} - \frac{\sin(x)}{x} \\
\hline
\mathbf{n}_{\ell}(x) &= -\frac{\cos(x)}{x^{2}} - \frac{\sin(x)}{x} \\
\hline
\mathbf{n}_{\ell}^{(2)}(x) &= \frac{e^{ix}}{-ix} \\
\hline
\mathbf{n}_{\ell}(x) &= -\frac{\cos(x)}{x^{2}} - \frac{\sin(x)}{x} \\
\hline
\mathbf{n}_{\ell}^{(2)}(x) &= -\frac{e^{ix}}{x} \left(1 - \frac{i}{x}\right) \\
\hline
\mathbf{n}_{\ell}^{(2)}(x) &= -\frac{e^{ix}}{x} \left(1 - \frac{i}{x}\right) \\
\hline
\mathbf{n}_{\ell}(x) &\approx -\frac{x^{\ell}}{(2\ell+1)!!} \left(1 - \frac{x^{2}}{2(1-2\ell)} + \ldots\right) \\
\end{aligned}$$
where:  $\underbrace{\left(2\ell+1\right)!! = \left(2\ell+1\right)\left(2\ell-1\right)\left(2\ell-3\right)...\times5\times3\times1\right)}{\mathbf{n}_{\ell}(x) \approx -\frac{1}{x}\cos\left(x - \frac{\ell\pi}{2}\right)} \\
\hline
\mathbf{n}_{\ell}(x) \approx -\frac{1}{x}\cos\left(x - \frac{\ell\pi}{2}\right) \\
\hline
\mathbf{n}_{\ell}(x) = -\frac{1}{x}\cos\left(x - \frac{\ell\pi}{2}\right) \\
\hline
\mathbf{n}_{\ell}(x) = -\frac{1}{x}\cos\left(x -$ 

The general solution to Helmholtz's equation in spherical coordinates can be written as:

$$\psi\left(\vec{r},t\right) = \sum_{\ell,m} \left[ \underbrace{A_{\ell m}^{(1)} h_{\ell}^{(1)}\left(kr\right)}_{\checkmark} + \underbrace{A_{\ell m}^{(2)} h_{\ell}^{(2)}\left(kr\right)}_{\checkmark} \right] Y_{\ell m}\left(\theta,\varphi\right)$$

Coefficients are determined by boundary conditions.

For the case of *EM* waves in a spherical resonant cavity we will (here) only consider TM modes, which for spherical geometry means that the *radial* component of  $\vec{B}$ ,  $B_r = 0$ . We further assume (for simplicity's sake) that the  $\vec{E}$  and  $\vec{B}$ -fields do *not* have any explicit  $\varphi$ -dependence.

$$Y_{\ell m}(\theta,\varphi) = \sqrt{\frac{2\ell + 1(\ell - m)!}{4\pi(\ell + m)!}} \underbrace{P_{\ell}^{m}(\cos\theta)}_{\kappa} e^{im\phi}$$

Will have some restrictions imposed on it If  $B_r = 0$  and  $\vec{B} \neq \underline{explicit}$  function of  $\varphi$ , then:  $\vec{\nabla} \cdot \vec{B} = 0 \Rightarrow B_{\varphi} \neq 0$  {necessarily} But:  $\vec{\nabla} \times \vec{E} = -\frac{\partial \vec{B}}{\partial t}$   $\underline{requires}$ :  $E_{\varphi} = 0$ 

 $\Rightarrow$  TM modes with <u>*no*</u> explicit  $\varphi$ -dependence involve <u>*only*</u>  $E_r$ ,  $E_{\theta}$  and  $B_{\varphi}$ 

Combining 
$$\vec{\nabla} \times \vec{E} = -\frac{\partial \vec{B}}{\partial t}$$
 and  $\vec{\nabla} \times \vec{B} = \frac{1}{c^2} \frac{\partial \vec{E}}{\partial t}$  with harmonic time dependence  $e^{-i\omega t}$  of solutions,  
We obtain:  $\left(\frac{\omega}{c}\right)^2 \vec{B} - \vec{\nabla} \times \vec{\nabla} \times \vec{B} = 0$ 

The  $\varphi$ -component of this equation is:

$$\begin{bmatrix} \left(\frac{\omega}{c}\right)^{2} \left(rB_{\varphi}\right) + \frac{\partial^{2}}{\partial r^{2}} \left(rB_{\varphi}\right) + \frac{1}{r^{2}} \frac{\partial}{\partial \theta} \left[\frac{1}{\sin \theta} \frac{\partial}{\partial \theta} \left(\sin \theta rB_{\varphi}\right)\right] = 0$$
  
But:  
$$\begin{bmatrix} \frac{\partial}{\partial \theta} \left[\frac{1}{\sin \theta} \frac{\partial}{\partial \theta} \left(\sin \theta rB_{\varphi}\right)\right] = \underbrace{\frac{1}{\sin \theta} \frac{\partial}{\partial \theta} \left(\sin \theta \frac{\partial \left(rB_{\varphi}\right)}{\partial \theta}\right) - \frac{rB_{\varphi}}{\sin^{2} \theta}}_{\sim \text{Legendré equation with } m = \pm 1}$$
$$\Rightarrow \text{ Try product solutions of the form:} B_{\varphi}(r, \theta) = \frac{u_{\ell}(r)}{r} P_{\ell}^{1}(\cos \theta)$$

Substituting this into the above equation gives a differential equation for  $u_{\ell}(r)$  of the form of:

Bessel's equation:  $\frac{d^2 u_{\ell}(r)}{dr^2} + \left[ \left( \frac{\omega}{c} \right)^2 - \frac{\ell(\ell+1)}{r^2} \right] u_{\ell}(r) = 0 \quad \text{with } \ell = 0, 1, 2, 3, \dots \text{ defining the}$ 

angular dependence of the TM modes.

Let us consider a resonant spherical cavity as two concentric, *perfectly conducting* spheres of inner radius *a* and outer radius *b*.

If 
$$B_{\varphi}(r,\theta) = \frac{u_{\ell}(r)}{r} P_{\ell}^{1}(\cos\theta)$$
, the radial and tangential electric fields (using Ampere's Law) are:  

$$\frac{E_{r}(r,\theta) = \frac{ic^{2}}{\omega r \sin\theta} \frac{\partial}{\partial \theta} (\sin\theta B_{\varphi}) = -\frac{ic^{2}}{\omega r} \ell (\ell+1) \frac{u_{\ell}(r)}{r} P_{\ell}(\cos\theta)}{E_{\theta}(r,\theta) = -\frac{ic^{2}}{\omega r} \frac{\partial}{\partial r} (rB_{\varphi}) = -\frac{ic^{2}}{\omega r} \frac{\partial u_{\ell}(r)}{\partial r} P_{\ell}^{1}(\cos\theta)}$$

But 
$$E_{\theta} = E_{\parallel}$$
 which must vanish at  $r = a$  and  $r = b \implies \frac{\partial u_{\ell}(r)}{\partial r}\Big|_{r=a} = \frac{\partial u_{\ell}(r)}{\partial r}\Big|_{r=b} = 0$ 

The solutions of the radial Bessel equation are spherical Bessel functions (or spherical Hankel functions).

The above radial boundary conditions on  $\frac{\partial u_{\ell}(r)}{\partial r}\Big|_{\substack{r=a\\r=b}} = 0$  lead to <u>transcendental</u> equations for

the characteristic frequencies,  $\omega_{\ell}$  {eeeEK}!!!

However {<u>don't</u> panic!}, if: (b-a) = h is such that  $h \ll a$  then:  $\frac{\ell(\ell+1)}{r^2} \approx \frac{\ell(\ell+1)}{a^2} = \text{constant}!!!$ 

And thus in *this* situation, the solutions of Bessel's equation:

$$\frac{d^2 u_{\ell}(r)}{dr^2} + \left[ \left( \frac{\omega}{c} \right)^2 - \frac{\ell(\ell+1)}{a^2} \right] u_{\ell}(r) = 0 \implies \frac{d^2 u_{\ell}(r)}{dr^2} + k^2 u_{\ell}(r) = 0 \text{ where: } k^2 = \left( \frac{\omega}{c} \right)^2 - \frac{\ell(\ell+1)}{a^2}$$

are simply 
$$\sin (kr)$$
 and  $\cos (kr) !!!$  *i.e.*  $u_{\ell}(r) = A\cos(kr) + B\sin(kr)$   
Then:  $\left| \frac{\partial u_{\ell}}{\partial r} \right|_{r=a} = -kA\sin(ka) + kB\cos(ka) = 0$  and  $\left| \frac{\partial u_{\ell}}{\partial r} \right|_{r=b} = -kA\sin(kb) + kB\cos(kb) = 0$   
For  $(b-a) = h \ll a$  an approximate solution is:  $u_{\ell}(r) \simeq A\cos[kr - ka]$ 

with:  $kh = k(b-a) = n\pi$ , n = 0, 1, 2, ...

Thus: 
$$k_{n\ell}^2 = \left(\frac{\omega}{c}\right)^2 - \frac{\ell(\ell+1)}{a^2} = \left(\frac{n\pi}{h}\right)^2$$
,  $n = 0, 1, 2, 3, \dots$  and  $\ell = 0, 1, 2, 3, \dots$ 

The corresponding angular cutoff frequency is:

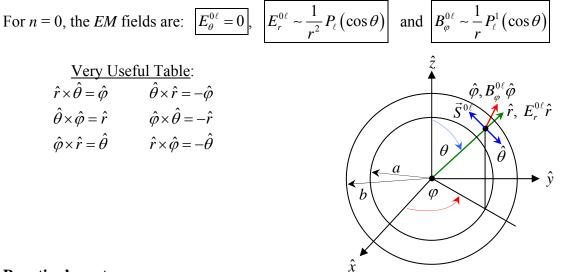
$$\omega_{n\ell} \simeq c \sqrt{k_n^2 + \frac{\ell(\ell+1)}{a^2}} \simeq c \sqrt{\left(\frac{n\pi}{h}\right)^2 + \frac{\ell(\ell+1)}{a^2}} \text{ for } \overline{h \ll a}, \ n = 0, 1, 2, 3, \dots \text{ and } \ell = 0, 1, 2, 3, \dots$$

Because  $h \ll a$ , we see that the modes with n = 1, 2, 3, ... turn out to have relatively high frequencies  $\left| \omega_{n\ell} \approx c \left( \frac{n\pi}{h} \right) \right|$  for  $n \ge 1$ . However, the n = 0 modes have relatively low frequencies:  $\left| \omega_{0\ell} \approx c \sqrt{\frac{\ell(\ell+1)}{a^2}} \approx \frac{c}{a} \sqrt{\ell(\ell+1)} \right|$  for  $h \ll a$ .

An <u>exact</u> solution (correct to first order in (h/a) expansion) for n = 0 is:  $\omega_{0\ell} = \frac{c}{(a + \frac{1}{2}h)} \sqrt{\ell(\ell+1)}$ 

These eigen-mode frequencies are known as *Schumann resonance frequencies*.  $\ell = 1, 2, 3, ...$ (W.O. Schumann – Z. Naturforsch. 72, 149, 250 (1952))

Prof. Steven Errede



### **Poynting's vector:**

$$\vec{S}_{0\ell} = \frac{1}{\mu_0} \left( \vec{E}_{0\ell} \times \vec{B}_{0\ell} \right) \sim \left( \hat{r} \times \hat{\phi} \right) \frac{1}{r^3} P_\ell \left( \cos \theta \right) P_\ell^1 \left( \cos \theta \right) \sim \frac{1}{r^3} P_\ell \left( \cos \theta \right) P_\ell^1 \left( \cos \theta \right) \left( -\hat{\theta} \right) \Leftarrow \begin{bmatrix} \text{Circumpolar} \\ N-S \text{ waves!} \end{bmatrix}$$

The Earth's surface and the Earth's ionosphere behave as a spherical resonant cavity (!!!) with the Earth's surface {approximately} as the inner spherical surface:  $a \approx r_E \equiv r_{\oplus} = 6378 \text{ km}$ =  $6.378 \times 10^6 \text{ m}$  (= Earth's mean equatorial radius), the height *h* (above the surface of the Earth) of the ionosphere is:  $h \approx 100 \text{ km} = 10^5 \text{ m} (\ll a) \rightarrow b = a + h \approx 6.478 \times 10^6 \text{ m}.$ 

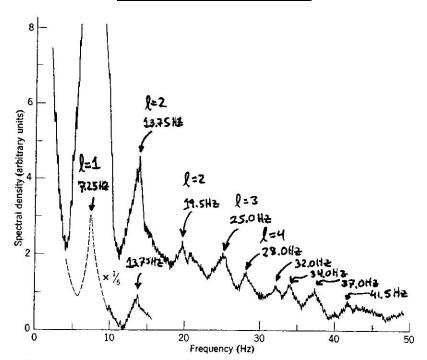
For the 
$$n = 0$$
 Schumann resonances: $\omega_{0\ell} = \frac{c}{(a + \frac{1}{2}h)} \sqrt{\ell(\ell+1)}$  for  $h \ll a$ . $\ell = 1:$  $\omega_{01} \approx \frac{c\sqrt{2}}{(a + \frac{1}{2}h)}$  $\Rightarrow$  $f_{01} = \frac{\omega_{01}}{2\pi} = 10.5 Hz$  $\ell = 2:$  $\omega_{02} \approx \frac{c\sqrt{6}}{(a + \frac{1}{2}h)}$  $\Rightarrow$  $f_{02} = \frac{\omega_{02}}{2\pi} = 18.3 Hz$  $\ell = 3:$  $\omega_{03} \approx \frac{c\sqrt{12}}{(a + \frac{1}{2}h)}$  $\Rightarrow$  $f_{03} = \frac{\omega_{03}}{2\pi} = 25.7 Hz$  $\ell = 4:$  $\omega_{04} \approx \frac{c\sqrt{20}}{(a + \frac{1}{2}h)}$  $\Rightarrow$  $f_{04} = \frac{\omega_{04}}{2\pi} = 33.2 Hz$  $\ell = 5:$  $\omega_{05} \approx \frac{c\sqrt{30}}{(a + \frac{1}{2}h)}$  $\Rightarrow$  $f_{05} = \frac{\omega_{05}}{2\pi} = 46.7 Hz$ 

The n = 0 Schumann resonances in the Earth-ionosphere cavity manifest themselves as peaks in the noise power spectrum in the VLF (Very Low Frequency) portion of the *EM* spectrum  $\rightarrow$ VLF *EM* standing waves in the spherical cavity of the Earth-ionosphere system!!! Schumann resonances in the Earth-ionosphere cavity are excited by the radial  $\vec{E}$ -field component of lightning discharges (the frequency component of *EM* waves produced by lightning at these Schumann resonance frequencies).

Lightning discharges (anywhere on Earth) contain a wide spectrum of frequencies of *EM* radiation – the frequency components  $f_{01}$ ,  $f_{02}$ ,  $f_{03}$ ,  $f_{04}$ , . . excite these resonant modes – the Earth literally "rings like a bell" at these frequencies!!! The n = 0 Schumann resonances are the lowest-lying normal modes of the Earth-ionosphere cavity.

Schumann resonances were first definitively observed in 1960. (M. Balser and C.A. Wagner, Nature **188**, 638 (1960)).

 $\Rightarrow$  Nikola Tesla <u>may</u> have observed them before 1900!!! (Before the ionosphere was known to even exist!!!) He also estimated the lowest modal frequency to be  $f_{01} \sim 6$  Hz!!!



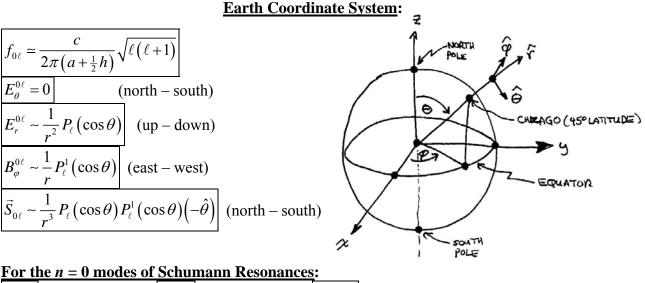
<u>*n* = 0 Schumann Resonances</u>:

Figure 8.9 Typical noise power spectrum at low frequencies (integrated over 30 s), observed at Lavangsdalen, Norway on June 19, 1965. The prominent Schumann resonances at 8, 14, 20, and 26 Hz, plus peaks at 32, 37, and 43 Hz as well as smaller structure are visible. [After A. Egeland and T. R. Larsen, *Phys. Norv.* 2, 85 (1967).]

The observed Schumann resonance frequencies are systematically lower than predicted,

(primarily) due to <u>damping effects</u>:  $\left|\omega^2 \approx \omega_0^2 \left[1 - \frac{1+i}{Q}\right]\right|$  where Q =Quality factor  $\equiv \frac{\omega_0}{\Gamma} = {}^{\circ}Q^{\circ}$ of resonance, and  $\Gamma$  = width at half maximum of power spectrum: The Earth's surface is also *not* perfectly conducting. Seawater conductivity  $\sigma_c \simeq 0.1$  Siemens!! Neither is the ionosphere!  $\rightarrow$  Ionosphere's conductivity  $\sigma_c \simeq 10^{-4} - 10^{-7}$  Siemens On July 9, 1962, a nuclear explosion (EMP) detonated at *high altitude* (400 km) over

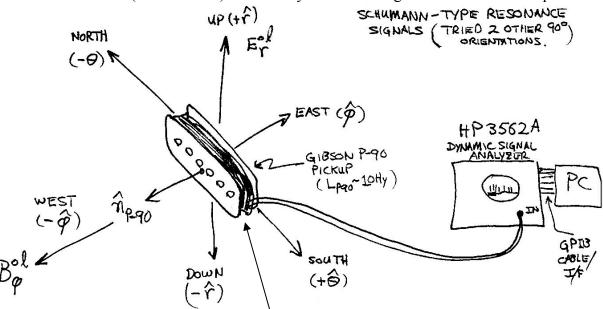
- Johnson Island in the Pacific {Test Shot: Starfish Prime, Operation Dominic I}.
  - Measurably affected the Earth's ionosphere and radiation belts on a world-wide scale!
  - Sudden <u>decrease</u> of  $\sim 3 5\%$  in Schumann frequencies increase in height of ionosphere!
  - Change in height of ionosphere:  $\Delta h = h' h \approx 2 \cdot (0.03 0.05) R_{\oplus} \approx 400 600 \text{ km}$  !!!
  - Height changes decayed away after ~ several hours.
  - Artificial radiation belts lasted several years!
- Note that # of lightning strikes, (*e.g.* in tropics) is *strongly* correlated to average temperature. •  $\Rightarrow$  Scientists have used Schumann resonances & monthly mean magnetic field strengths to monitor lightning rates and thus monitor monthly temperatures - they all correlate very well!!!
- Monitoring Schumann Resonances  $\rightarrow$  Global Thermometer  $\rightarrow$  useful for Global Warming studies!!



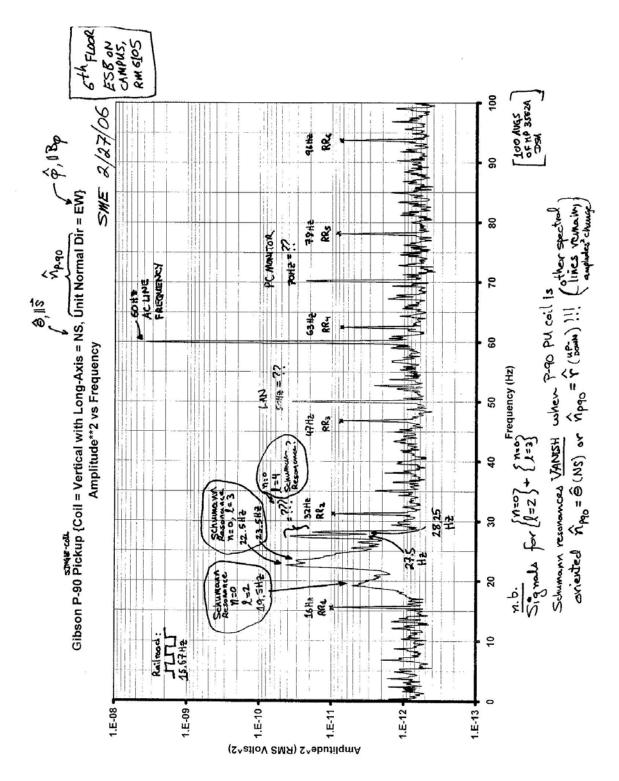
 $E \parallel \hat{r}$ (up - down) $\overline{B} \parallel \hat{\phi}$ (east – west)  $\hat{S} \parallel -\hat{\theta} \mid$  (north – south) We can observe Schumann resonances right here in town / @ UIUC!! Use *e.g.* Gibson P-90 single-coil electric guitar pickup ( $L_{P-90} \approx 10$  Henrys, ~10K turns #42AWG copper wire) for detector of Schumann waves and a spectrum analyzer (*e.g.* HP 3562A Dynamic Signal Analyzer) – read out the HP 3562A into PC via GPIB.

⇒ Orientation/alignment of Gibson P-90 electric guitar pickup is <u>important</u> – want axis of pickup aligned  $\||\vec{B}||\hat{\phi}|$  (*i.e.* oriented <u>east</u> – <u>west</u>) as shown in figure below. *n.b.* <u>only</u> this orientation yielded Schumann-type resonance signals {also tried 2 other 90° orientations {up-down} and {north-south} but observed <u>no</u> signal(s) for Schumann resonances for these.}

Electric guitar PU's are <u>verv</u> sensitive – *e.g.* they can easily detect car / bus traffic on street below from 6105 ESB ( $6^{th}$  Floor Lab) – can easily see car/bus signal from PU on a 'scope!!!



*n.b.* PU housed in  $4\pi$  closed, grounded aluminum sheet-metal box to suppress <u>electric</u> noise.



© Professor Steven Errede, Department of Physics, University of Illinois at Urbana-Champaign, Illinois 15 2005-2015. All Rights Reserved.