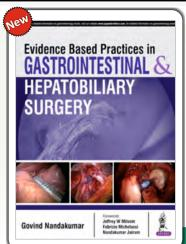


GASTROENTEROLOGY & HEPATOLOGY

CATALOGUE 2017-18



Evidence Based Practices in Gastrointestinal & Hepatobiliary Surgery Govind Nandakumar

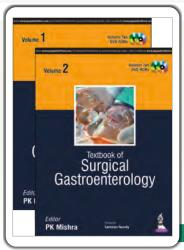
144 Contributors

Full Colour | Hardbound | 1/e, 2017 8.5" x 11" | 1026 pp | 9789351529392

₹ 9500

Key Features

- The book provides a practical, concise and evidence-based approach to the surgical care of the complex gastrointestinal and hepatobiliary patient.
- The practical approach of the book will make it a good adjunct to textbooks that address the pathophysiology and basic science of disease processes.
- Evidence-based approach and Landmark Trials gives the necessary background information to readers for constant review and updation of the ever changing literature.



Textbook of Surgical Gastroenterology PK Mishra

2 Volumes



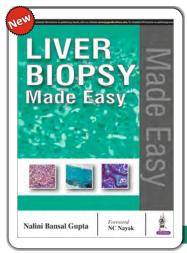
223 Contributors

Full Colour | Hardbound | 1/e, 2016 8.5" x 11" | 1448 pp | 9789351529989

₹ 6995

▶ Key Features

- A highly illustrated two volume resource for residents and practising surgeons.
- Covers a vast range of gastroenterological conditions and their surgical management from basics to advance.
- The penultimate section provides extensive information on liver transplantation, and the final section covers miscellaneous topics in gastroenterology.
- A Enhanced by 1 200 images, and includes two DVDs with guidance on seven surgical procedures.



Liver Biopsy Made Easy Nalini Bansal Gupta

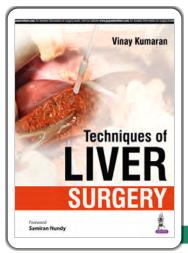
11 Contributors

Full Colour | Hardbound | 1/e, 2017 6.5" x 9.75" | 288 pp | 9789386150264

₹1395

▶ Key Features

- This book is meant as a ready reckoner and a desktop reference for postgraduate students of pathology.
- An attempt to assist the practising pathologists and students by providing a comprehensive source of information on the pathology of liver tissue.
- lack User-friendly, simple and hands-on guide for the reporting of liver biopsies.
- At the end of each chapter, "Liver Biopsy Sign Out" and "Points to Remember" are given.



Techniques of **Liver Surgery** Vinay Kumaran

7 Contributors

Full Colour | Hardbound | 1/e, 2016 8.5" x 11" | 162 pp | 9789385891564


₹ 2795

▶ Key Features

- Written by experienced surgeons to guide the aspiring surgeons through all the important aspects of liver surgery, its indications, techniques, etc.
- Patient selection is discussed along with techniques.
- Includes operative photographs and illustrations to clarify steps of surgery.
- Contains an elaborative description of the "W Technique", a safe and easy technique for performing the hepatic artery anastomosis in living donor liver transplantation.

Textbook of Pediatric Gastroenterology, Hepatology and Nutrition

Anupam Sibal & Sarath Gopalan



61 Contributors

Full Colour | Hardbound | 1/e, 2015 8.5" x 11" | 512 pp | 9789351527404

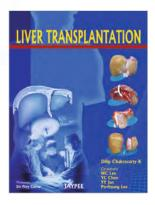


Key Features

- A comprehensive and up-to-date resource covering disorders of the liver and digestive system.
- Hepatology section describes improved treatment for Hepatitis B and C in relation to liver transplantation.
- New modalities in endoscopy such as endoscopic ultrasound and capsule endoscopy in gastrointestinal disorders are also covered in detail.
- ▲ Enhanced by over 100 images and illustrations.

Liver Transplantation

Dilip Chakravarty K



Full Colour | Hardbound | 1/e, 2010 8.75" x 11.25" | 492 pp | 9788184487701


₹ 6995

> Key Features

- The book discusses lucidly about the various surgical techniques (with colour pictures) and management of DDLT, LDLT, Pediatric, Split, Domino and ABO-incompatible liver transplantation, etc.
- Management of complications in the recipient on waiting list is an important aspect of this book.
- Focuses briefly on the recent advances in liver transplantation such as stem cell, hepatocyte and xenotransplantation.

Gastrointestinal Cancers (Endoscopic Imaging and Treatment)

Prateek Sharma & D Nageshwar Reddy





27 Contributors


Full Colour | Hardbound | 1/e, 2013 8.5" x 11" | 174pp | 9789350258934 ₹ 3500

Key Features

- All the contributing authors have provided an in-depth review of their topics with extremely useful clinical information.
- This should provide clinicians a better and informed knowledge about the various approaches for the endoscopic diagnosis and treatment of patients with premalignant and malignant diseases of the GI tract.
- This book will provide new insights to our understanding and treatment of patients with GI cancers.

Infections of the Gastrointestinal System

Chetana Vaishnavi




Full Colour | Hardbound | 1/e, 2013 8.5" × 11" | 646 pp | 9789350903520

₹ 3995

Key Features

- Unique presentation.
- Multidisciplinary book with experts in the respective field.
- Comprehensive, updated knowledge of GI infections for day to day reference.
- Beneficial to consultants, physicians, surgeons,microbiologists gastroenterologists, private practitioners and postgraduate students.

Recent Advances in Gastroenterology – 13 Chris Probert



With Colour Plates

Single Colour | Soft Cover | 1/e, 2015 6.25" x 9.5" | 139 pp | 9781909836242


₹ 995

Key Features

- Written by world renowned experts.
- Abreast with new developments in the field.
- Features topics like liver disease in pregnancy and genetic epidemiology of oesophageal cancer etc.
- Practical and clinically relevant content.
- Effective revision tool for gastroenterology portion of the MRCP (UK) and the SCE in Gastroenterology.
- Includes clinical images, tables and flow charts.

AllMS-MAMC-PGI Imaging Series Diagnostic Radiology Gastrointestinal and Hepatobiliary Imaging

Arun Kumar Gupta, et al.



Two Colour | Hardbound | 4/e, 2017 8.5" x 11" | 682 pp | 9789386261977

₹ 2195

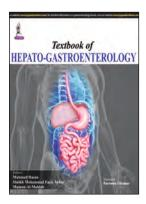
Key Features

- All the chapters have been thoroughly revised and updated to include the latest information.
- Nine new chapters have been added covering the clinical and radiological aspects of ischemic bowel disease, liver transplant, inflammatory pathology for biliary tree, malignant pathology of biliary tract, chronic pancreatitis and its variants, cystic pancreatic tumors and NETs, peritoneum and mesentery, postoperative abdomen and spleen.

l

Textbook of Hepato-Gastroenterology

Mahmud Hasan, et al.



80 Contributors

Full Colour | Hardbound | 1/e, 2015 8.5" x 11" | 508 pp | 9789351523789



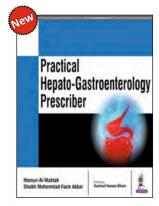
Key Features

- Epidemiology, etiology, clinical features, diagnosis, treatment, and prognosis of hepatobiliary and GI diseases discussed at length.
- Emphasis on basic aspects of liver and GI diseases as well as on evidenced-based clinical practice in hepatology and gastroenterology.
- Preventive aspects in liver, biliary, and GI diseases duly highlighted.
- Well-balanced text: neither too briefed nor too elaborated.
- Expected to benefit specialists, postgraduate students, and residents alike.
- Contributors from East and West ensure balanced focus on both Eastern and Western disease patterns.
- Suitable for ready referencing.

Practical

Hepato-Gastroenterology Prescriber

Mamun-Al-Mahtab & Sheikh Mohammad Fazle Akbar



13 Contributors


Single Colour | Soft Cover | 1/e, 2017 4.5" x 5.5" | 186 pp | 9789386150707 ₹ 495

Key Features

- ▲ A ready-reference on the subject.
- Based on current evidence, research, existing guidelines and recommendations.
- Provides up-to-date information on diagnosis and management.
- Useful for clinicians, general practitioners and postgraduate students.

Monogram Chronic Diarrhea

Ashis Kumar Saha & Anup Kumar Bhattacharya



18 Contributors

Full Colour | Soft Cover | 1/e, 2016 6.25" x 9.5" | 226 pp | 978938591977

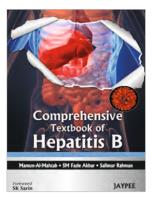


Key Features

- This monogram will enrich the clinical knowledge and expertise of medical students, primary care physicians and all the practicing doctors in understanding the various causes, diagnosis and management of chronic diarrhea.
- Includes pathogenesis, pathological and clinical correlation, clinical features, complication, investigations, laboratory diagnosis, and differential diagnosis, medical and surgical treatment of every condition of diarrhea.
- Includes references for further reading.

Comprehensive Textbook of Hepatitis B

Mamun-Al-Mahtab, et al.



Single Colour | Hardbound | 1/e, 2011 6.5" x 9.75" | 352 pp | 9789350250815


₹ 3295

Key Features

- The book represents a bold step for containment of HBV and control of consequences of HBV infection.
- All chapters of this book have been compiled to provide information about clinical aspects of the HBV as well as to update recent research regarding all aspects of HBV.
- Bedside information of HBV-infected patients has been provided along with the developments in the laboratory benches in different aspects of HBV

Snapshots in Gastroenterology

S Devaji Rao



Full Colour | Soft Cover | 1/e, 2016 4.75" x 6" | 1102 pp | 9789351528814


₹ 1200

Key Features

- A comprehensive and highly illustrated collection of common clinical scenarios in gastroenterology.
- Organ-based chapters include oesophagus, stomach and duodenum, small and large intestines, appendix, rectum and anal canal, liver, gallbladder and pancreas.
- Each chapter on common disorders is clearly formatted, beginning with an introduction to the disorder, classification, etiology, pathogenesis, diagnosis, complications and management.
- ▲ Enhanced by 542 full colour images and illustrations.

Hepatic & Biliary Diseases Anesthesiologists' Perspectives

Chandra Kant Pandey, et al.



With Colour Plates


Single Colour | Soft Cover | 1/e, 2012 6.25" x 9.5" | 346 pp| 9789350252512 ₹ 895

Key Features

- The book has been designed for professionals practicing anesthesia for hepatobiliary surgeries.
- Aim of the book is to provide up-to-date knowledge in this sub-specialty of practice of anesthesia.
- The text contains the discussion on the future prospects like liver support system.
- It should also be helpful for the medical professionals who are involved in the care of patients with liver diseases.

Recent Advances in Gastroenterology - 12

Chris Probert





Single Colour | Soft Cover | 1/e, 2014 6.25" x 9.5" | 164 pp | 9781907816765

₹ 995

Key Features

- Practical and clinically relevant content, enhanced by key points for Clinical Practice given at the end of each chapter.
- Chapters focus on important recent developments in the field of
- Written by expert authors and featuring topics such as IgG4 syndrome, ulcerative colitis and luminal imaging, etc.
- Effective exam revision tool for the gastroenterology portion of the MRCP (UK) and the SCE in Gastroenterology.

Practical Gastroenterology V Balakrishnan & G Rajesh





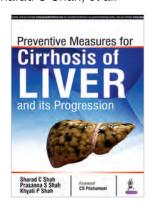
62 Contributors

Full Colour | Soft Cover | 2/e, 2016 6.25" x 9.5" | 476 pp | 9789352501908

Key Features

- Aready reference to gastroenterology for practitioners and doctors in training.
- Discusses the management of common clinical problems in gastroenterology and hepatology.
- Newer modalities such as nuclear medicine and positron emission tomography (PET) and gastrointestinal (GI) manometry as well as approach to common geriatric and pediatric problems in gastroenterology covered.
- Profusion of color illustration and photographs.

Preventive Measures for Cirrhosis of Liver and its Progression Sharad C Shah, et al.




Full Colour | Hardbound | 1/e, 2016 6.25" x 9.5" | 168 pp | 9789352501892

₹ 1395

Key Features

- This book covers the prevention of cirrhosis and its stages covering all aspects of cirrhosis.
- Includes figures and diagrams at appropriate places.
- References are included.
- Useful to the doctors and teaching staff who teach preventive services and lay people in general.
- A small hint is given as reversing the fibrosis, which will be the best boon for humanity

IAP Specialty Series on **Pediatric Gastroenterology Indian Academy of Pediatrics** Ashish Bavdekar, et al.



Full Colour | Soft Cover | 2/e, 2013 6.75" x 9.5" | 320 pp | 9789350903698 | ₹ 495

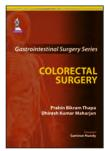
Gastrointestinal Medicine Rachel Shakespeare, et al.



Full Colour | Soft Cover | 1/e, 2017 6.25" x 9.5" | 384 pp | 9781909836273 | ₹1295


Gastrointestinal Surgery Series Colorectal Surgery

Prabin Bikram Thapa & Dhiresh Kumar Maharjan




Single Colour | Soft Cover | 1/e, 2014 6.25" x 9.5" | 116 pp | 9789351523475 | ₹ 325

A-Z Pocketbook of Gall **Bladder Cancer** VK Kapoor



Single Colour | Soft Cover | 1/e, 2010 5.5" x 8.5" | 148 pp | 9788184487640 | ₹ 295

Recent Advances in Pediatrics Pediatric Gastroenterology, Hepatology and Nutrition (Special Vol-23) Suraj Gupte



Single Colour | Soft Cover | 1/e. 2013 6.25" x 9.5" | 454 pp | 9789350904480 | ₹ 875

Operative Procedures in Surgical Gastroenterology SP Kaushik


2 Volume Set



Two Colour | Soft Cover | 1/e. 2009 4.5" x 7" | 686 pp | 9788184485691 | ₹ 875


Gastrointestinal Surgery Made Easy

S Devaji Rao



Full Colour | Soft Cover | 1/e, 2007 4.5" x 7" | 322 pp | 9788180618208 | ₹ 995

Advances in **Gastrointestinal Endoscopy** Manoop S Bhutani & Rakesh K Tandon

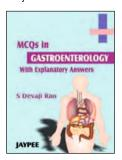


Full Colour | Hardbound | 1/e. 2001 7.5" x 9.75" | 696 pp | 9788171798100 | ₹ 4395

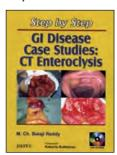
Gastroenterology & Hepatology

MCQs in Gastroenterology with Explanatory Answers

S Devaji Rao




Full Colour | Soft Cover | 1/e, 2005 5.5" x 8.5" | 278 pp | 9788180613913 | ₹ 325 Step by Step GI Disease Case Studies: CT Enteroclysis with CD-ROM S Devaji Rao



Full Colour | Soft Cover | 1/e, 2006 5.5" x 8.5" | 244 pp | 9788180618291 | ₹ 550 Pedicon Workshop Manuals - 2015 Gastroenterology

Anupam Sachdeva, et al.



Full Colour | Soft Cover | 1/e, 2015 6.25" x 9.5" | 98 pp | 9789351527497 | ₹ 295

Abdominal Imaging

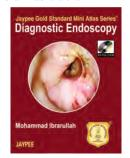
Abdominal

Imaging

Pocket Tutor

Rakesh Sinha


Jaypee Gold Standard Mini Atlas Series **Diagnostic Endoscopy** Mohammad Ibrarullah



Full Colour | Soft Cover | 1/e, 2011 5.5" x 8.5" | 312 pp | 9789350250662 | ₹ 695

Gynecological Endoscopic Surgery:

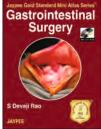
Current Concepts Shyam V Desai & Kurien Joseph



Single Colour | Hardbound | 1/e, 2002 7.5" x 9.75" | 192 pp | 9788171799374 | ₹ 695

Jaypee Gold Standard Mini Atlas Series **Gastrointestinal Surgery**





Full Colour | Soft Cover | 1/e, 2009 4.75" x 6" | 436 pp | 9788184484861 | ₹ 995

Percutaneous Endoscopy HT Gangal, et al.

Full Colour | Hardbound | 1/e, 2001 7.5" x 9.5" | 122 pp | 9788171797998 | ₹ 1425

Interstitial

Lung Disease


Full Colour | Soft Cover | 1/e, 2012 6.5" x 9" | 514 pp | 9789350252680 | ₹ 1425

Interstitial Lung Disease

Clinical Focus Series


Om P Sharma

Recent Advances in Pediatrics Gastroenterology, Hepatology and Nutrition (Special Volume 6) Surai Gupte



Single Colour | Soft Cover | 1/e, 2000 5.5" x 8.75" | 600 pp | 9788171797431 | ₹ 875

Gastrointestinal Surgery Step by Step Management




Full Colour | Hardbound | 1/e, 2005 8.5" x 11" | 216 pp | 9788180614293 | ₹ 1750

Jaypee Gold Standard Mini Atlas Series **Diagnostic Radiology** Hepatobiliary and Gastrointestinal Diseases Sheo Kumar & Archna Gupta

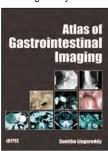
Full Colour | Soft Cover | 1/e, 2011

4.5" x 7" | 192 pp | 9781907816048 | ₹ 895



Two Colour | Soft Cover | 1/e, 2010 5.5" x 8.5" | 140 pp | 9789380704036 | ₹ 495

Atlas of **Gastrointestinal Imaging** Sunitha Lingareddy



Single Colour | Hardbound | 1/e, 2008 8.5" x 11" | 309 pp | 9788184481211 | ₹ 3995

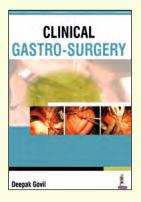
Euroasian Journal of Hepato-Gastroenterology

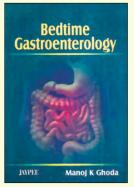
Hasan Ozkan & Sheikh Mohammad Fazle Akbar



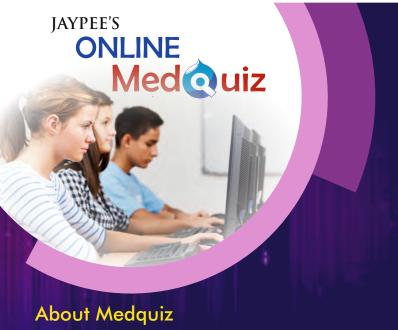
₹ 5000 (Indv) | 7000 (Inst)

Forthcoming Titles





Tentative Covers



An e-learning platform by Jaypee exclusively for health science students. It is an initiative for aspiring medicos to practice and evaluate their knowledge and skills under the guidance of subject experts. This continuous evaluation program helps novices to transform themselves into expert health science professionals.

There are two types of tests available on the portal, i.e. Grand Quiz and Demo Quiz. Grand Quiz opens occasionally for which cash prizes and certificates will be awarded to the winners whereas Demo quiz will remain open throughout the year for students to practice anytime once they get registered with us.

For more updates, please visit: http://medquiz.jaypeeapps.com

Free Online Access to Best Chapters

of Jaypee's Latest & Standard Medical Textbooks for Undergraduates and Postgraduates

To view chapters, please visit:

- First Prof Books @ http://firstyearbooks.jaypeeapps.com
- + Second Prof Books @ http://secondyearbooks.jaypeeapps.com
- + Third Prof Books @ http://prefinalyearbooks.jaypeeapps.com
- + Final Year Books @ http://finalyearbooks.jaypeeapps.com
- + Postgraduate Titles @ http://postgraduatebooks.jaypeeapps.com



Each Chapter Features:

- Important topics
- Quality content
- High resolution images
- Schematic diagrams
- Recent advances

- Case studies
- Self-assessment exercises
- References
- Contribution from subject experts
- Look and feel of the book

For Press: 8-Sep-2017



JAYPEE BROTHERS MEDICAL PUBLISHERS (P) LTD

Corporate Office:

4838/24, Ansari Road, Daryaganj, New Delhi - 110 002, INDIA Phone: +91-11-43574357; Fax: +91-11-43574314

e-mail: jaypee@jaypeebrothers.com

website: www.jaypeebrothers.com



Branches

Ahmedabad
 Belgaum
 Bengaluru
 Chandigarh
 Ph. +91-831-4203092
 Ph. +91-80-22285971
 Ph. +91-172-4017089

Chennai
 Ph. +91-44-28193265
 Coimbatore
 Ph. +91-422-2578800
 Ph. +91-422-4373208
 Delhi
 Ph. +91-11-23272703
 Guwahati
 Ph. +91-9854761747

• Kolkata Ph. +91-33-22651926 • Lucknow Ph. +91-7851893848 +91-7851893847 e-mail: ahmedabad@jaypeebrothers.com e-mail: belgaum@jaypeebrothers.com e-mail: bangalore@jaypeebrothers.com e-mail: jaypeechandigarhsspo@gmail.com

e-mail: chennai@jaypeebrothers.com e-mail: coimbatore@jaypeebrothers.com

e-mail: jaypee@jaypeebrothers.com e-mail: guwahati@jaypeebrothers.com e-mail: hyderabad@jaypeebrothers.com e-mail: indore@jaypeebrothers.com

e-mail: kochi@jaypeebrothers.com e-mail: kolkata@jaypeebrothers.com e-mail: lucknow@jaypeebrothers.com • Mangalore Ph. +91-824-3193999

Mumbai
 Nagpur
 Ph. +91-22-24124863
 Ph. +91-712-3245220
 Patna
 Ph. +91-612-2300222

Patna
 Ph. +91-612-2300222
 Pondicherry
 Ph. +91-913-4500021

Pune
 Ph. +91-20-26051088
 Trivandrum
 Ph. +91-989-5627141
 Ph. +0471-4017711

• Vijayawada Ph. +91-866-6654845 Overseas Offices

Overseas Offices
London P

London PPanama PKathmandu P

Ph. +44-2031708910 Ph. +1507-301-0499 Ph. +00977-9841528578

Kathmandu Ph. +009//-98415285/
 Dhaka Ph. +08801912003485

e-mail: mangalore@jaypeebrothers.com e-mail: mumbai@jaypeebrothers.com e-mail: nagpur@jaypeebrothers.com

e-mail: patna@jaypeebrothers.com e-mail: pondicherry@jaypeebrothers.com

e-mail: pune@jaypeebrothers.com e-mail: trivandrum@jaypeebrothers.com

e-mail: vijayawada@jaypeebrothers.com

e-mail: info@jpmedpub.com e-mail: cservice@jphmedical.com e-mail: kathmandu@jaypeebrothers.com

e-mail: dhaka@jaypeebrothers.com





