S<del>I</del>ET

OF


























R4.1





R4.3



















R122



















2000









R121















R129

















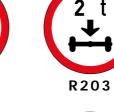
R123



R124











































R308-P

CD

R324-P

R337



R309-P

P

A V

R317-P

LOGO

R326



R310



R310-P

R318-P






R

R319

R

R328



R311-P

TOUR

R319-P



R312

R R

R320

R



R312-P

R320-P

R330-P



R313

R

R321

R

R331



R313-P

(A)

R321-P

R

R332

H



R314

R

R322

R

R333



R314-P

R322-P

R333-P





R315

点 R

R323

R

R334

**6**50



R315-P

志

R323-P

R

R335






CD

R

R324

R

R336



R

R309

R325

R

R338













Time

















Selective Restriction signs -





Action

(R)563





R401

R340











up to

**125** cc



and

Local

Access

Only

(R)132-600



For 5km

**De-Restriction signs - Typical examples** 

(R)133-600



15

MAX

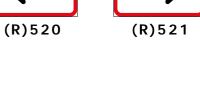




**F** 

(R)561





(R)564

**₽**0

(R)580

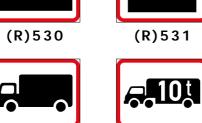


(R)565



9 4





(R)569

(R)600

**De-Restriction signs** 

**Selective Restriction signs -**

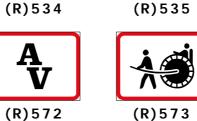
Text Message

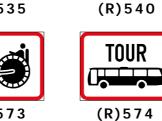
(R)568



16t













**Selective Restriction signs -**

**Symbol Message** 


(R)560

(R)401-600



Š

(R)562





**SIGNALS** 



(R)582







**S11** 

(R)600










(R)202-600



(R)304-600

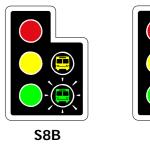




(R)402-600



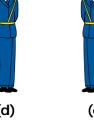
(R)403-600






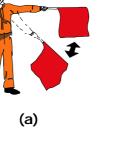




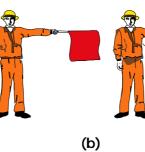




**S10R** 



**S10L** 





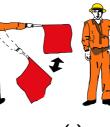


SS2

















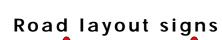





## **TRAFFIC**

SHET , OF

**WARNING SIGNS** 






































































































































W411

80km/h

IN11.1

For 12km

IN11.2











W405



W406



W407





















IN11.577



W402

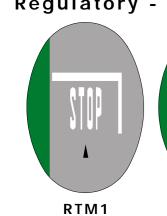






**INFORMATION SIGNS** 

**ROAD MARKINGS** Regulatory - Transverse Road Markings



RTM2





RTM3

**Exclusive parking bay symbols** 



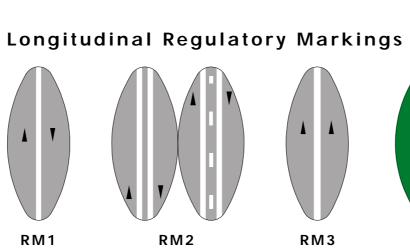
RTM4

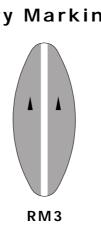
Taxi



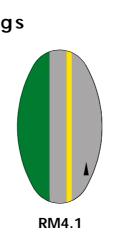
RM1

Rickshaw





Minibus



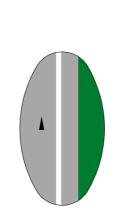
Defence

200 m

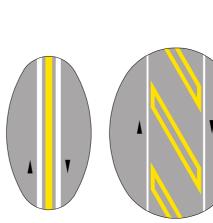
IN11.3

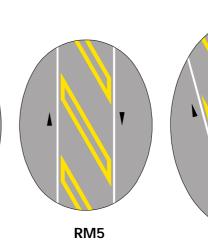
**Blind People** 

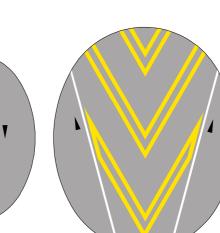
IN11.4



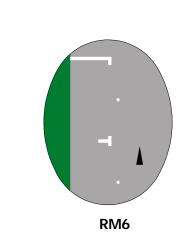
IN11.568




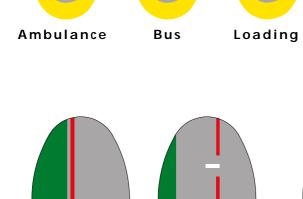


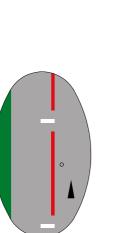


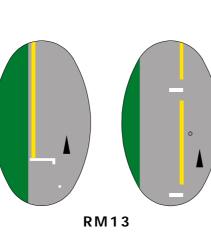
55 km/h



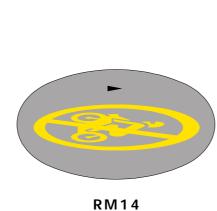






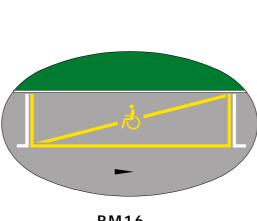


Fire

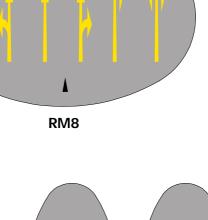


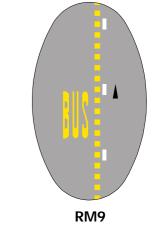
Diplomat



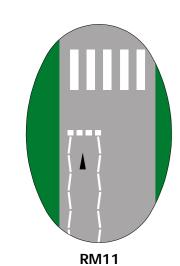


WM7

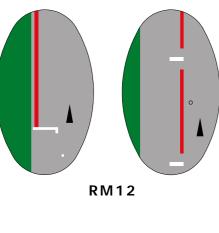


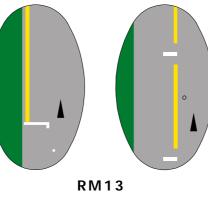


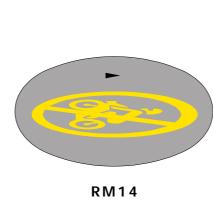




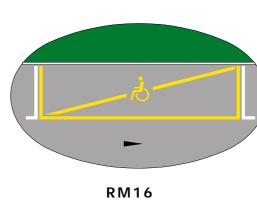
Warning markings



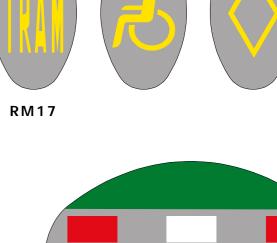


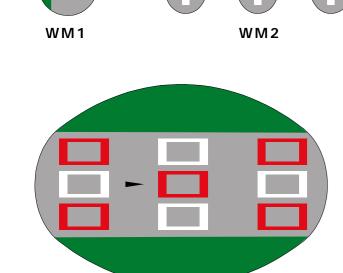


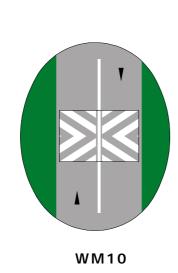




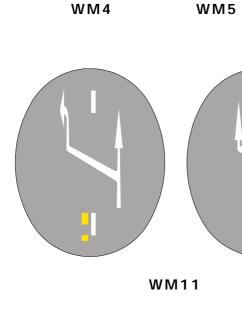


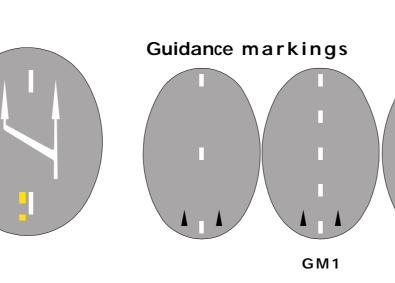




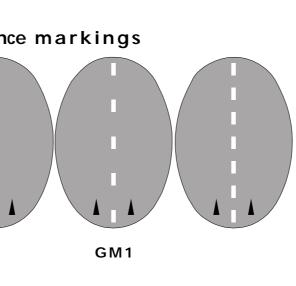


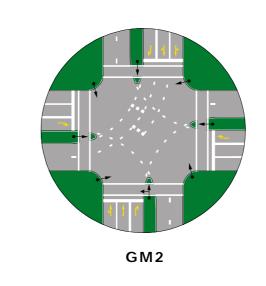
WM3

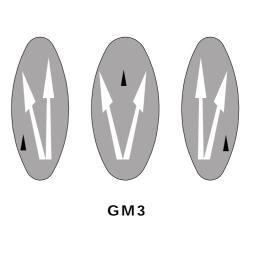


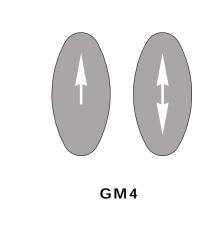


WM6

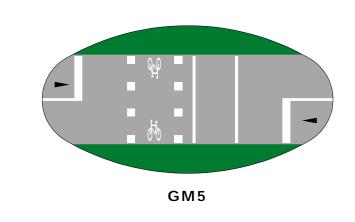










WM9.1




WM9.2











WM8



2000

**GUIDANCE SIGNS** 



**Location signs** 






















GL6





GL7



**Direction Sign Symbols** 



























GDS-15

























**Direction Signs** 





GDS-11



GDS-12





GDS-14







GDS-16









GDS-21



SHET -

**Route Markers** 













GD1/GD2







GD4



GD9



G D10

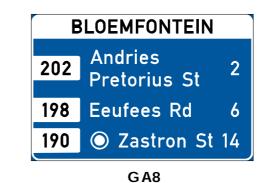














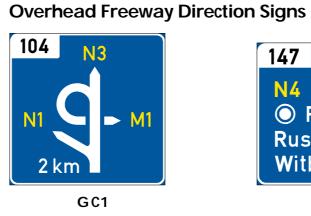





N3 (N1) Pretoria

GB3

















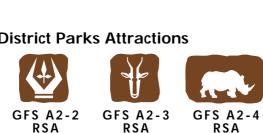


**Sports Attractions** 

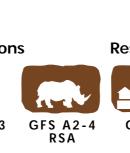


GFS A5-2

GFS C1-7



GFS A5-3





















**GFS A6-5** 





GFS A8-11 GFS A8-12





GFS A9-1

GFS B7-6

GFS D1-9 GFS D1-10 GFS D1-11 GFS D1-12 GFS D1-13 GFS D1-14



Accommodation

GFS A9-3

GFS C1-2







General

**Umzinto** 

**⋙** Kelso

GF1



GFS A7-4 GFS A7-5 GFS A7-6





GFS C1-9

GFS A8

**Cultural Attractions** 

**Coastal Attractions** 



GFS C1-10 GFS C1-11

GFS A8-2



**Adventure Attractions** 





GFS D1-3





GFS A8-7



GFS D1-6





GFS A8-9 GFS A8-10

**Farming Attractions** 









General Services

GFS D1-2

GFS D1-1



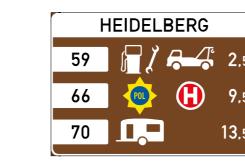


GF2

GFS C1-8



GF3



GFS D1-4



GFS D1-5



GFS D1-7 GFS D1-8

GFS D2-2 GFS D2-3 RSA RSA

**Off Road Tourism Information** 



GFS D2-4 RSA







Marie Louise

GDL1

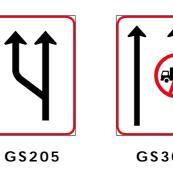


GDL2















GF12



**GF17** 




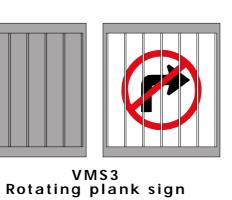


10( 60 km/h






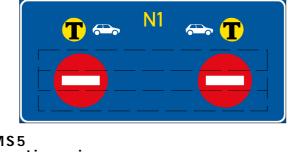





GP18+GP3

















SHET OF

TEMPORARY REGULATORY SIGNS













TR110























2000





























TR130

TR214













TR201









TR205



TR208





TR240

TR322-P

TR127





**Reservation signs** 











TR219







**TR228** 



TR204









TR321

2,1

m







(TR)532







Comprehensive signs























TR323



(TR)534











(TR)576



**Selective Restriction signs -**









De-Restriction signs -Typical examples

Selective Restriction signs - Symbol Message









(TR)571



(TR)572





(TR)574





(TR)577



(TR)578



(TR)581

Direction of movement signs





(TR)582



(TR)583


















Symbolic signs

TW301








TW304



TW305









TW309




TW310



TW311







TW321



TW218







TW302



TW303



TW346





TW349

TW306



TW307


















TW405

TGE2



TW407



TW409



TW410

TW347



TW411

TW350



TW412

TGS304+TIN11.2



TW413



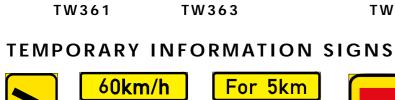
TW356

TW414





**TEMPORARY COMBINATION SIGNS** 



TIN11.1

1km

TIN11.3



TIN11.4



TIN4

//.=//

R306-P-523







TGD1

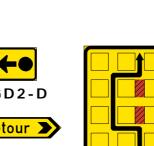




TGA4(V)



TGD4







TGS303

For 3 km

TW336+ TIN11.2



TGS106+ TIN11.3

150 m

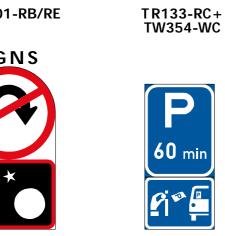
TW343+ TIN11.3

TW 415



TIN3







**₽** 10 t

R105-569



06:30-09:00

16:00-20:00

R109-502



R209-569



3 km



TR106-562




TR210-560



**S** 


TR216-562





<mark>06:30-20:0</mark>0

TR315-501







06:30-09:00

16:00-20:00

R208-502

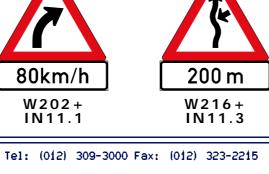


R213-512

























S<del>IE</del>T

**REGULATORY SIGNS** 

**Control signs** R1 Stop sign R1.1 Stop sign R1.2 Stop/Yield **R1.3** 3-Way stop sign R1.4 4-Way stop sign R1.5 Stop/Go sign

**R2** Yield sign

R2.1 Yield to pedestrians sign **R2.2** Yield at mini-circle sign R3 No entry sign R4.1, R4.2 & R4.3 One-way roadway signs

Pedestrian priority sign Yield to oncoming traffic sign Command signs

**R101** Minimum Speed sign R102 Vehicles exceeding mass only sign **R103** Keep left sign R104 Keep right sign **R105** Proceed left only sign R106 Proceed right only sign R107 Proceed straight only sign R108 Turn left sign **R109** Turn right sign

**R110** Pedestrians only sign R111 Pedal cycles only sign R112, R113, R114 & R115 Pedal cycles & pedestrians only sign **R116** Motor cycles only sign R117 Motor cars only sign R118 Taxis only sign R119 Minibuses only sign R120 Midibus only sign R121 Buses only sign
R122 Delivery vehicles only sign

**R123** Goods vehicles only sign

**R124** Goods vehicles over indicated GVM only sign **R125** Construction vehicles only sign R126 Vehicles conveying dangerous goods only sign
R127 Abnormal vehicles only sign **R128** Rickshaws only sign **R129** Tour buses only sign **R130** Agricultural vehicles only sign R131 Aňimal-drawn vehicles only sign **R132** Pay toll sign

**R133** Switch head lamps on sign **R134** Buses & minibuses only sign **R135** Buses & midibuses only sign **R136** Buses, midibuses & minibuses only sign **R137** Roundabout sign **R138** Trams only sign **R139** Buses & trams only sign R140 Buses, trams & minibuses only sign **Prohibition signs** R201 Speed limit sign

**R202** Mass limit sign R203 Axle massload limit sign **R204** Height limit sign R205 Length limit sign **R206** Excessive noise prohibited sign R207 Hitch-hiking prohibited sign
Unauthorized vehicles prohibited sign **R209** Left turn ahead prohibited sign **R210** Right turn ahead prohibited sign **R211** Left turn prohibited sign **R212** Right turn prohibited sign **R213** U-turn prohibited sign **R214** Overtaking prohibited sign

**R215** Overtaking by goods vehicle prohibited sign **R216** Parking prohibited sign **R217** Stopping prohibited sign R218 Pedestrian prohibited sign **R219** Pedal cycle prohibited sign **R220** Pedal cycle & pedestrian prohibited sign

**R222** Motor cycle prohibited sign **R223** Motor car prohibited sign **R224** Taxi prohibited sign **R225** Minibus prohibited sign

**R226** Midibus prohibited sign **R227** Bus prohibited sign **R228** Delivery vehicle prohibited sign R229 Goods vehicle prohibited sign
R230 Goods vehicle over indicated GVM prohibited sign **R231** Construction vehicle prohibited sign R232 Vehicle conveying dangerous goods prohibited sign Abnormal vehicle prohibited sign **R234** Rickshaw prohibited sign R235 Tour bus prohibited sign **R236** Agricultural vehicle prohibited sign **R237** Animal-drawn vehicle prohibited sign **R238** Horses & riders prohibited sign **R239** Width limit sign **R240** Towed vehicles prohibited sign **R241** Hawkers prohibited sign

**Reservation & Parking reservation signs R301** Bus reservation sign **R301-P** Bus parking reservation sign **R302** Bus lane reservation sign **R303** Bus lane reservation begins sign **R304** Pedal cycle lane reservation sign **R304-P** Pedal cycle parking reservation sign R305-P Parking reservation sign **R306-P** Limited parking reservation sign **R307** Motor cycle reservation sign **R307-P** Motor cycle parking reservation sign

**R308** Motor car reservation sign **R308-P** Motor car parking reservation sign **R309** Taxi reservation sign R309-P Taxi parking reservation sign **R310** Minibus reservation sign **R310-P** Minibus parking reservation sign **R311** Midibus reservation sign R311-P Midibus parking reservation sign **R312** Delivery vehicle reservation sign R312-P Delivery vehicle parking reservation sign **R313** Goods vehicle reservation sign

**R313-P** Goods vehicle parking reservation sign

R318-P Rickshaw parking reservation sign

**R319** Tour bus reservation sign

**R314** Goods vehicle over indicated GVM reservation sign **R314-P** Goods vehicle over indicated GVM parking reservation sign **R315** Construction vehicle reservation sign **R315-P** Construction vehicle parking reservation sign R316 Vehicle conveying dangerous goods reservation sign R316-P Vehicle conveying dangerous goods parking reservation sign **R317** Abnormal vehicle reservation sign R317-P Abnormal vehicle parking reservation sign **R318** Rickshaw reservation sign

**R319-P** Tour bus parking reservation sign **R320** High occupancy vehicle reservation sign R320-P High occupancy vehicle parking reservation sign **R321** Emergency vehicle reservation sign **R321-P** Emergency vehicle parking reservation sign **R322** Police vehicle reservation sign R322-P Police vehicle parking reservation sign R323 Disabled persons vehicle reservation sign R323-P Disabled persons vehicle parking reservation sign **R324** Authorized vehicle reservation sign R324-P Authorized vehicle parking reservation sign **R325** Bus stop reservation sign **R326** Minibus stop reservation sign

**R327** Bus & minibus reservation sign R327-P Bus & minibus parking reservation sign **R328** Bus & minibus lane reservation sign **R329** Bus & minibus lane reservation begins sign **R330** Bus & midibus reservation sign R330-P Bus & midibus parking reservation sign **R331** Bus & midibus lane reservation sign **R332** Bus & midibus lane reservation begins sign **R333** Bus, midibus & minibus reservation sign R333-P Bus, midibus & minibus parking reservation sign **R334** Bus, midibus & minibus lane reservation sign

**R335** Bus, midibus & minibus lane reservation begins sign **R336** High occupancy vehicle lane reservation sign R337 High occupancy vehicle lane reservation begins sign Trăm reservation sign **R339** Tram lane reservation sign **R340** Tram lane reservation begins sign

**R341** Tram stop reservation sign **R342** Bus & tram reservation sign Bus & tram lane reservation sign **R344** Bus & tram lane reservation begins sign Bus, minibus & tram reservation sign **R346** Bus, minibus & tram lane reservation sign Bus, minibus & tram lane reservation begins sign Bus lane right reservation sign **R349** Bus & minibus lane right reservation sign Bus & tram lane right reservation sign Bus, minibus & tram lane right reservation sign High occupancy vehicle lane right reservation sign

Authorized passenger transport vehicle lane reservation sign

**R354** Authorized passenger transport vehicle lane right reservation

**Comprehensive signs R401** Dual-carriageway freeway begins sign R402 Single-carriageway freeway begins sign **R403** Woonerf sign

**Exclusive secondary message signs** (R)501 One period time limit sign (R)502 Two periods time limit sign (R)503 Two periods or days time limit sign (R)504 Three periods or days time limit sign (R)505 Maximum stay during two periods or days time limit sign R)506 Maximum stay during one period time limit sign

(R)511 Day condition sign (R)512 Night condition sign

(R)520 Reserved movement left by vehicle class sign (R)521 Reserved movement right by vehicle class sign (R)522 Reserved movement to left & right by vehicle class sign (R)523 Pay & display sign

(R)530 Operator identity (logo) sign (R)531 Operator identity (words) sign (R)532 Mass limit sign (text) (R)533 Motor cycle engine size limit sign (text) (R)534 "and Local Access Only" limit sign (text) (R)535 Distance "For" limit sign (text)

(R)540 Maximum number of vehicles sign

(R)560 Buses sign (R)561 Pedal cycles sign (R)562 Motor cycles sign (R)563 Motor cars sign (R)564 Taxi sign (R)565 Minibus sign (R)566 Midibus sign (R)567 Delivery vehicle sign (R)568 Goods vehicle sign (R)569 Goods vehicle over indicated GVM sign (R)570 Construction vehicle sign (R)571 Vehicle conveying dangerous goods sign

(R)572 Abnormal vehicle sign (R)573 Rickshaw sign (R)574 Tour bus sign (R)575 High occupancy vehicle sign (R)576 Emergency vehicle sign (R)577 Police vehicle sign (R)578 Disabled persons vehicle sign (R)579 Authorized vehicle sign (R)580 Agricultural vehicle sign (R)581 Animal-drawn vehicle sign (R)582 Towed vehicle sign

De-restriction signs

**GLS-4** Dual carriageway freeway name (Class

GLS-5 Single carriageway freeway name (Class

National or provincial border

**GUIDANCE SIGNS** 

**GLS-2** Toll route name

**GLS-3** End of toll route

**GLŚ-6** Interchange name

**GLS-7** Conservancy area

Street name

River name

Route name

Route marker signs

GL4

Suburb name

Town or city name

Interchange name

Advance trailblazer

**GE19.3**SADC route marker sign

**GE18.3**Tourism route marker

Direction signs

**GDS-1** Railway station

GDS-4 Freeway (Class A-1

GDS-5 Freeway (Class A-2)

**GDS-2** Bus terminus

**GDS-6** Power station

**GDS-9** Toll route

**GDS-11**Heliport

GDS-13 Harbour

**GDS-15**Library

**GDS-20**Parking

Signs GD1/GD2

GD4

**GD10** 

GD12

GA4(E)

GB3

GC1

direction

exit/through direction

tariff combination

GC3U

GA7A

(Class A1)

GDS-12Mine

GDS-7 Industrial area

**GDS-10** Alternative route

**GDS-14**Shopping centre

GDS-17Park 'n ride (train)

GDS-18Park 'n ride (bus)

GDS-22Toll plaza ahead

GDS-23Border/customs post

**GDS-16**Bicycle route

GDS-19Pick-up point

GDS-21 Minibus rank

GDS-3 Airport

**GE9** Advance transport trailblazer

**GDS-8** City centre/central business district

Stack-type composite direction

Map-type advance direction

Overhead advance direction

Overhead advance direction

Cross-road advance direction

Near-side on-ramp direction

Far-side on-ramp advance

Far-side on-ramp direction

Overhead pre-advance exit

Confirmation alternative route

Overhead supplementary

Advance exit direction

Gore exit direction

Gore exit direction

Stack-type direction

Fingerboard

Exit direction

Exit sequence

**GB3(+IN25)** Far-side advance direction toll

Geographical location

Location signs

**GLS-1** River name

TRAFFIC SIGNALS Standard traffic signal faces (\$1-\$15) Steady red disc Stop vehicle behind line until green signal is displayed, then proceed with caution

Flashing red disc signal Act as for 4-way stop & yield right of way to pedestrians **Steady red bus signal**Stop bus behind line until green bus signal is displayed, then proceed with caution

Steady red tram signal Stop tram behind line until green tram signal is displayed, then proceed with caution Steady red arrow signal

Stop vehicle behind line, turn left only if it is safe to do so & yield to traffic & pedestrians for whom a green signal is Flashing left red arrow signal Stop vehicle behind line, if it is intended to turn left at the junction he/she may do so even though red disc signal is

displayed, & shall yield right of way to all vehicles & pedestrians for whom a green light signal is displayed Steady yellow disc signal Prepare to stop vehicle behind line & remain stationary until a green signal is displayed

Flashing yellow disc signal Proceed with caution & yield right of way to pedestrians Steady yellow bus signal

a green signal is displayed Steady yellow tram signal Prepare to stop tram behind line & remain stationary until a green signal is displayed

Prepare to stop bus behind line & remain stationary until

Steady yellow arrow signal Prepare to stop vehicle behind line, if it is intended to turn in the direction of the arrow, & remain stationary until a green signal is displayed

Steady green disc signal Proceed through junction in any direction, subject to restricting road signs & yield right of way to other traffic & pedestrians who are lawfully within junction Steady green bus signal

Proceed through junction in any direction, subject to restricting road signs & yield right of way to other traffic & pedestrians who are lawfully within junction Steady green tram signal

Proceed through junction in any direction, subject to restricting road signs & yield right of way to other traffic & pedestrians who are lawfully within junction Flashing green bus signal

Bus may proceed and that his/her movements are unopposed by other traffic Flashing green tram signal

Tram may proceed and that his/her movements are unopposed by other traffic Steady green arrow signal Proceed only in direction of arrow, subject to restricting road

signs & yield right of way to other traffic & pedestrians who

Flashing green arrow signal Proceed in direction of arrow which is displayed together with a steady red disc signal for traffic travelling in the

are lawfully within junction

Steady "red man" signal Indicates to pedestrians to remain stationary on the sidewalk until a "green man " signal is displayed

Flashing "red man" signal indicates to pedestrians 1 who have not yet started to cross road to remain who are within a pedestrian crossing that a steady "red man" signal will follow soon

Steady "green man" signal Indicates to pedestrians that they may cross junction within markings. Drivers of vehicles must yield right of way to such pedestrians

Steady red pedal cycle signal Indicates to a pedal cyclist that he/she shall not cross roadway until steady green pedal cycle light signal is

Flashing red pedal cycle signal Indicates to a pedal cyclist who has not yet started crossing roadway that he/she shall not cross roadway until steady green pedal cycle light signal is displayed

Steady green pedal cycle signal Indicates to a pedal cyclist that he/she may cross junction within the pedal cyclist crossing, & that vehicles shall yield right of way to a pedal cyclist crossing such junction

Red flashing signal **FRD** Drivers must stop before signal & not proceed until it is safe to do

Railway crossing red flashing signal Indicates the approach of a train & the driver of a vehicle shall stop his/her vehicle & shall not proceed until the signals cease to flash, & it is safe to do so.

Overhead lane direction control arrows Steady green arrow **S16** Vehicles may be driven in a lane over which a green arrow is displayed

Steady red cross **\$17** Vehicles shall not be driven in a lane over which a red cross is

Yellow arrow left & right **\$18 & \$19** Indicates to the driver of a vehicle that the lane ahead is closed & that he/she shall leave the lane in of the arrow when it is safe to do so

Hand signals - Traffic officers

Stop traffic approaching from the front Stop traffic approaching from the rear Stop traffic approaching from the front & the rear (d)&(e) Indicates to traffic to proceed from the front, left &

Diagonal left/right arrow

Advance left/right arrow

Filling station & workshop

Exit (route number)

Tourist information

Motor car wash

Parking

Filling station

Picnic area

Truck wash

Freeway advance exit

Service exit sequence

Rest & service sequence

**GF12** Advance roadside emergency service

Central business centre

Advance turn

**GF17** Part-time attraction

Final turn

Drinking water

Cooking facilities

Flag signals - road construction Flag signal to warning traffic Flag signal to stop Flag signal to proceed Flag signal to slow down Warning of slow moving vehicles

GFS D1-16

GFS D1-17

GFS D1-18

GFS D1-19

GFS D1-20

GFS D1-21

GFS D1-22

GFS D1-23

GFS D1-24

GFS D1-25

GFS D1-27

GDLS A1-1

GF1

**GFS D1-26** Fireplace

GFS D1-28 Shower

WARNING SIGNS Road layout signs **W101** Crossroad sign **W102** Priority crossroad sign W103 Secondary crossroad sign W104, W105 & W106 T- & skew T-junction sign W107 & W108 Side road junction sign W109 & W110 Staggered junction sign W111, W112, W113 & W114 Sharp junction sign **W115** Y-junction sign W116 & W117 End of dual roadway sign W118 & W119

Beginning of dual roadway sign Direction of movement signs **W201** Traffic circle sign W202 & W203 Gentle curve sign W204 & W205 Sharp curve sign W206 & W207 W208 & W209 Winding road sign W210 & W211 Combined curves sign

**W212** Two-way traffic sign **W213** Two-way traffic crossroad sign W214 & W215 Lane ends sign W216, W217 & W218 Concealed driveway sign Symbolic signs **W301** Traffic signal ahead sign **W302** Traffic control "STOP" ahead sign

**W303** Traffic control "YIELD" ahead sign **W306** Pedestrian crossing sign **W307** Pedestrians sign W308 Children sign` W309 Cyclists sign W310, W311 & W312 Farm animals sign **W313** Wild animals ahead sign W314 Gate sign W315, W316 & W317 Motor gate sign **W318** Railway crossing sign W319 Tunnel sign W320 Height restriction sign W321 Length restricted sign W322 & W323 Steep descent & ascent sign

W324 Slow moving heavy vehicles sign **W325** Gravel road begins sign W326 Narrow bridge sign **W327** One vehicle width structure sign **W328** Road narrrows from both sides sign W329 & W330 Road narrows from one side only sign **W331** Uneven roadway sign **W332** Speed humps sign W333 Slippery road sign

W334 & W335 Falling rocks sign W339 General warning sign **W346** Emergency flashing light sign **W348** Jetty edge or river-bank sign W349 Crosswinds sign **W350** Drift sign **W351** Low flying aircraft sign W352 Agricultural vehicle sign

**TEMPORARY REGULATORY SIGNS** 

TR101, TR104, TR106, TR109, TR110, TR111,

TR112, TR118, TR119, TR121, TR123, TR125,

TR127, TR129, TR130, TR131, TR133, TR134,

TR201, TR202, TR203, TR204, TR205, TR208,

TR210, TR211, TR212, TR214, TR215, TR216,

TR217, TR218, TR219, TR222, TR223, TR226,

**Reservation & Parking reservation** 

TR301-P, TR304, TR305-P, TR306-P, TR307,

TR308-P, TR309, TR314-P, TR315, TR316-P,

**Exclusive secondary message signs** 

(TR)501, (TR)504, (TR)505 and (TR)506

(TR)530, (TR)532, (TR)534 and (TR)535

(TR)565, (TR)571, (TR)572, (TR)574, (TR)576.

(TR)577, (TR)578, (TR)581, (TR)582 and

TR317, TR319, TR320-P, TR321, TR322-P,

TR323, TR324-P and TR333

Comprehensive signs TR402

(TR)511 and (TR)512

(TR)522 and (TR)523

De-restriction signs

TR228, TR230, TR232, TR234, TR239 and

See permanent signs for names not

indicated here

Command signs

TR136 and TR137

**W354** Reduced visibility sign **W355** Congestion sign GM3 **W356** Horses & riders sign GM4 W357 Elephant sign W358 Warthog sign W359 Hippo sign GM7 **W360** Width restricted sign

TEMPORARY WARNING SIGNS Road layout signs TW101, TW104 & TW106, TW108, TW110, TW114,

TW201,TW203, TW205, TW207, TW209, TW211, TW212, TW213, TW215 and TW218 Symbolic signs TW310, TW311, TW312, TW318, TW320, TW321,

Direction of movement signs

TW360, TW361 and TW363 TW336 Roadworks sign TW337 Grader working sign TW338 Loose stones sign TW340 & TW341

Surface step sign TW342 Soft shoulder sign TW343 "Stop/Go" control ahead sign TW344 & TW345

Hazard marker signs TW401, TW405 & TW407, TW409, TW410,

**TEMPORARY GUIDANCE SIGNS TGE2** Advance trailblazer sign **TGA5** Advance off-ramp terminal direction sign **TGD1** Stack-type advance direction sign

Hazard marker signs W401 & W402 Danger plate sign Railway crossing sign

**W361** Electrical shock sign

W363 Gravel road ends sign

**W362** Tram sign

W403 & W404 W405, W406, W407 & W408 Sharp curve chevron sign W409 T-junction chevron sign **W410** Dead end or road closed chevron sign **W411** Boom barricade sign **W413** Gore plate sign **W414** Gore chevron sign

**W415** Overhead danger plate sign **INFORMATION SIGNS** IN1, IN2 & IN3 Countdown sign IN4, IN5 & IN6 Cul-de-sac sign Right of way sign IN10 Park & ride sign IN11.1 to IN11.5\*

Supplementary plate sign **IN12** Information centre sign **IN14** Co-ordinated traffic signals sign **IN15** Multi-phase traffic signals sign **IN19** Modal transfer sign **ROAD MARKINGS** 

Transverse regulatory markings **RTM1** Stop line marking **RTM2** Yield line marking **RTM3** Pedestrian crossing lines marking **RTM4** Block pedestrian crossing marking Longitudinal regulatory markings RM1 No overtaking marking

**RM2** No crossing marking **RM3** Channelizing line marking **RM4.1** Left edge line marking RM4.2 Right edge line marking RM5 Painted island marking Parking bay marking RM7 Exclusive parking bay marking RM8 Mandatory direction arrow marking **RM9** Exclusive lane line marking **RM10** Box junction marking RM11 Zig-zag zone marking **RM12** No stopping line marking RM13 No parking line marking RM14 No motor cycles marking **RM15** Mini-circle marking **RM16** Disabled persons parking marking

**RM17** Exclusive use lane symbol marking Warning markings WM1 Railway crossing marking **WM2** Continuity line marking **WM3** Dividing line marking **WM4** Reversible lane line marking **WM5** Yield sign ahead marking Lane reduction arrow marking WM7 Mandatory direction arrow ahead marking **WM8** No overtaking or no crossing line ahead marking WM9.1 Arrestor bed ahead marking WM9.2 Escape road ahead marking WM10 Speed hump marking

**WM11** End of exclusive use lane arrows marking Guidance markings **GM1** Lane line marking Guide line marking Furcation arrow marking Information arrow marking Bicycle crossing guidelines marking Symbol road marking Word marking **GM8** Kerbing marking

TGA4(V TGD2-D TGD4 TW115 and TW119

TŴ301, TW302, TW303, TW306, TW307, TW309, TW322, TW323, TW324, TW325, TW326, TW327 TW328, TW331, TW332, TW333, TW335, TW339,

TW346, TW349, TW350, TW354, TW355, TW356, TW304 Traffic control ahead sign TW305 Scholar patrol ahead sign

Construction vehicles crossing sign TW347 Temporary police flashing light sign TW353 Accident ahead sign

TW411, TW413, TW414 and TW415 TW412 Traffic signals out of order sign **TEMPORARY INFORMATION SIGNS** TIN3, TIN4 and TIN11.1 to TIN11.4

Gore exit direction sign Gore exit direction sign Detour direction sign Fingerboard sign Map-type advance direction sign TGS304+TIN11.2 Lane use control for a distance Lane use control TGS106+TIN11.3 Traffic movement affected by obstructions a distance ahead

TEMPORARY COMBINATION SIGNS TR201-RC+TW331-WC+TIN11.2-SS3 Speed limit (on a high visibility background) on an uneven roadway for a distance plus flashing Speed limit (on a high visibility background) with

a text message TR133-RC+TW354-WC Switch head lamps on (on a high visiblity background) reduced visibility (on high visibility background) TW336-WF+TIN11.3 Roadworks (on a high visibility background) a

TR103-RD Keep left (on a high visibility background) R1+ TIN11.577 Stop by police TR102+TIN11.3 Vehicles exceeding mass only a distance ahead

Proceed right only, motor cycles TR210-560 No right turn ahead, buses TR216-562 No parking, motor cycles TR315-501 Construction vehicle, one time period

"Stop/Go" control ahead, a distance ahead

Roadworks, for a distance

TW336+TIN11.2

TW343+TIN11.3

**GFS A6-2 GFS A6-3 GFS A6-4 GFS A6-5** Snake park **GFS A6-6 GFS A6-7** Rhino park **GFS A6-8** Lion park GFS A7 **GFS A7-1 GFS A7-2** Museum **GFS A7-3 GFS A7-4 GFS A7-5 GFS A7-6 GFS A7-7** GFS A8 **GFS A8-1 GFS A8-2 GFS A8-3** Aquarium **GFS A8-4** Whales **GFS A8-5** Dolphins **GFS A8-6** Lighthouse **GFS A8-7** Dockyard

Tourism sign

Generic - National park

Generic - Provincial parks

Provincial parks Gauteng

Provincial parks Free State

Provincial parks Western Cape

Provincial parks Kwazulu-Natal

National parks

Generic - Resorts

Country clubs (Golf)

Symbols

GFS A1

GFS A2

**GFS A1-1** 

**GFS A2-1** 

**GFS A2-2** 

**GFS A2-3** 

**GFS A2-4** 

**GFS A3-1** 

GFS A3

**GFS A8-8** Boat launch **GFS A8-9** Fishing **GFS A8-10** Crayfish GFS A8-11 Oceanarium GFS A8-12 GFS A9 GFS A9-1 GFS A9-2 Pottery GFS A9-3 Jewellery GFS A9-4 **GFS A9-7** Woodwork **GFS A9-8** Metalwork GFS A10 GFS A10-1 Theatre

R208-502

R109-502

**GFS A3-2** Hot springs **GFS A3-3** Inland water **GFS A3-4** Seaside/beach **GFS A3-5** Berg/mountain GFS A4 Generic - Scenic **GFS A4-1** Nature reserve **GFS A4-2** National Heritage site **GFS A4-3** Botanical gardens **GFS A4-4** Gardens (Flowers) **GFS A4-5** Waterfall **GFS A4-6** Lake or dam (No watersport) **GFS A4-7** Caves **GFS A4-8** View point **GFS A4-9** Forest (Natural) GFS A4-10 State forest **GFS A4-11** Mountain/berg **GFS A5-1** Motor racing track **GFS A5-2** Golf course **GFS A5-3** Horse racecourse **GFS A5-4** Equestrian events **GFS A5-5** Cricket field **GFS A5-6 GFS A5-7** Swimming pool **GFS A5-8** Sports stadium GFS A6 Generic - Wildlife **GFS A6-1** Conservancy area Game reserve Bird park/sanctuary Crocodile park Generic - Historical National monument Historic mine Historic railway station Historic battlefield Historic cemetry Geological site Generic - Coastal Marine reserve Maritime museum Generic - Arts & craft Painting & drawing Weaving & knitting African arts & crafts Generic - Cultural **GFS A10-2 Amphitheatre** GFS A11-1 Hiking trail GFS A11-2 Horse trail **GFS A11-3** 4x4 trail

GFS A11-4 Bike trail GFS A11-5 River rafting GFS A11-6 Scuba diving **GFS A11-7** Ballooning GFS A12 Generic - Farming **GFS A12-1** Wine cellar GFS A12-2 Wine route/estate GFS A12-3 Showground **GFS A12-4** Cherry farm GFS A12-5 Ostrich farm & riding GFS A12-6 Ostrich farm **GFS A12-7** Fish farm GFS A12-8 Roadside stall GFS A12-9 Butterfly **GFS A13-1** Animal theme park GFS B1-1 Telephone GFS B1-2 **GFS B1-3** Hospital (with name) **GFS B1-4** First aid post SOS call station (sign) **GFS B1-5** GFS B1-6 SOS call station (post) **GFS B1-7** Ambulance/medical services **GFS B1-8 GFS B1-9** Fire station/services **GFS B1-10** Cell phone emergency number **GFS B2-1** Filling station & workshop **GFS B2-2** Filling station **GFS B2-3** Workshop **GFS B2-4** Tow-in service **GFS B3-1** Truck rest & service area **GFS B4-1** Restaurant **GFS B4-2** Refreshments **GFS B4-3** Take-away **GFS B4-4** Rural shop/cafe/corner shop GFS B5-1 Parking area (free parking) **GFS B5-2 GFS B5-3** Shower **GFS B5-4** Drinking water **GFS B5-5** Fireplace **GFS B5-6** Cooking facilities **GFS B5-7** Picnic area **GFS B5-8** Tourist information **GFS B5-9** Facility for handicapped **GFS B5-10** Roadside stall/curio shop GFS B5-11 Post office **GFS B6-1** Rest area (Class 1 **GFS B6-2** Rest area (Class 2) **GFS B6-3** Rest area (Class 3) **GFS B7-1** Motor cars **GFS B7-2** Caravans **GFS B7-3 GFS B7-4** Trucks **GFS B7-5** Delivery vehicles Motor cycles **GFS B7-6 GFS C1-1** inns etc) GFS C1-2 Chalet/self catering **GFS C1-3** Caravan site **GFS C1-4** Camp site **GFS C1-5** Guest house **GFS C1-6** Bed & breakfast Rooms (bed only) **GFS C1-7 GFS C1-8** Youth hostel/centre/camp **GFS C1-9** Trail shelter GFS C1-10 Guest farm GFS C1-11 Ethnic (Zulu) GFS D1-1 Motor cars GFS D1-2 Caravans

GFS D1-3 Trucks GFS D1-5 Motor cycles **GFS D1-6** Take-away GFS D1-7 Restaurant **GFS D1-8** Refreshments GFS D1-9 GFS D1-10 Facility for handicapped GFS D1-11 GFS D1-12 Telephone **GFS D1-13** Straight-on arrow

Accommodation (incl. hotels

GDLS A1-5 Shopping centre GDLS A1-6 Railway station GDLS A1-7 Airport GDLS A1-8 Bus station **GDLS A1-9** Minibus rank GDLS A1-10 Harbour GDLS A1-11 Parking GDLS A1-12 Parking garage GDLS A1-14 Mine GDLS A2-1 Information centre/layby GDLS A2-2 Post office GDLS A2-4 Industrial area GDLS A2-6 Waste disposal site **GDLS A2-7** Produce market **GDLS A2-9** Conference facilities **GDLS A2-11** Power station GDLS A2-12 School GDLS A2-13 Library GDLS A2-14 Swimming pool GDLS A2-15 Border/customs post **GDLS A4-3** Fire station GDLS A4-5 Heliport **GDL1** Advance local direction **GDL2** Local direction **GDL3** Local fingerboard **GSS-1** Arrestor bed **GSS-2** Change to lower gear Traffic movement affected by obstruction **GS205** Additional lane GS302 Lane use control by regulatory sign **GS403** Lanes merge **GS501** Arrestor bed pre-advance exit **GS505** Engage lower gear **GS605** Overhead lane use control by regulation sign GS701 Public transport **GS818** At grade lane layout GS901 Junction with warning sign Arrow left GP17 GP18 Minibuses GP3 Arrow right VARIABLE MESSAGE SIGNS **VM1** Sliding sign (W333 plus IN11.1) **VM2** Roller blind sign (TR201) Rotating plank sign (Blank & tr210) Rotating disc sign (R201)
Freeway "direction sign" changes to "no entry" sign VM4

COMBINATION SIGNS No unauthorized vehicles, two time periods

R213-512 No U-turn, night-time R306-P-523 Limited parking, pay & display R105-569 Proceed left only, goods vehicle over indicated GVM

Turn right, two time periods R209-569 No left turn ahead, goods vehicle over indicated GVM No stopping, vehicle conveying dangerous

Speed limit, daytime R205-502 Length limit, two time periods R101-568 Minimum speed, goods vehicle Speed limit, motor cycle

R132 + IN11.3Pay toll (on high visibility background), for a distance R214+IN11.2 No overtaking - all vehicles, for a distance R201-RC+W354-WC+IN11.2 Speed limit (on a high visibility

background), reduced visibilty (on a high

visibilty background) for a distance R108-569+IN11.4+IN11.3 Turn left, goods vehicle over indicated GVM, text message, a distance ahead R107-569-RA Proceed straight only plus goods vehicles over indicated GVM (on a high visibility background)

R204-RF+IN11.3-SS3

Height limit (on a high visibility background), a distance ahead, flashing

Gentle curve (right), recommended W216 + IN11.3Concealed driveway (from right), a

distance ahead W302 + IN11.3Traffic control "Stop" ahead, a distance ahead

TW333 plus IN11.1

**VM8** TR201 plus TW339 plus IN11.4

VM6

VM7

W339 + IN11.4General warning, text message Speed humps plus text message (on a high visibility background) W322-WF+IN11.2-\$S3

Steep descent (on a high visibility background), for a distance, with flashing lights W302-WA+IN11.569+IN11.3 Traffic control "Stop" ahead (on a high visibility background), goods vehicle over indicated GVM, a distance ahead W350+W339-WD+IN11.4

Drift plus general warning (on a high visibility background), text message R201-RC+W208-WC+IN11.2-SS3 Speed limit (on a high visibilty background), winding road (right-left) (on high visibility background), for a distance, with flashing lights

Tel: (012) 309 3000 Fax: (012) 323 2215 Prepared and distributed by National Department of Transport