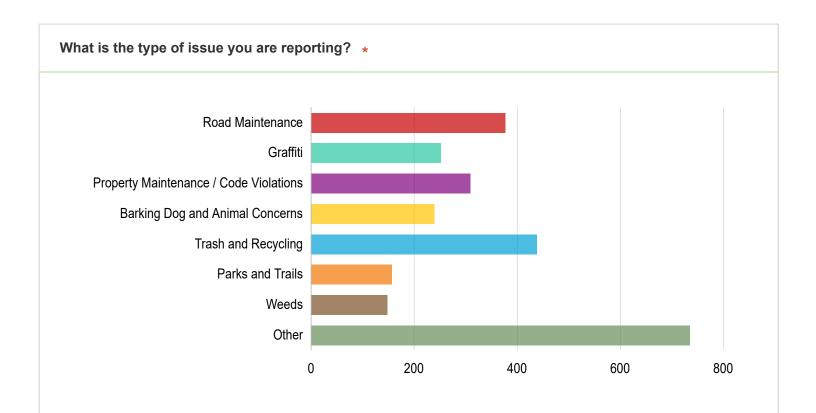
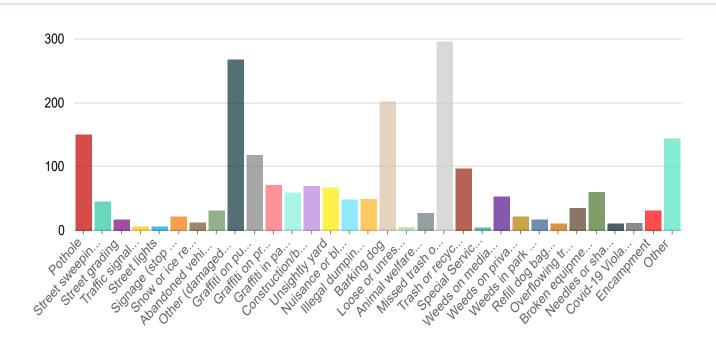
CRM - Report a Problem



Answers	Count	Percentage
Road Maintenance	376	14.2%
Graffiti	251	9.48%
Property Maintenance / Code Violations	308	11.63%
Barking Dog and Animal Concerns	238	8.99%
Trash and Recycling	437	16.5%
Parks and Trails	156	5.89%
Weeds	147	5.55%
Other	734	27.72%

Answered: 2,647 Skipped: 1

What is the issue you are reporting? *

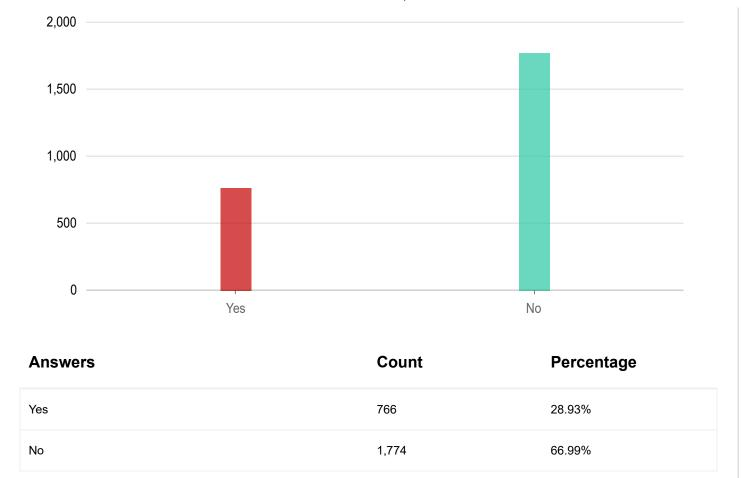


Answers	Count	Percentage
Pothole	151	5.7%
Street sweeping	46	1.74%
Street grading	18	0.68%
Traffic signals	7	0.26%
Street lights	7	0.26%
Signage (stop signs, speed limit signs, street signs, etc.)	22	0.83%
Snow or ice removal	13	0.49%
Abandoned vehicle	32	1.21%
Other (damaged street signs, sidewalk/curb repair, stormwater drains, etc.)	269	10.16%
Graffiti on public property	119	4.49%
Graffiti on private property	72	2.72%
Graffiti in park, playground, trail, or open space	60	2.27%

Construction/building without a permit	70	2.64%
Unsightly yard	68	2.57%
Nuisance or blighted property	49	1.85%
Illegal dumping	50	1.89%
Barking dog	203	7.67%
Loose or unrestrained animal	6	0.23%
Animal welfare check	28	1.06%
Missed trash or recycling pickup	297	11.22%
Trash or recycling receptacle repair or replacement	98	3.7%
Special Service / Commercial Pickup	5	0.19%
Weeds on medians	54	2.04%
Weeds on private property	22	0.83%
Weeds in park or playground	18	0.68%
Refill dog bags	11	0.42%
Overflowing trash cans	36	1.36%
Broken equipment (playground, bench, etc.)	61	2.3%
Needles or sharps	11	0.42%
Covid-19 Violations	12	0.45%
Encampment	32	1.21%
Other	145	5.48%

Answered: 2,092 Skipped: 556

Are you an employee of the City of Santa Fe submitting on behalf of a constituent?





In progress

Count

Received

Answers

Answered: 2,540 Skipped: 108

Resolved

Percentage

Received	135	5.1%
In progress	15	0.57%
Resolved	2,483	93.77%
	,	Answered: 2,633 Skipped: 15