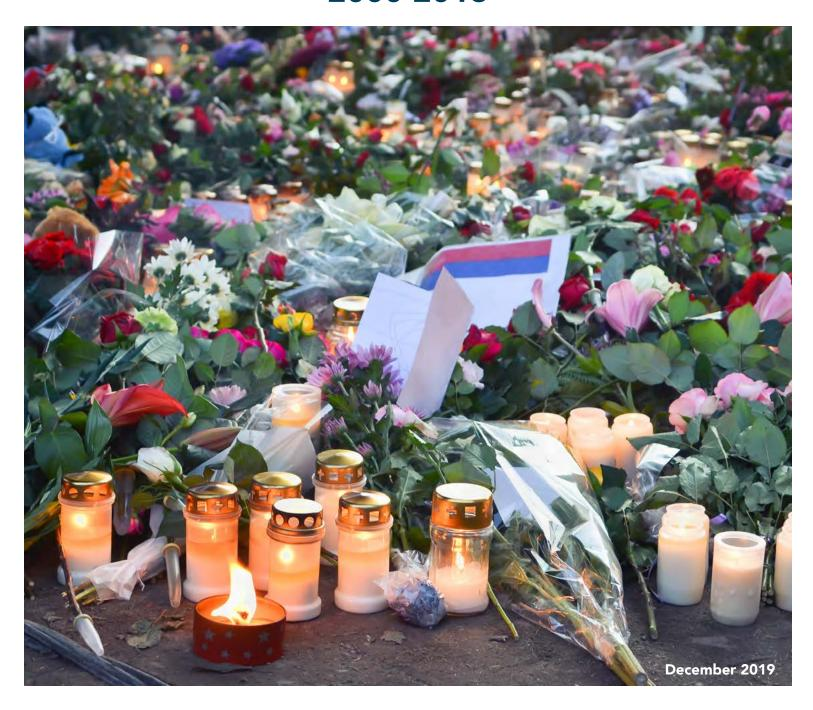


Topical One-Pagers 2000-2018





Overview

This report, produced by the FBI's Offices of Partner Engagement and Public Affairs, encompasses statistical data regarding 277 active shooter incidents in the United States between 2000 and 2018.

Each page focuses on a particular active shooter-related topic and has been designed specifically for law enforcement officers, other first responders, corporations, educators, and the general public. Topics include:

- · Casualty Breakdown
- · Shooter Outcomes
- Shooter Suicides
- Shooters' Weapons
- Incident Locations
 - Businesses Closed to Pedestrian Traffic
 - Businesses Open to Pedestrian Traffic
 - Malls
 - Education Environments
 - Government Property
 - Military Property
 - Health Care Facilities
 - Houses of Worship
 - Open Spaces
 - Residences

The report is predicated on data initially published in:

- A Study of Active Shooter Incidents in the United States From 2000-2013
- · Active Shooter Incidents in the United States in 2014 and 2015
- Active Shooter Incidents in the United States in 2016 and 2017
- Active Shooter Incidents in the United States in 2018

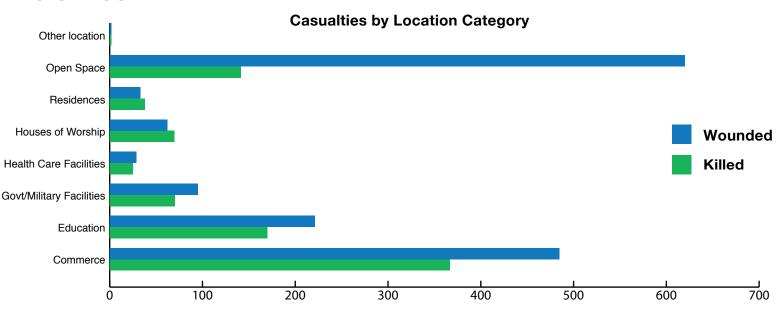
This report is in the public domain. Authorization to reproduce this report in whole or in part is granted. The accompanying citation is as follows: *Active Shooter Incidents in the United States: 2000-2018*, the Federal Bureau of Investigation, U.S. Department of Justice, Washington, D.C. 2019



Casualty Breakdown

The FBI identified 277 active shooter incidents involving 282 shooters in the U.S. that occurred between 2000 and 2018.

Quick Look:



Other: Wounded-1 Killed-1. Open Space: Wounded-618, Killed-140. Residences: Wounded-37, Killed-40. Houses of Worship: Wounded-60, Killed-71. Health Care Facilities: Wounded-30, Killed-25. Govt/Military Facilities: Wounded-94, Killed-71. Education: Wounded-220, Killed-171 Commerce: Wounded-486, Killed-365.

Key Findings:

Incidents

2,430 casualties:

- 884 Killed
- 1,546 wounded

Breakdown

2,326 civilians

104 law enforcement/security personnel

- 92 law enforcement
- 12 security personnel

Incidents with Highest Casualty Counts

Route 91 Harvest Festival, Las Vegas, NV (Open Space)

- 547 casualties
 - **58** killed
 - · 489 wounded
- · Pulse Nightclub, Orlando, FL (Commerce)
- 102 casualties
 - 49 killed
 - 53 wounded
- Cinemark Century 16, Aurora, CO (Commerce)
- 70 casualties
 - 12 killed
 - 58 wounded

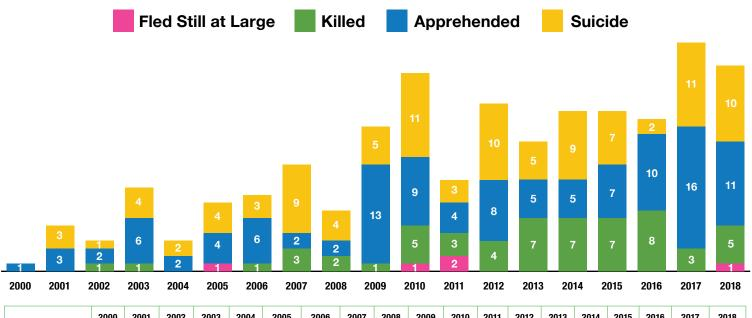


Shooter Outcomes

The FBI identified 277 active shooter incidents involving 282 shooters in the U.S. that occurred between 2000 and 2018.

Quick Look:





	2000	2001	2002	2003	2004	2005	2006	2007	2008	2009	2010	2011	2012	2013	2014	2015	2016	2017	2018
Fled still at large	0	0	0	0	0	1	0	0	0	0	1	2	0	0	0	0	0	0	1
Killed	0	0	1	1	0	0	1	3	2	1	5	3	4	7	7	7	8	3	5
Apprehended	1	3	2	6	2	4	6	2	2	13	9	4	8	5	5	7	10	16	11
Suicide	0	3	1	4	2	4	3	9	4	5	11	3	10	5	9	7	2	11	10

Key Findings:

Incidents

273 single shooter incidents

4 multi-shooter incidents:

- 1 involved 3 shooters (2011)
- 3 involved 2 shooters (2012, 2014, and 2015)

Most Likely Outcome

Apprehension by law enforcement for the past three years.

Shooter Outcomes

116 (41%) apprehended by law enforcement.

103 (37%) committed suicide.

58 (21%) killed:

- 55 by law enforcement.
- 3 by citizens (including 1 armed security guard).

5 (1%) at large



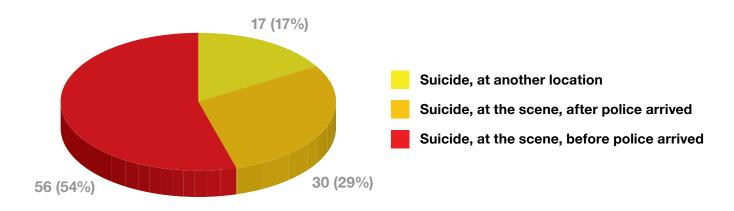


Shooter Suicides

The FBI identified 277 active shooter incidents involving 282 shooters in the U.S. that occurred between 2000 and 2018.

Quick Look:

103 shooters chose to self-terminate via gunshot wounds, making suicide the second most common shooter outcome. Male: **97**, Female: **6**.



Shooter Outcomes: 103 suicides: 17.17% at another location. 30.29% at the scene, after police arrived. 56.54% at the scene, before police arrived.

Key Findings:

Ages

Youngest: 12 years

Oldest: 72 years

Average age: 35.9 years

Teens: 12

20s: 32

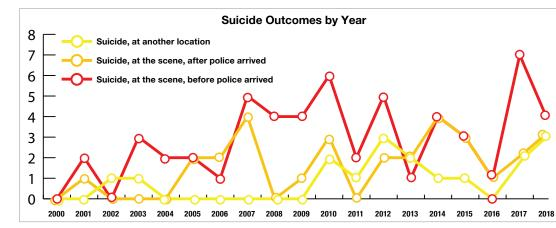
30s: 18

40s: 18

50s: 17

60s: 4

70s: 2



Suicide, at the scene, before police arrived: 2000: 0, 2001: 2, 2002: 0, 2003: 3, 2004: 2, 2005: 2, 2006: 1, 2007: 5, 2008: 4, 2009: 4, 2010: 6, 2011: 2, 2012: 5, 2013: 1, 2014: 4, 2015: 3, 2016: 1, 2017: 7, 2018: 4.

Suicide, at the scene, after police arrived: 2000: 0, 2001: 1, 2002: 0, 2003: 0, 2004: 0, 2005: 2, 2006: 2, 2007: 4, 2008: 0, 2009: 1, 2010: 3, 2011: 0, 2012: 2, 2013: 2, 2014: 4, 2015: 3, 2016: 1, 2017: 2, 2018: 3.

Suicide, at another location: 2000: 0, 2001: 0, 2002: 1, 2003: 1, 2004: 0, 2005: 0, 2006: 0, 2007: 0, 2008: 0, 2009: 0, 2010: 2, 2011: 1, 2012: 3, 2013: 2, 2014: 1, 2015: 1, 2016: 0, 2017: 2, 2018: 3.

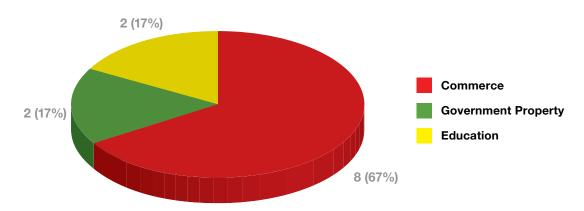


Female Shooters

The FBI identified 277 active shooter incidents involving 282 shooters in the U.S. that occurred between 2000 and 2018.

Quick Look:

12 of the 282 shooters were female. **8** carried out their attacks in commercial areas, 5 in businesses closed to the public and 3 in businesses open to the public. **2** carried out the shootings with their husbands.



8 (67%) Commerce. 2 (17%) Government Property. 2 (17%) Education.

Key Findings:

Outcomes

6 committed suicide.

5 were apprehended by law enforcement.

1 was killed by police.

Connections to Targets

7 were current/former employees.

3 had grievances.

1 was a college student.

1 had no connection.

Weapons

11 of the shooters used handguns to carry out their attacks.

1 shooter used a handgun and rifle and deployed explosive devices that failed to detonate.

Gunfire Exchange

4 of the 12 shooters exchanged gunfire with law enforcement.

Ages

20s: 4

30s: 3

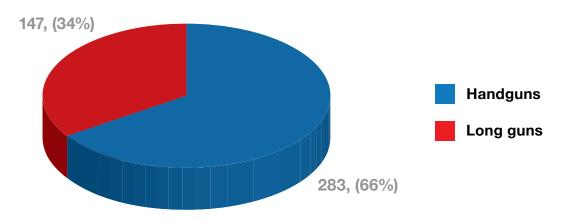
40s: 5



Shooters' Weapons

The FBI identified 277 active shooter incidents involving 282 shooters in the U.S. that occurred between 2000 and 2018.

Quick Look:



Long guns: 147, 34%. Handguns, 283, 66%.

Key Findings:

Types of Firearms:

283 Handguns

147 Long guns (97 rifles and 50 shotguns)

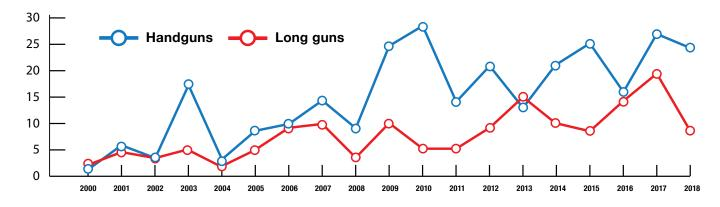
Single/Multiple Firearms:

182 (65%) shooters carried a single firearm in **180** incidents.

100 (35%) shooters carried multiple firearms in **97** incidents.

Additional Devices:

12 (4%) shooters (in **11** incidents, **4%**) had access to or deployed additional devices (e.g., improvised explosive devices, incendiary devices, smoke grenades, tear gas canisters).



Handguns: 2000: 1, 2001: 6, 2002: 3, 2003: 17, 2004: 3, 2005: 7, 2006: 10, 2007: 14, 2008: 7, 2009: 24, 2010: 28, 2011: 14, 2012: 21, 2013: 13, 2014: 21, 2015: 25, 2016: 16, 2017: 27, 2018: 24. Long guns: 2000: 2, 2001: 5, 2002: 3, 2003: 5, 2004: 2, 2005: 5, 2006: 9, 2007: 10, 2008: 3, 2009: 10, 2010: 5, 2011: 5, 2012: 9, 2013: 15, 2014: 10, 2015: 8, 2016: 14, 2017: 19, 2018: 8.

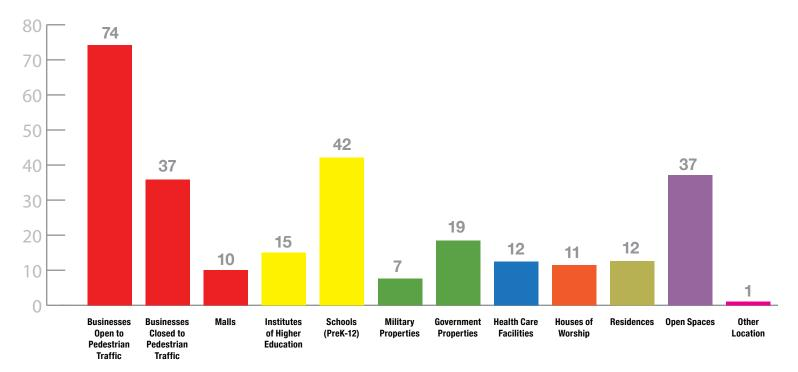


Incident Locations

The FBI identified 277 active shooter incidents involving 282 shooters in the U.S. that occurred between 2000 and 2018.

Quick Look:

The FBI has identified 12 separate locations (delineated below) when seeking to identify the primary locations where the public was most at risk during an incident.



74 Businesses Open to Pedestrian Traffic. 37 Businesses Closed to Pedestrian Traffic. 10 Malls. 15 Institutes of Higher Education. 42 Schools (PreK-12). 7 Military Properties. 19 Government Properties. 12 Health Care Facilities. 11 Houses of Worship. 12 Residences. 37 Open Spaces. 1 Other Location.

Key Findings:

More incidents occurred in commerce areas—(121, 44%) than any other location, followed by educational environments (57, 21%).

The four incidents involving multiple shooters occurred in businesses open to pedestrian traffic, a residence, and open space (neighborhood streets).

In all, 28 (10%) of the 277 incidents involved shootings at two or more locations. (Incidents were categorized at the location where the public was most at risk.)



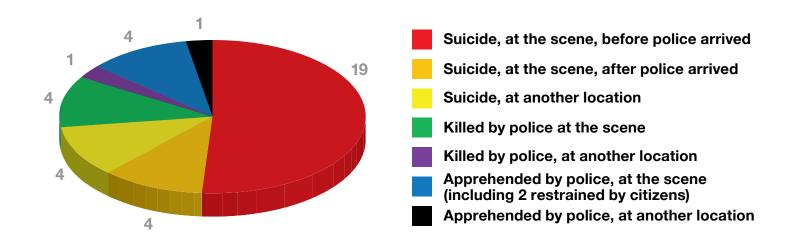


Businesses Closed to Pedestrian Traffic

The FBI identified 277 active shooter incidents involving 282 shooters in the U.S. that occurred between 2000 and 2018.

Quick Look:

Thirty-seven incidents occurred in business locations closed to pedestrian traffic—that is, private properties primarily functioning in commerce without daily pedestrian traffic.



Shooter Outcomes: Nineteen suicides at the scene, before police arrived. Four suicides at the scene, after police arrived. Four suicides at another location. Four killed by police at the scene. One killed by police at another location. Four apprehended by police, at the scene (including 2 restrained by citizens). One apprehended by police at another location.

Key Findings:

.

Incidents	Gender	Shooter Ages
Total: 37	Male: 32	Teens: 1
	Female: 5	20s: 6
Casualties		30s: 12
Total: 213		40s: 8
• Killed: 96		50s: 8
 Wounded: 117, including 4 law enforcement officers. 		60s: 2

^ - - - I - --

Ola a a t a ... A a.. a a



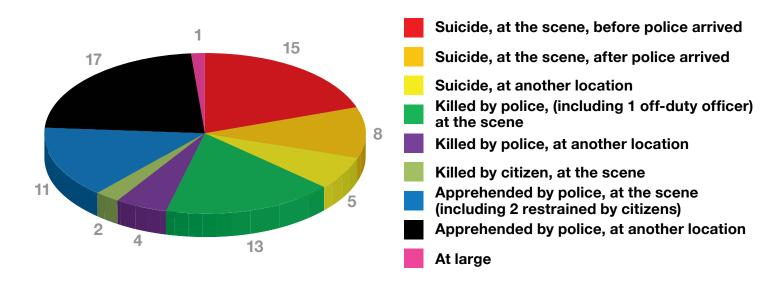
THE WALL OF HURST

Businesses Open to Pedestrian Traffic

The FBI identified 277 active shooter incidents involving 282 shooters in the U.S. that occurred between 2000 and 2018.

Quick Look:

Seventy-four incidents occurred in business locations open to pedestrian traffic—that is, private properties with the primary function of making, buying, or selling goods or providing services in exchange for money where pedestrian traffic is anticipated on a daily basis.



Shooter Outcomes: Fifteen suicides at the scene, before police arrived. Eight suicides at the scene, after police arrived. Five suicides at another location. Thirteen killed by police at the scene. Four killed by police at another location. Two killed by citizen, at the scene. Eleven apprehended by police, at the scene (including 2 restrained by citizens). Seventeen apprehended by police at another location. One at large.

Key Findings:

Incidents	Number of Shooters	Shooter Ages	
Total: 74	Total: 76	Teens: 2	
		20s: 24	
Casualties	Gender	30s: 15	
Total: 586	Male: 73	40s: 17	
Killed: 244, including 8 law	Female: 3	50s: 8	
enforcement officers and 1 unarmed security		60s: 7	
guard.	Two husband and wife teams:	70s: 2	
 Wounded: 342, including 	 CiCi's Pizza and Walmart 	Unknown: 1	
4 law enforcement officers and 1 unarmed security guard.	 Inland Regional Center (San Bernardino) 		

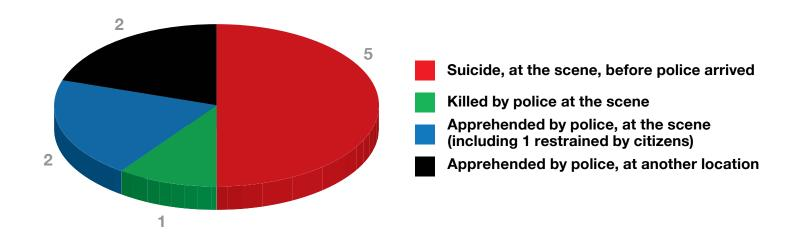


Malls

The FBI identified 277 active shooter incidents involving 282 shooters in the U.S. that occurred between 2000 and 2018.

Quick Look:

Ten incidents occurred in malls—that is, types of businesses typically consisting of more than one anchor store and many smaller businesses under a single roof, though they may include some open spaces.



Shooter Outcomes: Five suicides, at the scene, before police arrived. One killed by police, at the scene. Two apprehended by police, at the scene, (including one restrained by citizens). Two apprehended by police, at another location.

Key Findings:

Total: **52**

• Killed: 25

· Wounded: 27

Incidents	Gender	Shooter Ages
Total: 10	All male	Teens: 4
		20s: 5
Casualties		50s: 1



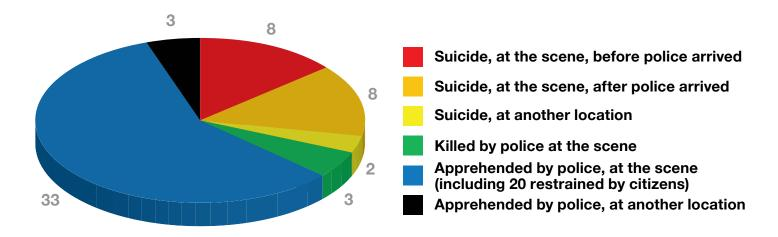


Educational Environments

The FBI identified 277 active shooter incidents involving 282 shooters in the U.S. that occurred between 2000 and 2018.

Quick Look:

Fifty-seven incidents occurred in educational environments—that is, public and private properties used for educating students from pre-kindergarten to 12th grade and post-high school studies, as well as school administrative functions such as board and staff meetings.



Shooter Outcomes: Eight suicides at the scene, before police arrived. Eight suicides at the scene, after police arrived. Two suicides, at another location. Three killed by police at the scene. Thirty-three apprehended by police at the scene (including 20 restrained by citizens). Three apprehended by police, at another location.

Key Findings:

Incidents	Gender	Shooter Ages			
Total: 57	Male: 55	12 and under: 2			
	Female: 2	Teens: 31			
Casualties		20s: 10			
Total: 391	Schools	30s: 4			
 Killed: 171, including 1 	Elementary: 6	40s: 6			
unarmed security guard.	Middle: 8	50s: 3			
Wounded: 220, including	High: 24	60s: 1			
2 law enforcement officers and 1 unarmed security	PreK-12: 1				
guard.	Jr/Sr High School: 1				
_	School Board Meetings: 2				
	Institutes of Higher Education: 15				

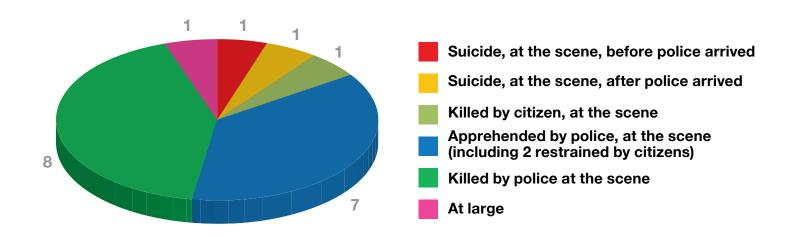


Government Property

The FBI identified 277 active shooter incidents involving 282 shooters in the U.S. that occurred between 2000 and 2018.

Quick Look:

Nineteen incidents occurred on government property—that is, public properties owned by local, state, federal, or tribal governmental entities.



Shooter Outcomes: One suicide, at the scene, before police arrived. One suicide, at the scene, after police arrived. One killed by citizen, at the scene. Seven apprehended by police, at the scene (including 2 restrained by citizens). Eight killed by police, at the scene. One at large.

Key Findings:

law enforcement officers and 2 unarmed security

guards.

Incidents	Gender	Shooter Ages
Total: 19	Male: 17	Teen: 1
	Female: 2	20s: 3
Casualties		30s: 1
Total: 73		40s: 7
 Killed: 36, including 4 law 		50s: 2
enforcement officers (one by friendly fire) and		60s: 3
2 security guards; one		80s: 1
armed, and one unarmed.		Unknown: 1
• Wounded: 37, including 8		

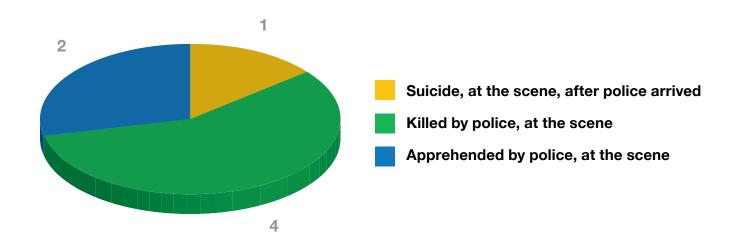


Military Property

The FBI identified 277 active shooter incidents involving 282 shooters in the U.S. that occurred between 2000 and 2018.

Quick Look:

Seven incidents occurred on military property—that is, public properties owned by the U.S. Government and primarily reserved for the U.S. military's use.



Shooter Outcomes: One suicide, at the scene, after police arrived. Four killed by police, at the scene. Two apprehended by police, at the scene.

Key Findings:

Incidents	Gender	Shooter Ages
Total: 7	All male	20s: 2
		30s: 4
Casualties		60s: 1

Total: 92

Killed: 35

Wounded: 57, including6 law enforcement

officers.



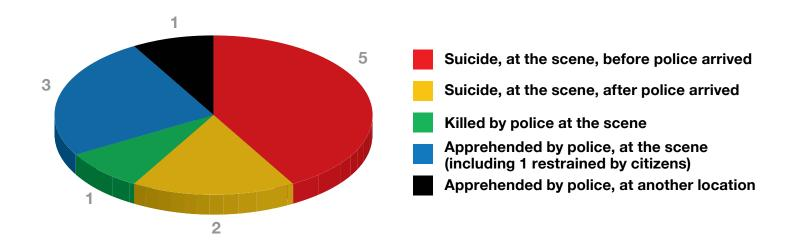


Health Care Facilities

The FBI identified 277 active shooter incidents involving 282 shooters in the U.S. that occurred between 2000 and 2018.

Quick Look:

Twelve incidents occurred in health care facilities—that is, public or private facilities that provide primary or secondary health services.



Shooter Outcomes: Five suicides at the scene, before police arrived. Two suicides at the scene, after police arrived. One killed by police at the scene. Three apprehended by police at the scene (including 1 restrained by citizens). One apprehended by police, at another location.

Key Findings:

 Killed: 25, including 3 law enforcement officers.

 Wounded: 30, including 7 law enforcement officers and 1 unarmed security

incidents	Gender	Snooter Ages
Total: 12	All male	20s: 2
		30s: 4
Casualties		40s: 4
Total: 55		50s: 2

quard.

Ola a a La ... A ... a .



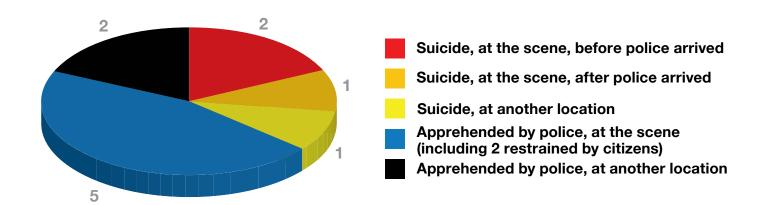


Houses of Worship

The FBI identified 277 active shooter incidents involving 282 shooters in the U.S. that occurred between 2000 and 2018.

Quick Look:

Eleven incidents occurred in houses of worship—that is, public or private facilities used for religiously sponsored activities at the time of an incident. This includes commercial properties used as houses of worship at the time of the incident.



Shooter Outcomes: Two suicides at the scene, before police arrived. One suicide at the scene, after police arrived. One suicide, at another location. Five apprehended by police, at the scene (including 2 restrained by citizens). Two apprehended by police, at another location.

Key Findings:

law enforcement officers.

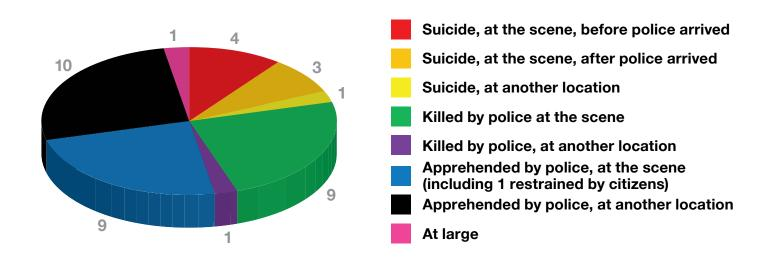
Total: 11 All male 20s: 4 30s: 1 30s: 1 Casualties 40s: 3 Total: 131 50s: 1 • Killed: 71 60s: 1 • Wounded: 60, including 5 70s: 1	Incidents	Gender	Shooter Ages
Casualties 40s: 3 Total: 131 50s: 1 • Killed: 71 60s: 1	Total: 11	All male	20s: 4
Total: 131 • Killed: 71 60s: 1			30s: 1
• Killed: 71 60s: 1	Casualties		40s: 3
003. 1	Total: 131		50s: 1
• Wounded: 60 , including 5	• Killed: 71		60s: 1
	 Wounded: 60, including 5 		70s: 1



Open Spaces

The FBI identified 277 active shooter incidents involving 282 shooters in the U.S. that occurred between 2000 and 2018.

Quick Look: Thirty-seven of the 277 incidents occurred in a variety of open spaces.



Shooter Outcomes: Four suicides at the scene, before police arrived. Three suicides at the scene, after police arrived. One suicide at another location. Nine killed by police at the scene. One killed by police at another location. Nine apprehended by police, at the scene (including 1 restrained by citizens). Ten apprehended by police at another location. One at large.

Key Findings:

officers.

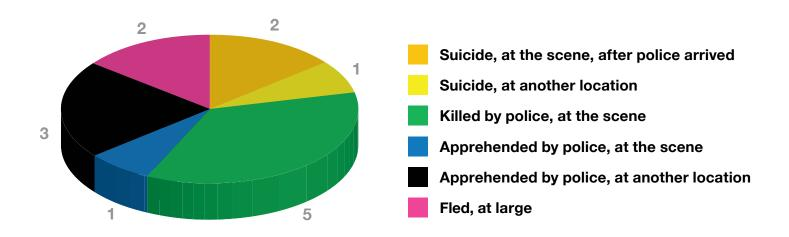
Incidents	Gender	Shooter Ages
Total: 37	Male: 37	Teens: 3
Shooters: 38	Unknown: 1	20s: 15
		30s: 10
Casualties		40s: 5
Total: 758		50s: 1
 Killed: 140 including 11 law enforcement officers. 		60s: 2
		70s: 1
 Wounded: 618, including 27 law enforcement 		Unknown: 1



Residences

The FBI identified 277 active shooter incidents involving 282 shooters in the U.S. that occurred between 2000 and 2018.

Quick Look: Twelve of the 277 incidents occurred in a variety of residences.



Shooter Outcomes: Two suicides at the scene, after police arrived. One suicide, at another location. Five killed by police at the scene. One apprehended by police, at the scene. Three apprehended by police, at another location. Two fled, at large.

Key Findings:

Incidents	Gender	Shooter Ages
Total: 12	Male: 12	Teens: 1
	Unknown: 2	20s: 5
Shooters:		40s: 3
Total: 14		50s: 3
		Unknown: 2

Casualties:

Total: **77**

 Killed: 40, including 1 law enforcement offficer.

· Wounded: 37