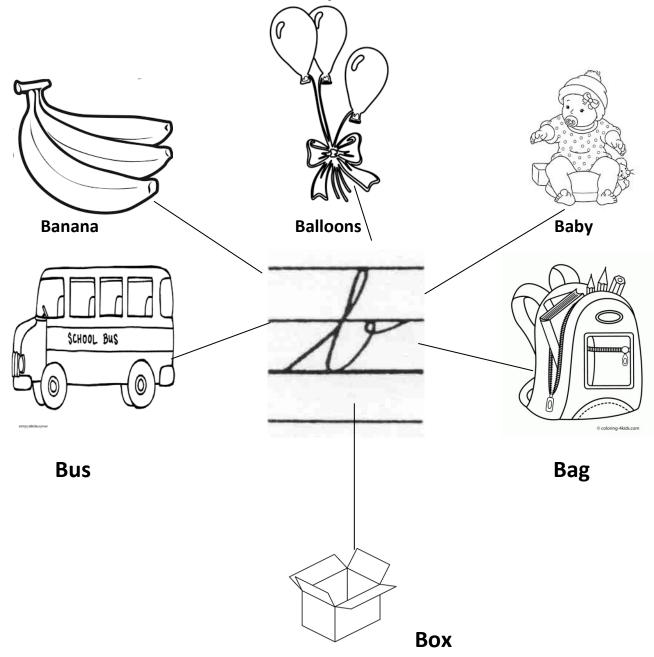

	DELHI PUBLIC	SCHOOL, SRINAGAR
A STATE	SUBJE	CT <mark>:</mark> ENGLISH
	WO	RKSHEET-1
REINAGAR	Name	Class/Sec: UKG/

•Let's see how we can write small cursive letter "b" and the things that starts with this letter. Colour all the pictures.

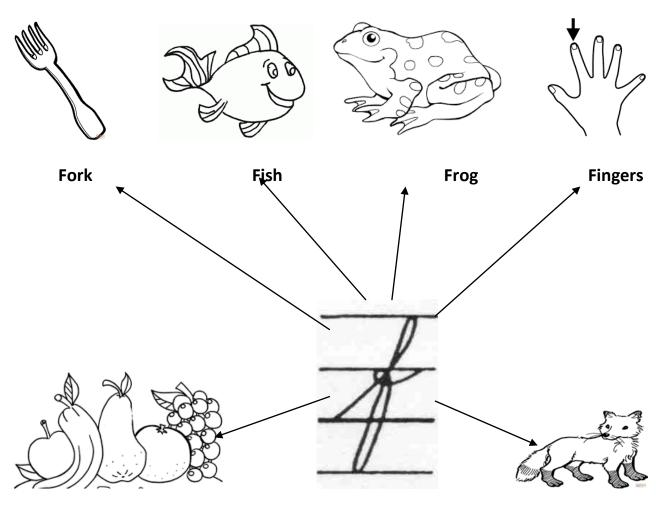


Now, it is your time to write but remember do not lift your pencil while writing.



	SCHOOL, SRINAGAR	
Lummer WMM RELET	SUBJECT <mark>:</mark> ENGLISH	
	WORKSHEET-2	
RINAGAS	Name	Class/Sec: UKG/


•Let's see how we can write small cursive letter "f" and the things that starts with this letter. Colour all the pictures.




Fruits

Fox

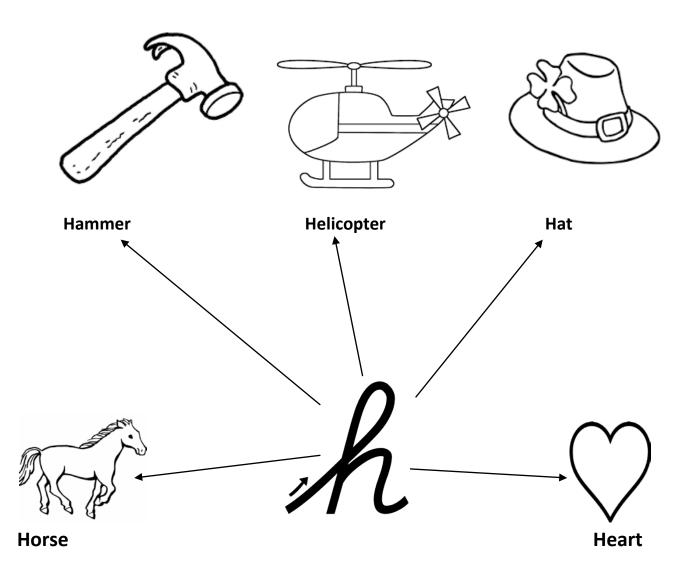
Now, it is your time to write but remember do not lift your pencil while writing.






	DELHI PUBLIC SCHOOL, SRINAGAR				
	SUBJECT <mark>:</mark> ENGLISH				
	WORKSHEET-3				
RINAGAR	Name	Class/Sec: UKG/			

•Let's see how we can write small cursive letter "h" and the things that starts with this letter. Colour all the pictures.




Now, it is your time to write but remember do not lift your pencil while writing.



	DELHI PUBI	LIC SCHOOL, SRINAGAR
~	SU	BJECT <mark>:</mark> ENGLISH
	V	/ORKSHEET-4
RINAGAR	Name	Class/Sec

Q1. Write cursive a-z in sequence.






Q2. Write cursive a-z in sequence.

	DELHI PUBI	IC SCHOOL, SRINAGAR
	SUBJECT <mark>:</mark> ENGLISH	
	WORKSHEET-5	
REAL REAL	Name	Class/Sec


Q1. Write cursive a-z in sequence.



Q2. Write cursive a-z in sequence.

	DELHI PUBI	LIC SCHOOL, SRINAGAR
	SUBJECT <mark>:</mark> ENGLISH	
	WORKSHEET-6	
PRINCE AR	Name	Class/Sec

Q1. Match the pictures on the left side of the page with their opposite pictures given on the right side.








































	DELHI PUE	BLIC SCHOOL, SRINAGAR
\sim	SUBJECT <mark>:</mark> ENGLISH	
	WORKSHEET-7	
STINACIS	Name	Class/Sec


Q1. Color the vowels given in the below picture as per following:-


A. Yellow E. Blue I. Red O. Green U. Pink




0

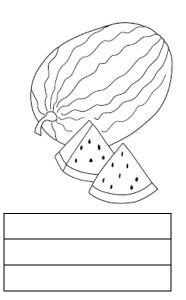
Q2. Identify the pictures and write it's first letter in cursive on given lines.















































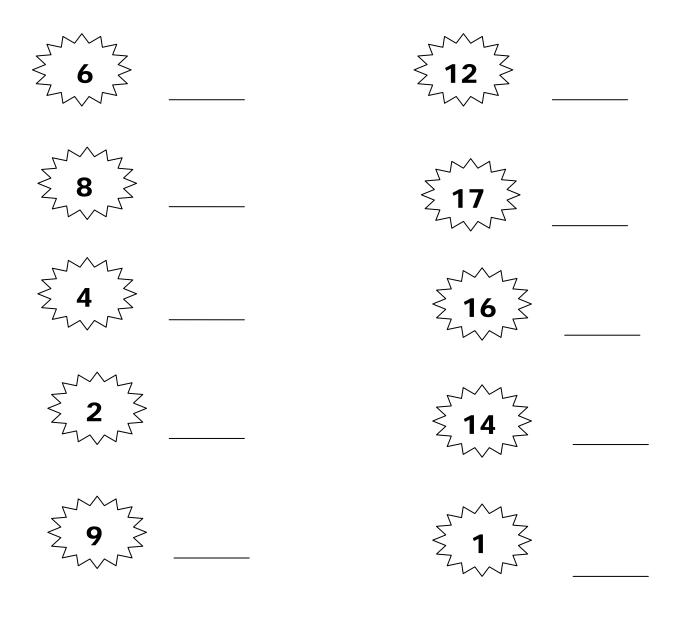






	DELHI PUBLIC SCHOOL, SRINAGAR			
	SUBJECT: Mathematics			
	WORKSHEET-1			
SPRINAGAR	Name	Class/Sec: UKG/		

Q1: Write the number that comes **after** the given number.






































	DELHI PUBLIC S	SCHOOL, SRINAGAR	
ANE FOREZ	SUBJECT: Mathematics		
	WORKSHEET-2		
SPINAGAR	Name	Class/Sec: UKG/	

Q1: Write the number that comes In between the given numbers.



2426	1921
2527	2830
13	2931
2628	2123
2224	1618

	DELHI PUBLIC	SCHOOL, SRINAGAR
Sur Port	SUBJECT: Mathematics	
R	WORKSHEET-3	
SPINAGAR	Name	Class/Sec: UKG/

Q1. Write the numbers from 1- 30 in a sequence.

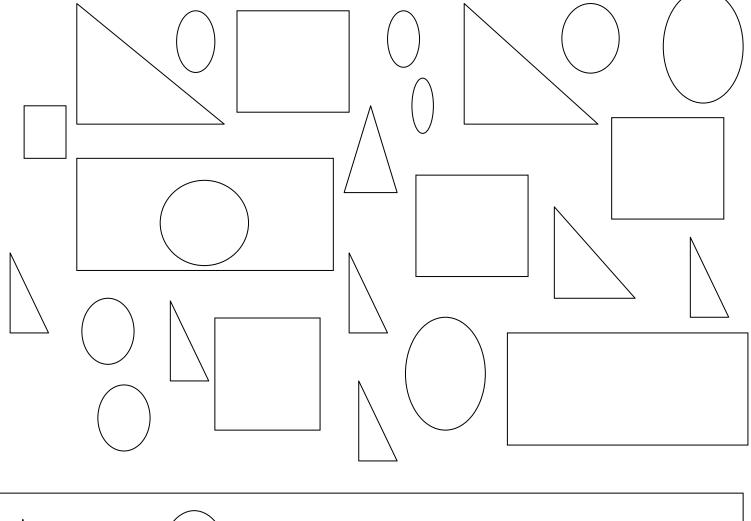
1		
		30

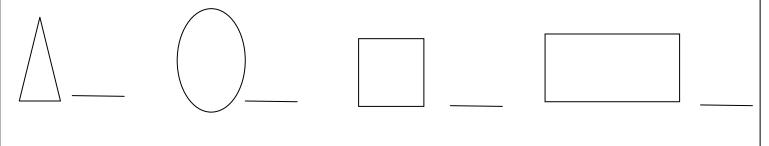
Q2. Fill in the missing numbers.

1				
	7			10
		13		
16			19	
	22			
		28		30

	DELHI PUBLIC SCHOOL, SRINAGAR		
ANE FORE	SUBJECT	: Mathematics	
	WORKSHEET-4		
SRINAGAR	Name	Class/Sec: UKG/	

Q1. Count and write how many shapes Raju has drawn of each kind.

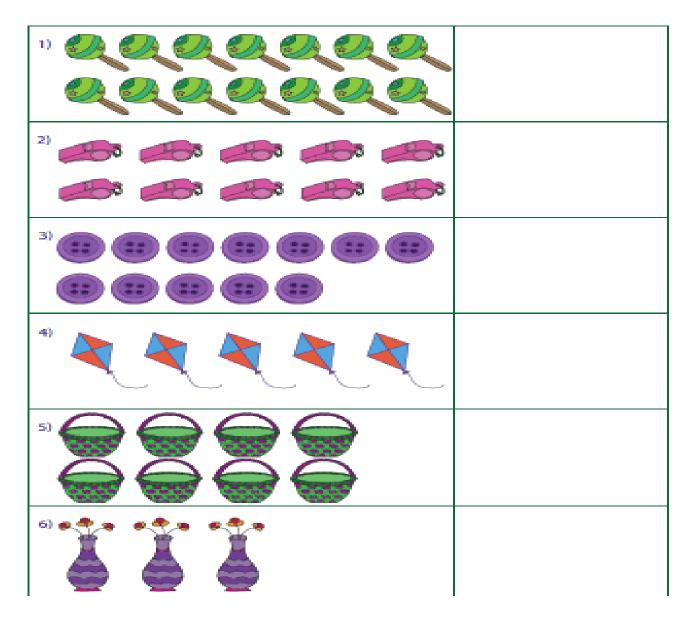





Q2. Draw the shape train in the given box by using all the four basic shapes:-

	DELHI PUBLIC S	SCHOOL, SRINAGAR
Jur org	SUBJECT: Mathematics	
	WORKSHEET-5	
AND	Name	Class/Sec: UKG/

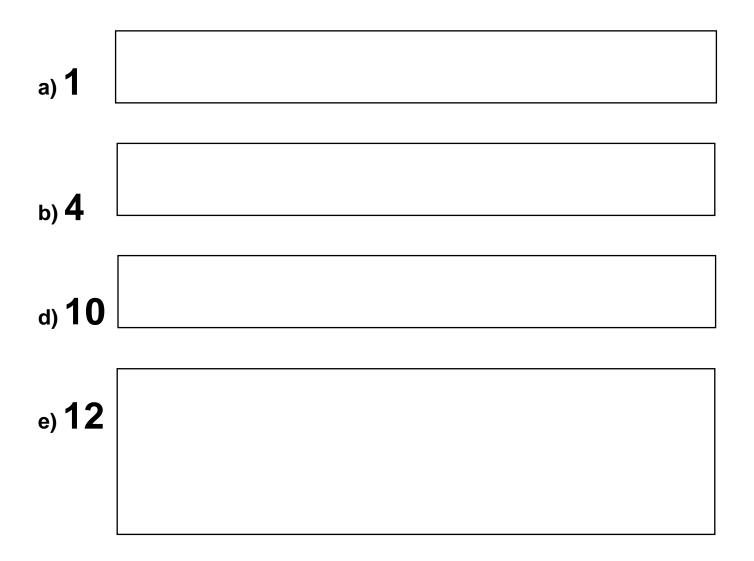
Q1:- Count the objects and write the number in the box.






	DELHI PUBLIC	SCHOOL, SRINAGAR
Jur Chip	SUBJECT: Mathematics	
	WORKSHEET-6	
SRINAGAR	Name	Class/Sec: UKG/


Q1: Recognize the number and draw as many circles according to numbers given:-





	DELHI PUBLIC SCHOOL, SRINAGAR	
	SUBJECT: EVS	
IN I	WORKSHEET-1	
RINAGAR	Name	Class/Sec: UKG/

Q1. Tick the body parts that exist in pairs.



Q2. Match the following:-















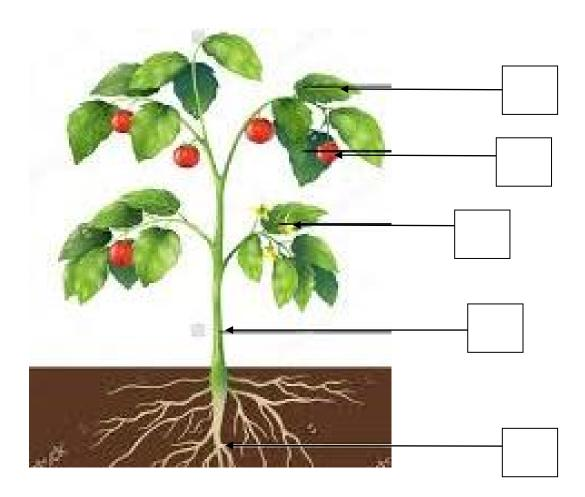






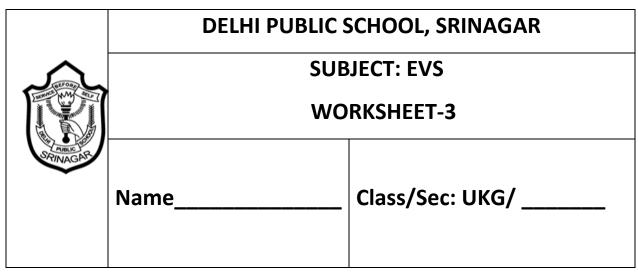
	DELHI PUBLIC S	SCHOOL, SRINAGAR
	SUBJECT: EVS	
	WORKSHEET-2	
SRINAGAR	Name	Class/Sec: UKG/

Q1. Identify the parts of the plant and write its beginning letter in the given box.




Q2. Encircle the things that we get from plants.





Q1. Circle the shrubs and colour the trees.











Q2. Identify the following and colour them:-


National Flower



National Animal




National Bird



	DELHI PUBLIC S	SCHOOL, SRINAGAR
Salt Card	SUBJECT: EVS	
	WORKSHEET-4	
SRINAGAR	Name	Class/Sec: UKG/

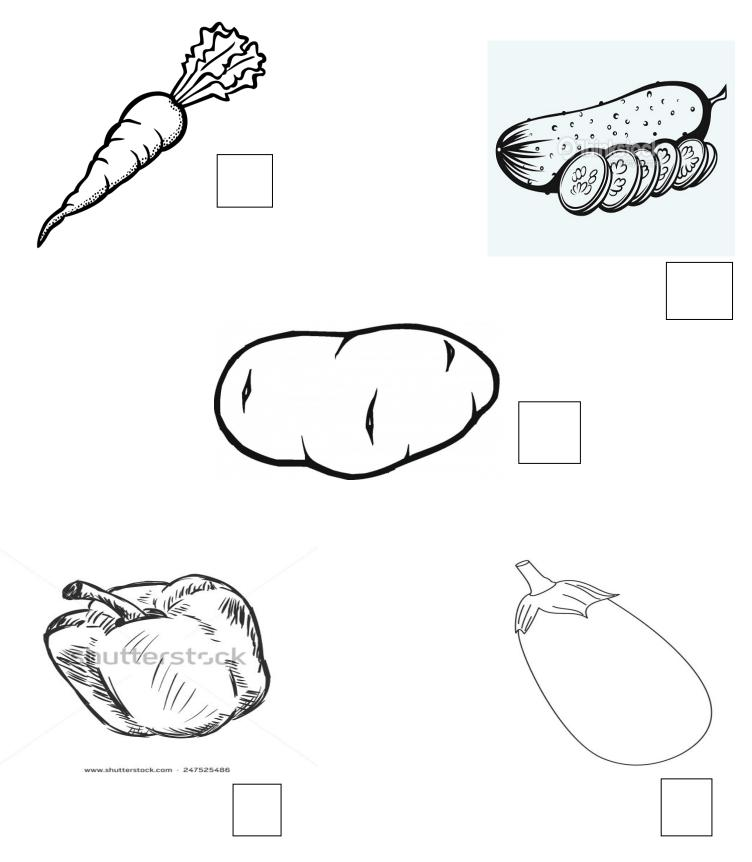
Q1. Colour the food that is healthy to eat and cross(X) the food that is

Unhealthy.




Q2.Tick the food that is eaten raw and cross the food that is eaten cooked

in the given boxes.



Q3. Colour the Vegetarian food and circle the non vegetarian food:-



ک

لط

٣

ز ض

م

Ð

, T

U

J

Ċ

پ

گ ڈ ا ج ک ح و ق ے غ

د بلی پېلک اسکول مهرينگر عملي کا م(۲) مضمون: اُردو سوال نمبرا: یر دوف تہجی (ایے یے) تک لکھنے۔ جماعت: بور کے برقی J